Grantee: State of Indiana - OCRA

Grant: B-08-DI-18-0001

April 1, 2012 thru June 30, 2012 Performance Report



#### Grant Number: B-08-DI-18-0001

Grantee Name: State of Indiana - OCRA

**Grant Amount:** \$372,546,531.00

Estimated PI/RL Funds: \$0.00

**Total Budget:** \$372,546,531.00

## **Disasters:**

Declaration Number No Disasters Found

### **Narratives**

**Disaster Damage:** 

**Recovery Needs:** 

#### **Overall This Report Period To Date** N/A **Total Projected Budget from All Sources** \$304,047,045.48 **Total Budget** \$304,047,045.48 \$1,325,288.02 **Total Obligated** \$16,919,602.89 \$289,294,936.97 **Total Funds Drawdown** \$22,868,007.74 \$240,303,176.16 **Program Funds Drawdown** \$22,868,007.74 \$240,303,176.16 **Program Income Drawdown** \$0.00 \$0.00 **Program Income Received** \$0.00 \$0.00 **Total Funds Expended** \$26,726,562.15 \$228,386,192.34 Match Contributed \$0.00 \$2,317.50

#### **Obligation Date:**

**Contract End Date:** 

Grant Status: Active Award Date:

Review by HUD: Reviewed and Approved

**QPR Contact:** Kathleen Weissenberger



# **Progress Toward Required Numeric Targets**

Requirement	Required	To Date
Overall Benefit Percentage (Projected)		97.35%
Overall Benefit Percentage (Actual)		98.08%
Minimum Non-Federal Match	\$0.00	\$6,002,317.50
Limit on Public Services	\$55,881,979.65	\$0.00
Limit on Admin/Planning	\$37,254,653.10	\$10,786,779.77
Limit on State Admin	\$0.00	\$6,000,701.94

# **Progress Toward Activity Type Targets**

Activity Type	Target	Actual
Affordable Rental Housing (KRW and Ike Grants	\$41,725,211.47	\$22,544,456.17

# **Progress Toward National Objective Targets**

National Objective	Target	Actual
Low/Mod	\$186,273,265.50	\$268,954,396.81

## **Overall Progress Narrative:**

OCRA is 88% committed. IHCDA is 52% committed. The State continues to obligate, award and monitor projects.

## **Project Summary**

Project #, Project Title	This Report Period	Тс	Date
	Program Funds Drawdown	Project Fund Budgete	•
(DR2) DR1OR-009-004, Town of Dublin	\$0.00	\$250,000.00	\$250,000.00
(DR2) DR1OR-009-005, Board of Commissioners of the County of	\$0.00	\$125,000.00	\$55,821.95
(DR2) DR1OR-009-006, City of New Castle	\$0.00	\$250,000.00	\$250,000.00
(DR2) DR1OR-009-009, City of Jasonville	\$0.00	\$186,828.00	\$185,328.00
(DR2) DR1OR-009-010, City of Bedford	\$0.00	\$187,500.00	\$186,880.44
(DR2) DR1OR-009-011, Town of Winamac	\$0.00	\$153,500.00	\$127,887.50
(DR2) DR1OR-009-012, Town of Wheatland	\$0.00	\$193,000.00	\$133,890.92
(DR2) DR1OR-009-014, City of Seymour	\$0.00	\$187,500.00	\$187,296.42
(DR2) DR1OR-009-015, Town of Remington	\$0.00	\$201,000.00	\$172,480.69
(DR2) DR1OR-009-016, City of North Vernon	\$0.00	\$250,000.00	\$249,985.02
(DR2) DR1OR-009-017, Town of Hagerstown	\$0.00	\$367,500.00	\$186,986.00
(DR2) DR1OR-009-019, County of Brown	\$0.00	\$503,750.00	\$470,803.23
A192-11-DR2-MOU-001, Local Resolution National Hydrography	\$78,704.50	\$1,359,000.00	\$78,704.50



A192-11-DR2-MOU-002, LiDAR Elevation Mapping	\$600,690.37	\$3,570,000.00	\$600,690.37
A192-11-DR2-MOU-003, RiskMAP Floodplain Mapping	\$476,096.50	\$4,760,965.00	\$476,096.50
A192-11-DR2-MOU-004, Floodplain Information Portal	\$0.00	\$310,035.00	\$0.00
A192-11-DR2-PSC-007 and 002, Lost River Watershed Study	\$24,055.75	\$365,000.00	\$243,111.50
A192-DR2-PSC-002 and 003, Fluvial Erosian Hazard Mapping	\$167,190.73	\$1,661,685.00	\$618,888.36
A192-DR2-PSC-002 and 005, Flood Inundation Mapping	\$156,416.29	\$1,450,000.00	\$454,225.27
DR2-09-001, Union City ED	\$0.00	\$400,000.00	\$400,000.00
DR2-09-002, Cayuga ED	\$0.00	\$109,000.00	\$109,000.00
DR2-09-003, Chandler	\$0.00	\$1,643,850.00	\$1,643,850.00
DR2-09-004, LaFontaine, City of	\$0.00	\$579,540.00	\$579,540.00
DR2-09-005, Moores Hill, Town of	\$0.00	\$570,000.00	\$570,000.00
DR2-09-006, Elnora, Town of	\$0.00	\$600,000.00	\$600,000.00
DR2-09-007, Evansville, City of	\$0.00	\$3,000,000.00	\$3,000,000.00
DR2-09-008, Brookston, Town of	\$0.00	\$627,763.73	\$627,763.73
DR2-09-009, Claypool, Town of	\$0.00	\$1,000,000.00	\$1,000,000.00
DR2-09-010, Cromwell, Town of	\$0.00	\$940,843.00	\$940,843.00
DR2-09-011, Farmersburg, Town of	\$0.00	\$1,000,000.00	\$1,000,000.00
DR2-09-012, Gosport, Town of	\$0.00	\$999,879.68	\$999,879.68
DR2-09-013, Kewanna, Town of	\$0.00	\$1,000,000.00	\$1,000,000.00
DR2-09-014, Lanesville, Town of	\$0.00	\$994,974.70	\$994,974.70
DR2-09-015, Leesburg, Town of	\$0.00	\$985,886.00	\$985,886.00
DR2-09-016, Lyons, Town of	\$0.00	\$873,600.00	\$873,600.00
DR2-09-017, Napoleon, Town of	\$0.00	\$946,368.62	\$946,368.62
DR2-09-018, Nashville, Town of	\$0.00	\$812,245.62	\$812,245.62
DR2-09-019, New Richmond, Town of	\$0.00	\$569,380.98	\$569,380.98
DR2-09-020, Odon, Town of	\$0.00	\$1,000,000.00	\$1,000,000.00
DR2-09-021, Ridgeville, Town of	\$0.00	\$838,514.78	\$838,514.78
DR2-09-022, Rockport, City of	\$0.00	\$722,662.15	\$722,662.15
DR2-09-023, Sandborn, Town of	\$0.00	\$977,978.74	\$977,978.74
DR2-09-024, South Whitley, Town of	\$0.00	\$784,339.00	\$784,339.00
DR2-09-025, Staunton, Town of	\$0.00	\$908,827.31	\$908,827.31
DR2-09-026, Stilesville, Town of	\$0.00	\$925,950.00	\$692,979.86
DR2-09-027, Tell City, City of	\$0.00	\$413,796.00	\$413,796.00
DR2-09-028, Wabash, City of	\$0.00	\$1,000,000.00	\$1,000,000.00
DR2-09-029, Worthington, Town of	\$0.00	\$841,073.63	\$841,073.63
DR2-09-030, Alexandria, City of	\$0.00	\$860,000.00	\$860,000.00
DR2-09-031, Princeton, Town of	\$0.00	\$2,430,400.00	\$2,430,400.00
DR2-09-032, Swayzee, Town of	\$0.00	\$455,769.44	\$455,769.44
DR2-09-033, Prince's Lake, Town of	\$0.00	\$1,256,700.00	\$1,256,700.00
DR2-09-034, Paoli, Town of	\$0.00	\$792,872.00	\$792,872.00



DR2-09-035, Gas City, City of	\$0.00	\$1,614,202.00	\$1,614,202.00
DR2-09-036, Spencer, Town of	\$0.00	\$726,781.00	\$500,832.01
DR2-09-037, Rushville, City of	\$0.00	\$400,000.00	\$400,000.00
DR2-09-038, Dana, Town of	\$0.00	\$962,850.00	\$962,850.00
DR2-09-039, Elberfeld, Town of	\$0.00	\$878,737.00	\$878,300.17
DR2-09-040, Brown County	\$0.00	\$500,000.00	\$500,000.00
DR2-09-041, Montezuma, Town of	\$0.00	\$150,000.00	\$150,000.00
DR2-09-042, Brook, Town of	\$0.00	\$500,000.00	\$500,000.00
DR2-09-043, Laurel, Town of	\$0.00	\$144,520.00	\$144,520.00
DR2-09-044, Shoals, Town of	\$0.00	\$499,293.50	\$499,293.50
DR2-09-045, Remington, Town of	\$0.00	\$500,000.00	\$500,000.00
DR2-09-046, Jasonville, City of	\$0.00	\$500,000.00	\$500,000.00
DR2-09-047, Town of Chrisney	\$0.00	\$49,230.00	\$49,230.00
DR2-09-048, Nashville, Town of	\$0.00	\$472,677.76	\$472,677.76
DR2-09-049, Shoals, Town of	\$0.00	\$500,000.00	\$491,609.94
DR2-09-050, Town of Brookston	\$0.00	\$50,000.00	\$50,000.00
DR2-09-051, City of Petersburg	\$0.00	\$50,000.00	\$50,000.00
DR2-09-052, Town of Rockville	\$0.00	\$50,000.00	\$48,750.00
DR2-09-053, Town of Oxford	\$0.00	\$42,025.00	\$42,025.00
DR2-09-054, Washington, City of	\$0.00	\$495,344.45	\$495,344.45
DR2-09-055, City of Bicknell	\$0.00	\$50,000.00	\$50,000.00
DR2-09-056, Logansport, City of	\$0.00	\$499,855.00	\$499,855.00
DR2-09-057, Town of Oaktown	\$0.00	\$50,000.00	\$50,000.00
DR2-09-058, Town of Clayton	\$0.00	\$50,000.00	\$50,000.00
DR2-09-059, Town of Waynetown	\$0.00	\$50,000.00	\$50,000.00
DR2-09-060, City of Rockport	\$0.00	\$49,230.00	\$49,230.00
DR2-09-061, Grant County	\$0.00	\$999,000.00	\$999,000.00
DR2-09-062, Tell City, City of	\$0.00	\$4,447,000.00	\$4,447,000.00
DR2-09-063, Greene County Commissioners	\$0.00	\$0.00	\$0.00
DR2-09-064, Huntingburg, City of	\$0.00	\$119,725.00	\$119,725.00
DR2-09-065, Portland, City of	\$0.00	\$900,000.00	\$870,000.00
DR2-09-066, Dunkirk, City of	\$0.00	\$642,500.00	\$442,422.00
DR2-09-067, Rushville, City of	\$0.00	\$0.00	\$0.00
DR2-09-068, Nashville, Town of	\$0.00	\$1,999,571.00	\$1,999,571.00
DR2-09-069, Orange County	\$0.00	\$3,492,061.00	\$3,492,061.00
DR2-09-070, Montezuma, Town of	\$0.00	\$1,000,000.00	\$1,000,000.00
DR2-09-071, Chandler, Town of	\$0.00	\$3,834,328.00	\$3,834,328.00
DR2-09-072, Winamac, Town of	\$0.00	\$3,330,000.00	\$3,330,000.00
DR2-09-073, New Albany, City of	\$0.00	\$3,000,000.00	\$3,000,000.00
DR2-09-074, Scottsburg, City of	\$0.00	\$480,000.00	\$480,000.00



DR2-09-075, Floyd County	\$0.00	\$170,000.00	\$170,000.00
DR2-09-076, Columbia City	\$0.00	\$4,779,500.00	\$4,779,500.00
DR2-09-077, Ligonier, City of	\$0.00	\$273,042.00	\$273,042.00
DR2-09-078, Whitley County	\$0.00	\$0.00	\$0.00
DR2-09-079, Grant County	\$0.00	\$150,000.00	\$150,000.00
DR2-09-080, Scott County	\$0.00	\$2,147,412.00	\$2,147,412.00
DR2-09-081, Vermillion County	\$0.00	\$599,280.00	\$529,643.09
DR2-09-082, Kendallville, City of	\$0.00	\$455,000.00	\$455,000.00
DR2-09-083, Brown County	\$54,116.00	\$1,028,000.00	\$1,028,000.00
DR2-09-084, Indianapolis, City of	\$0.00	\$3,000,000.00	\$2,620,000.00
DR2-09-085, Washington, City of	\$111,751.59	\$9,000,000.00	\$8,992,521.42
DR2-09-086, Spencer County	\$24,686.27	\$9,147,000.00	\$8,880,474.97
DR2-09-087, Gibson County	\$0.00	\$500,000.00	\$451,180.07
DR2-09-088, Town of St. Leon	\$0.00	\$715,250.00	\$715,250.00
DR2-09-089, Brazil, City of	\$2,536.10	\$2,222,872.00	\$2,222,872.00
DR2-09-090, Mooresville, Town of	\$960,525.90	\$6,000,000.00	\$5,009,044.96
DR2-09-091, Oolitic, Town of	\$22,106.06	\$901,902.00	\$901,902.00
DR2-09-092, Oakland City	\$815,982.87	\$2,681,000.00	\$2,390,999.10
DR2-09-093, Starke County	\$0.00	\$0.00	\$0.00
DR2-09-094, Brown County	\$0.00	\$440,000.00	\$440,000.00
DR2-09-095, Town of Chalmers	\$0.00	\$995,000.00	\$995,000.00
DR2-09-096, Town of Dale	\$0.00	\$916,000.00	\$901,390.00
DR2-09-097, Town of Decker	\$43,807.00	\$1,000,000.00	\$999,972.08
DR2-09-098, Town of Fulton	\$0.00	\$855,000.00	\$855,000.00
DR2-09-099, Town of Grandview	\$0.00	\$863,450.00	\$768,787.87
DR2-09-100, Town of Hamlet	\$0.00	\$870,000.00	\$870,000.00
DR2-09-101, Town of Hope	\$0.00	\$656,833.07	\$656,833.07
DR2-09-102, Town of Largo	\$0.00	\$287,746.91	\$287,746.91
DR2-09-103, Town of LaPaz	\$205,720.93	\$972,771.00	\$305,876.93
DR2-09-104, Town of Laurel	\$0.00	\$806,859.36	\$806,859.36
DR2-09-105, Town of Marengo	\$193,590.83	\$977,094.00	\$944,071.16
DR2-09-106, Town of Medaryville	\$416,462.49	\$922,680.00	\$742,639.23
DR2-09-107, Town of Mentone	\$0.00	\$1,000,000.00	\$1,000,000.00
DR2-09-108, Town of Monon	\$77,460.64	\$897,000.00	\$690,181.32
DR2-09-109, Town of North Liberty	\$0.00	\$975,450.00	\$798,306.97
DR2-09-110, City of North Vernon	\$115,975.01	\$1,000,000.00	\$704,280.01
DR2-09-111, Town of Osgood	\$0.00	\$577,056.32	\$577,056.32
DR2-09-112, Town of Reynolds	\$0.00	\$255,149.30	\$255,149.30
DR2-09-113, City of Salem	\$0.00	\$990,606.00	\$946,622.78
DR2-09-114, City of Scottsburg	\$10,800.00	\$807,580.00	\$452,144.89



DR2-09-115, Town of Silver Lake	\$61,709.18	\$995,000.00	\$994,825.79
DR2-09-116, Town of Spencer	\$0.00	\$974,037.21	\$974,037.21
DR2-09-117, City of Union City	\$0.00	\$906,120.00	\$780,600.06
DR2-09-118, Town of Veedersburg	\$56,730.74	\$965,125.00	\$845,014.75
DR2-09-119, Town of Vevay	\$0.00	\$1,000,000.00	\$1,000,000.00
DR2-09-120, Town of Waveland	\$0.00	\$999,933.00	\$923,523.00
DR2-09-121, Town of Wolcott	\$24,281.47	\$949,295.00	\$862,457.47
DR2-09-122, Mitchell, City of	\$0.00	\$150,000.00	\$44,126.04
DR2-09-123, Fulton County	\$0.00	\$1,452,048.00	\$1,004,563.63
DR2-09-124, Wabash County	\$0.00	\$500,000.00	\$500,000.00
DR2-09-125, La Porte County	\$0.00	\$95,978.06	\$95,978.00
DR2-09-126, Chrisney, Town of	\$377,130.69	\$872,600.00	\$802,842.68
DR2-09-127, New Carlisle	\$0.00	\$93,750.00	\$93,750.00
DR2-09-128, Columbia City	\$0.00	\$125,000.00	\$125,000.00
DR2-09-129, Greene County	\$0.00	\$49,984.69	\$49,984.69
DR2-09-130, Greene County	\$0.00	\$80,000.00	\$80,000.00
DR2-09-131, Evansville	\$149,194.32	\$1,655,000.00	\$510,465.92
DR2-09-132, North Vernon	\$408,995.87	\$2,344,253.00	\$437,245.87
DR2-09-133, Shelburn, Tow of	\$454,696.07	\$3,649,000.00	\$2,801,130.11
DR2-09-134, Mt. Vernon	\$1,769,800.00	\$6,572,000.00	\$5,729,085.00
DR2-09-135, Boonville, City of	\$144,510.25	\$4,281,687.00	\$4,281,687.00
DR2-09-136, Hobart	\$134,204.00	\$1,827,440.00	\$1,819,167.85
DR2-09-170, Shoals	\$117,692.09	\$991,000.00	\$638,450.28
DR2-09-176, Speedway, Town of	\$0.00	\$0.00	\$0.00
DR2-09-177, Warrick County	\$410,625.30	\$785,020.00	\$665,443.88
DR2-09-179, Warrick County	\$0.00	\$1,601,905.00	\$0.00
DR2-09-184, Bourbon, Town of	\$803,690.67	\$1,000,000.00	\$958,109.42
DR2-09-185, Chrisney, Town of	\$172,426.24	\$983,500.00	\$865,484.09
DR2-09-186, Dubois County	\$0.00	\$1,000,000.00	\$862,899.50
DR2-09-187, Fulton County	\$468,878.66	\$888,600.00	\$803,620.07
DR2-09-188, Kentland, Town of	\$115,958.90	\$974,430.00	\$115,958.90
DR2-09-189, Knox, City of	\$340,109.93	\$837,095.00	\$819,109.77
DR2-09-190, Ladoga	\$0.00	\$677,500.00	\$206,881.89
DR2-09-191, Medora, Town of	\$6,417.50	\$725,000.00	\$696,080.62
DR2-09-192, Morocco, Town of	\$0.00	\$661,000.00	\$661,000.00
DR2-09-193, North Judson, Town of	\$0.00	\$736,553.00	\$711,217.98
DR2-09-194, Oakland City	\$355,483.35	\$975,011.00	\$667,652.48
DR2-09-195, Oaktown	\$173,317.28	\$1,000,000.00	\$674,330.45
DR2-09-196, Sellersburg	\$293,000.00	\$417,823.00	\$293,000.00
DR2-09-197, Whitley County	\$0.00	\$250,000.00	\$250,000.00



DR2-09-198, Crothersville	\$165,741.63	\$1,428,908.00	\$356,478.81
DR2-09-199, Fort Wayne	\$136,292.95	\$2,000,070.00	\$582,125.40
DR2-09-200, Columbus City of	\$0.00	\$600,000.00	\$71,349.50
DR2-09-201, Pike County	\$204,642.61	\$294,800.00	\$204,642.61
DR2-09-202, Tell City	\$0.00	\$250,000.00	\$0.00
DR2-09-203, Cannelton	\$31,260.72	\$224,700.00	\$36,748.22
DR2-09-204c, Johnson County	\$0.00	\$0.00	\$0.00
DR2-09-205, Posey County	\$89,899.89	\$1,509,886.00	\$670,306.39
DR2-09-207, Portland, City of	\$0.00	\$100,000.00	\$96,500.00
DR2-09-208, Lake County	\$0.00	\$1,830,000.00	\$0.00
DR2-09-209, West Terre Haute	\$88,018.47	\$462,890.00	\$310,463.11
DR2-09-210, Speedway	\$1,939,429.25	\$5,700,000.00	\$4,226,449.45
DR2-09-211, Whitley County	\$0.00	\$195,000.00	\$0.00
DR2-09-212, Martin County	\$271,817.13	\$566,900.00	\$271,817.13
DR2-09-214, Jennings County	\$0.00	\$0.00	\$0.00
DR2-09-216, Delphi, City of	\$0.00	\$1,332,907.00	\$0.00
DR2-09-217, Jasper County	\$0.00	\$180,765.00	\$0.00
DR2-09-218, Evansville	\$0.00	\$208,000.00	\$208,000.00
DR2-09-219, Crawfordsville	\$49,000.00	\$172,300.00	\$49,000.00
DR2-09-220, Starke County	\$0.00	\$190,140.00	\$0.00
DR2-09-221, Indianapolis	\$0.00	\$5,124,000.00	\$0.00
DR2-09-222, Newton County	\$0.00	\$279,495.00	\$0.00
DR2-09-223, Knox County	\$0.00	\$1,500,000.00	\$0.00
DR2-09-Admin, State Admin	\$393,166.91	\$8,709,567.50	\$1,476,717.94
DR2-DL-09-182, Dale, Town of	\$250,554.79	\$1,724,000.00	\$250,554.79
DR2-DL-09-183, Jasper, City of	\$254,138.72	\$940,360.00	\$821,451.52
DR2-SP-09-137, Alexandria	\$133,610.00	\$1,000,000.00	\$785,980.00
DR2-SP-09-138, Bainbridge	\$232,901.35	\$917,500.00	\$896,371.25
DR2-SP-09-139, Berne, City of	\$295,459.86	\$960,000.00	\$953,081.16
DR2-SP-09-140, Bicknell, City of	\$29,350.62	\$1,000,000.00	\$998,396.11
DR2-SP-09-141, Bourbon	\$63,967.00	\$800,000.00	\$800,000.00
DR2-SP-09-142, Brookston	\$0.00	\$775,000.00	\$756,280.33
DR2-SP-09-143, Camden	\$288,386.86	\$737,875.00	\$737,790.00
DR2-SP-09-144, Center Point	\$88,356.02	\$956,530.00	\$469,644.89
DR2-SP-09-145, Chalmers	\$66,799.36	\$930,900.00	\$930,000.00
DR2-SP-09-146, Clark County Commissioners	\$239,688.10	\$885,000.00	\$815,563.62
DR2-SP-09-147, Crane, Town of	\$0.00	\$619,798.68	\$619,798.68
DR2-SP-09-148, Crawford County	\$88,563.70	\$919,500.00	\$691,568.84
DR2-SP-09-149, Culver, Town of	\$62,826.16	\$994,000.00	\$994,000.00
DR2-SP-09-150, English, Town of	\$52,613.98	\$770,500.00	\$768,959.77



DR2-SP-09-151, Fowler	\$67,018.26	\$925,770.00	\$925,770.00
DR2-SP-09-152, Gosport, Town of	\$30,271.12	\$994,980.00	\$932,075.80
DR2-SP-09-153, Hope	\$74,610.49	\$706,900.00	\$706,900.00
DR2-SP-09-154, Hymera	\$14,288.05	\$1,000,000.00	\$673,071.80
DR2-SP-09-155, Jeffersonville, City of	\$31,824.12	\$941,650.00	\$941,650.00
DR2-SP-09-156, Kentland	\$50,985.77	\$704,000.00	\$630,125.77
DR2-SP-09-157, Kingman	\$48,320.00	\$1,000,000.00	\$1,000,000.00
DR2-SP-09-158, Lagro	\$204,917.50	\$770,500.00	\$770,500.00
DR2-SP-09-159, Lakeville, Town of	\$176,703.32	\$494,859.00	\$364,754.25
DR2-SP-09-160, Laurel	\$31,787.79	\$992,200.00	\$991,288.10
DR2-SP-09-161, Lynnville, Town of	\$87,659.00	\$1,000,000.00	\$712,585.69
DR2-SP-09-162, Mitchell, Town of	\$106,254.37	\$1,000,000.00	\$997,280.17
DR2-SP-09-163, Monticello	\$462,329.49	\$1,000,000.00	\$558,000.19
DR2-SP-09-164, New Richmond	\$134,770.41	\$955,610.00	\$955,610.00
DR2-SP-09-165, North Vernon	\$143,133.09	\$939,704.00	\$931,226.59
DR2-SP-09-166, Oldenburg, Town of	\$18,123.41	\$1,000,000.00	\$997,538.00
DR2-SP-09-167, Remington	\$124,315.03	\$1,000,000.00	\$953,100.50
DR2-SP-09-168, Ridgeville, Town of	\$170,662.85	\$966,775.00	\$954,142.80
DR2-SP-09-169, Salem	\$511,668.90	\$1,000,000.00	\$985,867.48
DR2-SP-09-171, Sunman, Town of	\$3,259.99	\$1,000,000.00	\$732,959.90
DR2-SP-09-172, Union City	\$22,175.49	\$836,000.00	\$836,000.00
DR2-SP-09-173, Waynetown	\$58,428.14	\$952,000.00	\$952,000.00
DR2-SP-09-174, Winslow	\$302,477.02	\$981,118.00	\$785,922.20
DR2-SP-09-175, Wingate	\$23,412.50	\$1,000,000.00	\$894,757.26
DR2-WD-09-215, Orange County	\$0.00	\$605,500.00	\$0.00
DR2-WW-09-178, Westport, Town of	\$1,164,414.00	\$3,801,325.00	\$1,164,414.00
DR2-WW-09-180, Reynolds, Town of	\$0.00	\$0.00	\$0.00
DR2-WW-09-181, Pulaski County	\$61,490.87	\$587,253.00	\$426,287.69
DR2ER-009-001, Owner Occupied Emergency Repair	\$0.00	\$20,000.00	\$0.00
DR2ER-011-001, Alexandra- Emergency Repair	\$25,418.06	\$100,000.00	\$42,458.09
DR2ER-011-002, Owner Occupied Emergency Repair	\$0.00	\$100,000.00	\$93,639.00
DR2ER-011-005, Emergency Repair- Whitley County	\$0.00	\$0.00	\$0.00
DR2ES-011-001, Emergency Conservation Solutions Inc	\$0.00	\$467,637.09	\$467,637.09
DR2ES-011-002, Thompson Thrift Inc	\$0.00	\$6,266,429.40	\$6,266,429.40
DR2H-011-001, Guerin Inc	\$0.00	\$560,000.00	\$0.00
DR2H-011-002, Lincoln West Apts	\$0.00	\$1,012,000.00	\$0.00
DR2H-011-004, Southeast Neighborhood Development	\$0.00	\$533,821.00	\$39,248.00
DR2H-09-100, Heritage Place at Parkview, LP	\$0.00	\$0.00	\$0.00
DR2H-09-101, Spicewood Garden Apartments LP	\$0.00	\$150,000.00	\$150,000.00
DR2H-09-102, Amber Woods	\$0.00	\$500,000.00	\$495,000.00



DR2H-09-103, Covered Bridge Apartments	\$0.00	\$478,000.00	\$473,000.00
DR2H-09-105, Millstone Pointe	\$0.00	\$400,000.00	\$400,000.00
DR2H-09-106, Noblesville Senior	\$0.00	\$400,000.00	\$400,000.00
DR2H-09-107, St Clair Senior Apartments LP	\$0.00	\$300,000.00	\$295,000.00
DR2H-09-110, CAPE Place	\$0.00	\$400,000.00	\$395,000.00
DR2H-09-111, Wexford Homes of Michigan City LP	\$0.00	\$347,500.00	\$347,500.00
DR2H-09-112, Mapleton Properties LP	\$0.00	\$400,000.00	\$400,000.00
DR2H-09-113, Hopeside Senior Community II	\$0.00	\$440,000.00	\$338,219.00
DR2H-09-114, Centerstone Supportive Housing LLC	\$0.00	\$400,000.00	\$0.00
DR2H-09-115, St. George Apartments	\$0.00	\$764,500.00	\$741,037.59
DR2H-09-116, MV -Ashbury III	\$0.00	\$400,000.00	\$300,000.00
DR2H-09-117, Villas of Guerin Woods	\$0.00	\$975,000.00	\$942,589.10
DR2H-09-118, Gladstone Apartments	\$0.00	\$413,000.00	\$413,000.00
DR2H-09-119, Highland Manor LP	\$0.00	\$443,145.00	\$443,145.00
DR2H-09-121, Preston Pointe	\$0.00	\$500,000.00	\$495,000.00
DR2H-09-122, Broadstone Pointe, LP	\$495,000.00	\$500,000.00	\$495,000.00
DR2H-09-124, CANDO Apartments	\$5,000.00	\$899,670.00	\$899,670.00
DR2H-09-125, Wabash Senior Citizens Housing Inc	\$0.00	\$675,500.00	\$675,500.00
DR2H-09-126, Northtown Village Townhomes II LP	\$0.00	\$601,175.00	\$601,175.00
DR2H-09-127, Blue River Services, Inc.	\$0.00	\$272,000.00	\$272,000.00
DR2H-09-128, Barton Apartments	\$0.00	\$200,000.00	\$195,000.00
DR2H-09-129, Village at Whitewater LP	\$0.00	\$4,436,899.00	\$4,431,899.00
DR2H-09-130, Housing Opportunities Inc	\$41,373.33	\$222,922.00	\$125,279.99
DR2H-09-131, Fountain View Sr Apts	\$89,613.71	\$1,200,000.00	\$1,140,094.40
DR2H-09-132, SO 38th Street LLC	\$503,440.88	\$5,630,000.00	\$2,925,991.17
DR2H-09-133, East Village at Avondale	\$0.00	\$3,376,553.00	\$3,371,553.00
DR2H-09-134, Grace Lutheran Community	\$193,689.07	\$655,611.00	\$466,385.30
DR2HB-011-001, City of Jeffersonville	\$0.00	\$1,005,900.00	\$75,184.22
DR2HB-011-002, Town of Remington	\$2,350.00	\$424,727.00	\$2,350.00
DR2HB-011-003, Town of DeMotte	\$1,620.00	\$275,930.00	\$1,620.00
DR2OR-009-020, Affordable Housing Corporation	\$0.00	\$94,752.00	\$47,097.32
DR2OR-009-021, AREA IV Agency	\$0.00	\$127,106.00	\$127,106.00
DR2OR-009-022, Community Action of Northeast IN	\$0.00	\$244,579.00	\$0.00
DR2OR-009-023, Community Action of Western IN	\$0.00	\$137,508.00	\$137,508.00
DR2OR-009-024, Community Action of Evansville & Vanderburgh	\$32,099.30	\$115,356.00	\$82,850.23
DR2OR-009-025, community & Family Services	\$10,004.46	\$124,486.00	\$86,236.09
DR2OR-009-026, Community Action of Southern IN	\$0.00	\$98,629.00	\$0.00
DR2OR-009-027, Housing Opportunities of Warsaw	\$0.00	\$102,376.00	\$84,917.71
DR2OR-009-028, Human Services Inc	\$6,103.02	\$113,012.00	\$113,012.00
DR2OR-009-029, Hoosier Uplands Economic Development Corp	\$25,041.10	\$102,816.00	\$97,316.40



DR2OR-009-030, Indiana Builders Association	\$11,275.00	\$942,026.00	\$894,979.29
DR2OR-009-031, Interlocal Community Action Program	\$5,134.99	\$137,968.00	\$137,968.00
DR2OR-009-032, JobSource	\$0.00	\$103,944.00	\$0.00
DR2OR-009-033, Mapleton Fall Creek Community Dev Corp	\$9,812.66	\$151,662.00	\$151,075.85
DR2OR-009-034, Miami County YMCA	\$72,565.93	\$113,101.00	\$72,565.93
DR2OR-009-035, Northwest IN Community Action	\$0.00	\$212,514.00	\$0.00
DR2OR-009-036, Lincoln Hills Development Corp	\$0.00	\$97,193.00	\$97,193.00
DR2OR-009-037, North Central Community Action	\$30,264.09	\$30,264.09	\$30,264.09
DR2OR-009-038, Ohio Valley Opportunities Inc	\$0.00	\$93,650.28	\$93,650.28
DR2OR-009-039, Pace Community Action	\$0.00	\$110,674.00	\$109,089.52
DR2OR-009-040, People Working Cooperatively of the Midwest	\$0.00	\$138,956.00	\$20,480.43
DR2OR-009-041, REAL Services	\$0.00	\$246,201.00	\$191,538.42
DR2OR-009-043, Southeast Neighborhood Development	\$0.00	\$151,662.00	\$126,503.14
DR2OR-009-044, Southeastern IN Economic Opportunity	\$5,000.00	\$99,741.00	\$17,262.27
DR2OR-009-045, Dubois-Pike-Warrick Economic Opportunity	\$0.00	\$125,146.00	\$0.00
DR2OR-009-046, Westside Community Development Corp	\$11,664.20	\$151,662.00	\$96,260.96
DR2OR-009-047, Wisconsin Energy Conservation Corp	\$0.00	\$151,662.00	\$0.00
DR2OR-009-048, Western IN Community Action	\$21,712.41	\$120,526.00	\$106,222.22
DR2OR-009-050, Rehabilitation for Community Action of Greater	\$0.00	\$200,000.00	\$117,620.44
DR2OR-011-002, City of Elkhart	\$18,859.31	\$393,125.00	\$18,859.31
DR2OR-011-004, CAPWI homeowner repair	\$88,422.32	\$263,155.00	\$195,165.25
DR2OR-011-005, Whitley County- Habitat for Humanity	\$0.00	\$0.00	\$0.00
DR2SC-011-001, Owner Occupied Rehabilitation-Greencastle	\$0.00	\$0.00	\$0.00
EHDP-009-001, Emergency Housing Disaster Planning	\$0.00	\$1,500,000.00	\$1,500,000.00



# **Activities**

# **Grantee Activity Number:** Activity Title:

## (DR2) DR1OR-009-004A **Administration - Town of Dublin**

**Responsible Organization:** 

Town of Dublin

Activitiy Category:	Activity Status:
Administration	Completed
Project Number:	Project Title:
(DR2) DR1OR-009-004	Town of Dublin
Projected Start Date:	Projected End Date:
02/25/2010	09/30/2011
Benefit Type: ()	Completed Activity Actual End Date:

National Objective: N/A

### **Overall**

Overall	Apr 1 thru Jun 30, 2012	To Date
Total Projected Budget from All Sources	N/A	\$8,000.00
Total Budget	\$0.00	\$8,000.00
Total Obligated	\$0.00	\$8,000.00
Total Funds Drawdown	\$0.00	\$8,000.00
Program Funds Drawdown	\$0.00	\$8,000.00
Program Income Drawdown	\$0.00	\$0.00
Program Income Received	\$0.00	\$0.00
Total Funds Expended	\$0.00	\$8,000.00
Match Contributed	\$0.00	\$0.00

### **Activity Description:**

Administration

### **Location Description:**

Town of Dublin, Wayne county, IN

### **Activity Progress Narrative:**

## **Accomplishments Performance Measures**

## No Accomplishments Performance Measures found.



### **Beneficiaries Performance Measures**

No Beneficiaries Performance Measures found.

## **Activity Locations**

No Activity Locations found.

### **Other Funding Sources Budgeted - Detail**

No Other Match Funding Sources Found

### Other Funding Sources No Other Funding Sources Found Total Other Funding Sources



## (DR2) DR1OR-009-004B Rehabilitation - Town of Dublin

\$0.00

Activitiy Category:	Activity Status:	
Rehabilitation/reconstruction of residential structures	Completed	
Project Number:	Project Title:	
(DR2) DR1OR-009-004	Town of Dublin	
Projected Start Date:	Projected End Date:	
02/25/2010	09/30/2011	
<b>Benefit Type:</b> Direct(HouseHold)	Completed Activity Actual	End Date:
National Objective:	Responsible Organization:	
Low/Mod	Town of Dublin	
Overall	Apr 1 thru Jun 30, 2012	To Date
Total Projected Budget from All Sources	N/A	\$242,000.00
Total Budget	\$0.00	\$242,000.00
Total Obligated	\$0.00	\$242,000.00
Total Funds Drawdown	\$0.00	\$242,000.00
Program Funds Drawdown	\$0.00	\$242,000.00
Program Income Drawdown	\$0.00	\$0.00
Program Income Received	\$0.00	\$0.00
Total Funds Expended	\$0.00	\$242,000.00

### **Activity Description:**

**Match Contributed** 

Rehabilitation/reconstruction of residential structures

### **Location Description:**

Town of Dublin, Wayne County, IN

### **Activity Progress Narrative:**

### **Accomplishments Performance Measures**

	This Report Period	<b>Cumulative Actual Total / Expected</b>
	Total	Total
# of Properties	0	12/12
#Energy Star Replacement Windows	0	0/0
#Efficient AC added/replaced	0	0/0
#Replaced thermostats	0	0/0
#Replaced hot water heaters	0	0/0
#Light Fixtures (indoors) replaced	0	0/0

\$0.00



#Refrigerators replaced	0	0/0
#Dishwashers replaced	0	0/0
#Low flow toilets	0	0/0

	This Report Period	<b>Cumulative Actual Total / Expected</b>
	Total	Total
# of Housing Units	0	12/12
# of Singlefamily Units	0	12/12

### **Beneficiaries Performance Measures**

	Thi	This Report Period			Cumulative Actual Total / Expected		
	Low	Mod	Total	Low	Mod	Total Lo	w/Mod%
# of Households	0	0	0	9/12	3/0	12/12	100.00
# Owner Households	0	0	0	9/12	3/0	12/12	100.00

## **Activity Locations**

No Activity Locations found.

### **Other Funding Sources Budgeted - Detail**

## No Other Match Funding Sources Found

#### **Other Funding Sources**

No Other Funding Sources Found Total Other Funding Sources



# (DR2) DR1OR-009-005A Administration-county of Ohio

Activitiy Category:	Activity Status:		
Administration	Completed		
Project Number:	Project Title:		
(DR2) DR1OR-009-005	Board of Commissioners of the	County of Ohio	
Projected Start Date:	Projected End Date:		
06/16/2010	09/30/2011		
Benefit Type:	Completed Activity Actual I	End Date:	
()			
National Objective:	Responsible Organization:		
N/A	The Board of Commissioners of the County of Ohio		
Overall	Apr 1 thru Jun 30, 2012	To Date	
Total Projected Budget from All Sources	N/A	\$4,352.52	
Total Budget	(\$647.48)	\$4,352.52	
Total Obligated	(\$647.48)	\$4,352.52	
Total Funds Drawdown	\$0.00	\$4,352.52	
Program Funds Drawdown	\$0.00	\$4,352.52	
Program Income Drawdown	\$0.00	\$0.00	
Program Income Received	\$0.00	\$0.00	
Total Funds Expended	\$4,161.23	\$4,352.52	
The Board of Commissioners of the County of Ohio	\$4,161.23	\$4,352.52	
Match Contributed	\$0.00	\$0.00	

### **Activity Description:**

Administration Costs for County of Ohio

#### **Location Description:**

Rising Sun, IN

**Activity Progress Narrative:** 

### **Accomplishments Performance Measures**

No Accomplishments Performance Measures found.

### **Beneficiaries Performance Measures**

No Beneficiaries Performance Measures found.



## **Other Funding Sources Budgeted - Detail**

## No Other Match Funding Sources Found

#### **Other Funding Sources**

No Other Funding Sources Found Total Other Funding Sources



## (DR2) DR1OR-009-005B Rehabilitation - County of Ohio

# Activitiy Category:

# Rehabilitation/reconstruction of residential structures

Project Number: (DR2) DR1OR-009-005

Projected Start Date: 06/16/2010

Benefit Type: Direct ( HouseHold )

#### National Objective: Low/Mod

## Activity Status: Completed Project Title: Board of Commissioners of the County of Ohio Projected End Date: 09/30/2011

**Completed Activity Actual End Date:** 

### **Responsible Organization:**

The Board of Commissioners of the County of Ohio

Overall	Apr 1 thru Jun 30, 2012	To Date
Total Projected Budget from All Sources	N/A	\$51,469.43
Total Budget	(\$67,530.57)	\$51,469.43
Total Obligated	(\$67,530.57)	\$51,469.43
Total Funds Drawdown	\$0.00	\$51,469.43
Program Funds Drawdown	\$0.00	\$51,469.43
Program Income Drawdown	\$0.00	\$0.00
Program Income Received	\$0.00	\$0.00
Total Funds Expended	\$51,436.78	\$51,468.43
The Board of Commissioners of the County of Ohio	\$51,436.78	\$51,468.43
Match Contributed	\$0.00	\$0.00

### **Activity Description:**

Rehabilitation/reconstruction of residential structures

### **Location Description:**

Rising Sun, IN

### **Activity Progress Narrative:**

### **Accomplishments Performance Measures**

	This Report Period	<b>Cumulative Actual Total / Expected</b>
	Total	Total
# of Housing Units	0	3/6
# of Singlefamily Units	0	3/6

### **Beneficiaries Performance Measures**

	This Report Period			Cumulative Actua	al Total / Expect	ed
Low	N	/lod	Total	Low	Mod	Total Low/Mod%



# of Households	0	0	0	3/6	0/0	3/6	100.00
# Owner Households	0	0	0	3/6	0/0	3/6	100.00

## **Activity Locations**

No Activity Locations found.

## **Other Funding Sources Budgeted - Detail**

### No Other Match Funding Sources Found

#### **Other Funding Sources**

No Other Funding Sources Found Total Other Funding Sources



# (DR2) DR1OR-009-005C Relocation- County of Ohio

\$0.00

Activitiy Category:	Activity Status:		
Relocation payments and assistance	Cancelled		
Project Number:	Project Title:		
(DR2) DR1OR-009-005	Board of Commissioners of the C	ounty of Ohio	
Projected Start Date:	Projected End Date:		
06/16/2010	09/30/2011		
Benefit Type: Direct(HouseHold)	Completed Activity Actual End Date:		
National Objective:	Responsible Organization:		
Low/Mod	The Board of Commissioners of the County of Oh		
Overall	Apr 1 thru Jun 30, 2012	To Date	
Total Projected Budget from All Sources	N/A	\$0.00	
Total Budget	(\$1,000.00)	\$0.00	
Total Obligated	(\$1,000.00)	\$0.00	
Total Funds Drawdown	\$0.00	\$0.00	
Program Funds Drawdown	\$0.00	\$0.00	
Program Income Drawdown	\$0.00	\$0.00	
Program Income Received	\$0.00	\$0.00	
Total Funds Expended	\$0.00	\$0.00	

#### Match Contributed

#### **Activity Description:**

Relocation payments and assistance

#### **Location Description:**

Rising Sun, IN

#### **Activity Progress Narrative:**

### **Accomplishments Performance Measures**

No Accomplishments Performance Measures found.

### **Beneficiaries Performance Measures**

	This Report Period			<b>Cumulative Actual Total / Expected</b>			
	Low	Mod	Total	Low	Mod	Total Low/	Mod%
# of Persons	0	0	0	0/0	0/0	0/0	0

\$0.00



0

0/0

0/0

# **Activity Locations**

No Activity Locations found.

# Other Funding Sources Budgeted - Detail No Other Match Funding Sources Found

#### **Other Funding Sources**

No Other Funding Sources Found Total Other Funding Sources





## (DR2) DR1OR-009-006A Administration - City of New Castle

Activitiy Category:	Activity Status:	
Administration	Completed	
Project Number:	Project Title:	
(DR2) DR1OR-009-006	City of New Castle	
Projected Start Date:	Projected End Date:	
02/25/2010	09/30/2011	
Benefit Type: ()	Completed Activity Actual E	nd Date:
National Objective:	Responsible Organization:	
N/A	New Castle, City of	
Overall	Apr 1 thru Jun 30, 2012	To Date
Total Projected Budget from All Sources	N/A	\$8,000.00
Total Budget	\$0.00	\$8,000.00
Total Budget Total Obligated	\$0.00 \$0.00	\$8,000.00 \$8,000.00
5		
Total Obligated	\$0.00	\$8,000.00
Total Obligated Total Funds Drawdown	\$0.00 \$0.00	\$8,000.00 \$8,000.00
Total Obligated Total Funds Drawdown Program Funds Drawdown	\$0.00 \$0.00 \$0.00	\$8,000.00 \$8,000.00 \$8,000.00
Total Obligated Total Funds Drawdown Program Funds Drawdown Program Income Drawdown	\$0.00 \$0.00 \$0.00 \$0.00	\$8,000.00 \$8,000.00 \$8,000.00 \$0.00

### **Activity Description:**

Administration

### **Location Description:**

City of New Castle, Henry County, IN

### **Activity Progress Narrative:**

### **Accomplishments Performance Measures**

No Accomplishments Performance Measures found.

### **Beneficiaries Performance Measures**

No Beneficiaries Performance Measures found.



## **Other Funding Sources Budgeted - Detail**

## No Other Match Funding Sources Found

#### **Other Funding Sources**

No Other Funding Sources Found Total Other Funding Sources



## (DR2) DR1OR-009-006B Rehabilitation - City of New Castle

\$0.00

Activitiy Category:	Activity Status:		
Rehabilitation/reconstruction of residential structures	Completed		
Project Number:	Project Title:		
(DR2) DR1OR-009-006	City of New Castle		
Projected Start Date:	Projected End Date:		
02/25/2010	09/30/2011		
Benefit Type: Direct(HouseHold)	Completed Activity Actual End Date:		
National Objective:	Responsible Organization:		
Low/Mod	New Castle, City of		
Overall	Apr 1 thru Jun 30, 2012	To Date	
Total Projected Budget from All Sources	N/A	\$242,000.00	
Total Budget	\$0.00	\$242,000.00	
Total Obligated	\$0.00	\$242,000.00	
Total Funds Drawdown	\$0.00	\$242,000.00	
Program Funds Drawdown	\$0.00	\$242,000.00	
Program Income Drawdown	\$0.00	\$0.00	
Program Income Received	\$0.00	\$0.00	
Total Funds Expended	\$0.00	\$242,000.00	

#### Match Contributed

#### **Activity Description:**

Rehabilitation/reconstruction of residential structures

### **Location Description:**

City of New Castle, Henry County, IN

### **Activity Progress Narrative:**

### **Accomplishments Performance Measures**

	This Report Period	Cumulative Actual Total / Expected
	Total	Total
# of Properties	0	12/12
#Energy Star Replacement Windows	0	0/0
#Efficient AC added/replaced	0	0/0
#Replaced thermostats	0	0/0
#Replaced hot water heaters	0	0/0
#Light Fixtures (indoors) replaced	0	0/0

\$0.00



#Refrigerators replaced	0	0/0
#Dishwashers replaced	0	0/0
#Low flow toilets	0	0/0

	This Report Period	Cumulative Actual Total / Expected
	Total	Total
# of Housing Units	0	12/12
# of Singlefamily Units	0	12/12

### **Beneficiaries Performance Measures**

	This Report Period			Cumula	Cumulative Actual Total / Expected			
	Low	Mod	Total	Low Mod To		Total L	Total Low/Mod%	
# of Households	0	0	0	8/12	4/0	12/12	100.00	
# Owner Households	0	0	0	8/12	4/0	12/12	100.00	

## **Activity Locations**

No Activity Locations found.

### **Other Funding Sources Budgeted - Detail**

## No Other Match Funding Sources Found

#### **Other Funding Sources**

No Other Funding Sources Found Total Other Funding Sources



## (DR2) DR1OR-009-009A Administration - City of Jasonville

Activitiy Category:	Activity Status:	
Administration	Completed	
Project Number:	Project Title:	
(DR2) DR1OR-009-009	City of Jasonville	
Projected Start Date:	Projected End Date:	
02/25/2010	09/30/2011	
Benefit Type: ()	Completed Activity Actual	End Date:
National Objective:	Responsible Organization:	
N/A	Jasonville, City of	
Overall	Apr 1 thru Jun 30, 2012	To Date
Overall Total Projected Budget from All Sources	<b>Apr 1 thru Jun 30, 2012</b> N/A	<b>To Date</b> \$9,552.00
Total Projected Budget from All Sources	N/A	\$9,552.00
Total Projected Budget from All Sources Total Budget	N/A \$0.00	\$9,552.00 \$9,552.00
Total Projected Budget from All Sources Total Budget Total Obligated	N/A \$0.00 \$0.00	\$9,552.00 \$9,552.00 \$9,552.00
Total Projected Budget from All Sources Total Budget Total Obligated Total Funds Drawdown	N/A \$0.00 \$0.00 \$0.00	\$9,552.00 \$9,552.00 \$9,552.00 \$9,552.00
Total Projected Budget from All Sources Total Budget Total Obligated Total Funds Drawdown Program Funds Drawdown	N/A \$0.00 \$0.00 \$0.00 \$0.00	\$9,552.00 \$9,552.00 \$9,552.00 \$9,552.00 \$9,552.00
Total Projected Budget from All Sources Total Budget Total Obligated Total Funds Drawdown Program Funds Drawdown Program Income Drawdown	N/A \$0.00 \$0.00 \$0.00 \$0.00 \$0.00	\$9,552.00 \$9,552.00 \$9,552.00 \$9,552.00 \$9,552.00 \$9,552.00
Total Projected Budget from All Sources Total Budget Total Obligated Total Funds Drawdown Program Funds Drawdown Program Income Drawdown Program Income Received	N/A \$0.00 \$0.00 \$0.00 \$0.00 \$0.00 \$0.00	\$9,552.00 \$9,552.00 \$9,552.00 \$9,552.00 \$9,552.00 \$0,00 \$0.00

### **Activity Description:**

Administration

### **Location Description:**

City of Jasonville, Greene County, IN

### **Activity Progress Narrative:**

### **Accomplishments Performance Measures**

No Accomplishments Performance Measures found.

### **Beneficiaries Performance Measures**

No Beneficiaries Performance Measures found.



## **Other Funding Sources Budgeted - Detail**

## No Other Match Funding Sources Found

#### **Other Funding Sources**

No Other Funding Sources Found Total Other Funding Sources



## (DR2) DR1OR-009-009B Rehabilitation - City of Jasonville

## Activitiy Category: Rehabilitation/reconstruction of residential structures **Project Number:** (DR2) DR1OR-009-009

Projected Start Date: 02/25/2010

Benefit Type: Direct ( HouseHold )

#### National Objective: Low/Mod

## Activity Status: Completed Project Title: City of Jasonville Projected End Date: 09/30/2011

## Completed Activity Actual End Date:

### **Responsible Organization:**

Jasonville, City of

Overall	Apr 1 thru Jun 30, 2012	To Date
Total Projected Budget from All Sources	N/A	\$175,401.00
Total Budget	\$0.00	\$175,401.00
Total Obligated	\$0.00	\$175,401.00
Total Funds Drawdown	\$0.00	\$175,401.00
Program Funds Drawdown	\$0.00	\$175,401.00
Program Income Drawdown	\$0.00	\$0.00
Program Income Received	\$0.00	\$0.00
Total Funds Expended	\$103,750.00	\$175,401.00
Jasonville, City of	\$103,750.00	\$175,401.00
Match Contributed	\$0.00	\$0.00

### **Activity Description:**

Rehabilitation/reconstruction of residential structures

### **Location Description:**

City of Jasonville, Greene County, IN

### **Activity Progress Narrative:**

### **Accomplishments Performance Measures**

	This Report Period Total	Cumulative Actual Total / Expected Total
	Total	Total
# of Properties	0	10/13
	This Report Period	Cumulative Actual Total / Expected
	Total	Total
# of Housing Units	0	10/13
# of Singlefamily Units	0	10/13



## **Beneficiaries Performance Measures**

	This Report Period			Cumulative Actual Total / Expected			
	Low Mod Total		Low	Mod	Total L	.ow/Mod%	
# of Households	0	0	0	14/13	6/0	20/13	100.00
# Owner Households	0	0	0	14/13	6/0	20/13	100.00

### **Activity Locations**

No Activity Locations found.

## **Other Funding Sources Budgeted - Detail**

## No Other Match Funding Sources Found

#### **Other Funding Sources**

No Other Funding Sources Found Total Other Funding Sources



## (DR2) DR1OR-009-009C Relocation - City of Jasonville

Activitiy Category:	Activity Status:		
Relocation payments and assistance	Completed		
Project Number:	Project Title:		
(DR2) DR1OR-009-009	City of Jasonville		
Projected Start Date:	Projected End Date:		
02/25/2010	09/30/2011		
Benefit Type: Direct ( HouseHold )	Completed Activity Actual	End Date:	
National Objective:	Responsible Organization:		
Low/Mod	Jasonville, City of		
Overall	Apr 1 three lun 20, 2012	To Date	
Overall	Apr 1 thru Jun 30, 2012	TO Date	
Overall Total Projected Budget from All Sources	Apr 1 thru Jun 30, 2012 N/A	\$375.00	
	-		
Total Projected Budget from All Sources	N/A	\$375.00	
Total Projected Budget from All Sources Total Budget	N/A \$0.00	\$375.00 \$375.00	
Total Projected Budget from All Sources Total Budget Total Obligated	N/A \$0.00 \$0.00	\$375.00 \$375.00 \$375.00	
Total Projected Budget from All Sources Total Budget Total Obligated Total Funds Drawdown	N/A \$0.00 \$0.00 \$0.00	\$375.00 \$375.00 \$375.00 \$375.00	
Total Projected Budget from All Sources Total Budget Total Obligated Total Funds Drawdown Program Funds Drawdown	N/A \$0.00 \$0.00 \$0.00 \$0.00	\$375.00 \$375.00 \$375.00 \$375.00 \$375.00	
Total Projected Budget from All Sources Total Budget Total Obligated Total Funds Drawdown Program Funds Drawdown Program Income Drawdown	N/A \$0.00 \$0.00 \$0.00 \$0.00 \$0.00	\$375.00 \$375.00 \$375.00 \$375.00 \$375.00 \$0.00	
Total Projected Budget from All Sources Total Budget Total Obligated Total Funds Drawdown Program Funds Drawdown Program Income Drawdown Program Income Received	N/A \$0.00 \$0.00 \$0.00 \$0.00 \$0.00 \$0.00	\$375.00 \$375.00 \$375.00 \$375.00 \$375.00 \$0.00 \$0.00	

### **Activity Description:**

Relocation payments and assistance

## **Location Description:**

City of Jasonville, Greene County, IN

### **Activity Progress Narrative:**

### **Accomplishments Performance Measures**

No Accomplishments Performance Measures found.

### **Beneficiaries Performance Measures**

	This Report Period		<b>Cumulative Actual Total / Expected</b>			:d	
	Low	Mod	Total	Low	Mod	Total Low/	Mod%
# of Households	0	0	0	0/1	0/0	0/1	0



## **Other Funding Sources Budgeted - Detail**

## No Other Match Funding Sources Found

#### **Other Funding Sources**

No Other Funding Sources Found Total Other Funding Sources



## (DR2) DR1OR-009-010A Administration - City of Bedford

Activitiy Category:	Activity Status:	
Administration	Completed	
Project Number:	Project Title:	
(DR2) DR1OR-009-010	City of Bedford	
Projected Start Date:	Projected End Date:	
02/25/2010	09/30/2011	
Benefit Type: ()	Completed Activity Actual	End Date:
National Objective:	Responsible Organization:	
N/A	Bedford, City of	
Overall	Apr 1 thru Jun 30, 2012	To Date
Overall Total Projected Budget from All Sources	<b>Apr 1 thru Jun 30, 2012</b> N/A	<b>To Date</b> \$7,500.00
Total Projected Budget from All Sources	N/A	\$7,500.00
Total Projected Budget from All Sources Total Budget	N/A \$0.00	\$7,500.00 \$7,500.00
Total Projected Budget from All Sources Total Budget Total Obligated	N/A \$0.00 \$0.00	\$7,500.00 \$7,500.00 \$7,500.00
Total Projected Budget from All Sources Total Budget Total Obligated Total Funds Drawdown	N/A \$0.00 \$0.00 \$0.00	\$7,500.00 \$7,500.00 \$7,500.00 \$7,500.00
Total Projected Budget from All Sources Total Budget Total Obligated Total Funds Drawdown Program Funds Drawdown	N/A \$0.00 \$0.00 \$0.00 \$0.00	\$7,500.00 \$7,500.00 \$7,500.00 \$7,500.00 \$7,500.00
Total Projected Budget from All Sources Total Budget Total Obligated Total Funds Drawdown Program Funds Drawdown Program Income Drawdown	N/A \$0.00 \$0.00 \$0.00 \$0.00 \$0.00	\$7,500.00 \$7,500.00 \$7,500.00 \$7,500.00 \$7,500.00 \$0.00
Total Projected Budget from All Sources Total Budget Total Obligated Total Funds Drawdown Program Funds Drawdown Program Income Drawdown Program Income Received	N/A \$0.00 \$0.00 \$0.00 \$0.00 \$0.00 \$0.00	\$7,500.00 \$7,500.00 \$7,500.00 \$7,500.00 \$7,500.00 \$0.00 \$0.00

### **Activity Description:**

Administration

### **Location Description:**

City of Bedford, Lawrence County, IN

### **Activity Progress Narrative:**

### **Accomplishments Performance Measures**

No Accomplishments Performance Measures found.

### **Beneficiaries Performance Measures**

No Beneficiaries Performance Measures found.



## **Other Funding Sources Budgeted - Detail**

## No Other Match Funding Sources Found

#### **Other Funding Sources**

No Other Funding Sources Found Total Other Funding Sources



## (DR2) DR1OR-009-010B Rehabilitation - City of Bedford

### Activitiy Category: Rehabilitation/reconstruction of residential structures Project Number:

(DR2) DR1OR-009-010

Projected Start Date: 02/25/2010

Benefit Type: Direct ( HouseHold )

#### National Objective: Low/Mod

## Activity Status: Completed Project Title: City of Bedford Projected End Date: 09/30/2011

## Completed Activity Actual End Date:

### **Responsible Organization:**

Bedford, City of

Overall	Apr 1 thru Jun 30, 2012	To Date
Total Projected Budget from All Sources	N/A	\$179,380.44
Total Budget	(\$244.56)	\$179,380.44
Total Obligated	(\$244.56)	\$179,380.44
Total Funds Drawdown	\$0.00	\$179,380.44
Program Funds Drawdown	\$0.00	\$179,380.44
Program Income Drawdown	\$0.00	\$0.00
Program Income Received	\$0.00	\$0.00
Total Funds Expended	\$25,625.00	\$179,380.44
Bedford, City of	\$25,625.00	\$179,380.44
Match Contributed	\$0.00	\$0.00

### **Activity Description:**

Rehabilitation/reconstruction of residential structures

### **Location Description:**

City of Bedford, Lawrence County, IN

### **Activity Progress Narrative:**

### **Accomplishments Performance Measures**

e Actual Total / Expected Total
15/17
e Actual Total / Expected
Total
15/17
15/17



## **Beneficiaries Performance Measures**

	This Report Period			Cumulative Actual Total / Expected			
	Low	Mod	Total	Low	Mod	Total Low/Mod%	
# of Households	0	0	0	28/17	2/0	30/17	100.00
# Owner Households	0	0	0	28/17	2/0	30/17	100.00

### **Activity Locations**

No Activity Locations found.

## **Other Funding Sources Budgeted - Detail**

## No Other Match Funding Sources Found

#### **Other Funding Sources**

No Other Funding Sources Found Total Other Funding Sources



## (DR2) DR1OR-009-010C Relocation - City of Bedford

Activitiy Category:	Activity Status:	
Relocation payments and assistance	Cancelled	
Project Number:	Project Title:	
(DR2) DR1OR-009-010	City of Bedford	
Projected Start Date:	Projected End Date:	
02/25/2010	09/30/2011	
Benefit Type: Direct ( HouseHold )	Completed Activity Actual	End Date:
National Objective:	Responsible Organization:	
Low/Mod	Bedford, City of	
Overall	Apr 1 thru Jun 30, 2012	To Date
Overall Total Projected Budget from All Sources	<b>Apr 1 thru Jun 30, 2012</b> N/A	<b>To Date</b> \$0.00
	•	
Total Projected Budget from All Sources	N/A	\$0.00
Total Projected Budget from All Sources Total Budget	N/A (\$375.00)	\$0.00 \$0.00
Total Projected Budget from All Sources Total Budget Total Obligated	N/A (\$375.00) (\$375.00)	\$0.00 \$0.00 \$0.00
Total Projected Budget from All Sources Total Budget Total Obligated Total Funds Drawdown	N/A (\$375.00) (\$375.00) \$0.00	\$0.00 \$0.00 \$0.00 \$0.00
Total Projected Budget from All Sources Total Budget Total Obligated Total Funds Drawdown Program Funds Drawdown	N/A (\$375.00) (\$375.00) \$0.00 \$0.00	\$0.00 \$0.00 \$0.00 \$0.00 \$0.00
Total Projected Budget from All Sources Total Budget Total Obligated Total Funds Drawdown Program Funds Drawdown Program Income Drawdown	N/A (\$375.00) (\$375.00) \$0.00 \$0.00 \$0.00	\$0.00 \$0.00 \$0.00 \$0.00 \$0.00 \$0.00

### **Activity Description:**

Relocation payments and assistance

## **Location Description:**

City of Bedford, Lawrence County, IN

### **Activity Progress Narrative:**

### **Accomplishments Performance Measures**

No Accomplishments Performance Measures found.

### **Beneficiaries Performance Measures**

	This Report Period		Cumulative Actual Total / Expected			ed	
	Low	Mod	Total	Low	Mod	Total Low/	Mod%
# of Households	0	0	0	0/1	0/0	0/1	0



## No Other Match Funding Sources Found

#### **Other Funding Sources**

No Other Funding Sources Found Total Other Funding Sources



# (DR2) DR1OR-009-011A Administration - Town of Winamac

Activitiy Category:	Activity Status:	
Administration	Under Way	
Project Number:	Project Title:	
(DR2) DR1OR-009-011	Town of Winamac	
Projected Start Date:	Projected End Date:	
02/25/2010	09/30/2011	
Benefit Type:	Completed Activity Actual Er	nd Date:
()		
National Objective:	Responsible Organization:	
N/A	Winamac, Town of	
Overall	Apr 1 thru Jun 30, 2012	To Date
Total Projected Budget from All Sources	N/A	\$8,000.00
Total Budget	\$0.00	\$8,000.00
Total Obligated	\$0.00	\$8,000.00
Total Funds Drawdown	\$0.00	\$0.00
Program Funds Drawdown	\$0.00	\$0.00
Program Income Drawdown	\$0.00	\$0.00
Program Income Received	\$0.00	\$0.00
Total Funds Expended	\$0.00	\$0.00
Winamac, Town of	\$0.00	\$0.00
Match Contributed	\$0.00	\$0.00

### **Activity Description:**

Administration

### **Location Description:**

Town of Winamac, Pulaski County, IN

#### **Activity Progress Narrative:**

In the process of sending in completion reports for the addresses into IHCDA along with the close out documents to finalize this award.

### **Accomplishments Performance Measures**

No Accomplishments Performance Measures found.

### **Beneficiaries Performance Measures**



Activity Locations					
Address	City	County	State	Zip	Status / Accept
			Indiana	-	Not Validated / N
Other Funding Sources Budgete No Other Match Funding Sources F					
Other Funding Sources					Amount
No Other Funding Sources Found					
Total Other Funding Sources					



# (DR2) DR1OR-009-011B Rehabilitation - Town of Winamac

### Activitiy Category: Rehabilitation/reconstruction of residential structures Project Number:

(DR2) DR1OR-009-011

Projected Start Date: 02/25/2010

Benefit Type: Direct ( HouseHold )

#### National Objective: Low/Mod

# Activity Status: Under Way Project Title: Town of Winamac Projected End Date: 09/30/2011

**Completed Activity Actual End Date:** 

### **Responsible Organization:**

Winamac, Town of

Overall	Apr 1 thru Jun 30, 2012	To Date
Total Projected Budget from All Sources	N/A	\$145,500.00
Total Budget	\$0.00	\$145,500.00
Total Obligated	\$0.00	\$145,500.00
Total Funds Drawdown	\$0.00	\$127,887.50
Program Funds Drawdown	\$0.00	\$127,887.50
Program Income Drawdown	\$0.00	\$0.00
Program Income Received	\$0.00	\$0.00
Total Funds Expended	\$127,887.50	\$127,887.50
Winamac, Town of	\$127,887.50	\$127,887.50
Match Contributed	\$0.00	\$0.00

### **Activity Description:**

Rehabilitation/reconstruction of residential structures

### **Location Description:**

Town of Winamac, Pulaski County, IN

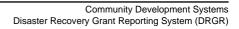
### **Activity Progress Narrative:**

### **Accomplishments Performance Measures**

No Accomplishments Performance Measures found.

### **Beneficiaries Performance Measures**

	This Report Period			Cumulative	Actual Total / E	xpected	
	Low	Mod	Total	Low	Mod	Total Low/	Mod%
# of Households	0	0	0	0/8	0/0	0/8	0





0

0/8

0/8

# **Activity Locations**

No Activity Locations found.

# Other Funding Sources Budgeted - Detail No Other Match Funding Sources Found

#### **Other Funding Sources**

No Other Funding Sources Found Total Other Funding Sources





# (DR2) DR1OR-009-012A Administration - Town of Wheatland

Activitiy Category:	Activity Status:	
Administration	Completed	
Project Number:	Project Title:	
(DR2) DR1OR-009-012	Town of Wheatland	
Projected Start Date:	Projected End Date:	
02/25/2010	09/30/2011	
Benefit Type:	Completed Activity Actual Er	nd Date:
()		
National Objective:	Responsible Organization:	
N/A	Wheatland, Town of	
Querry II	A mar 4 th mar have 20, 0040	To Data
Overall	Apr 1 thru Jun 30, 2012	To Date
Overall Total Projected Budget from All Sources	<b>Apr 1 thru Jun 30, 2012</b> N/A	\$7,100.00
Total Projected Budget from All Sources	N/A	\$7,100.00
Total Projected Budget from All Sources Total Budget	N/A (\$2,050.00)	\$7,100.00 \$7,100.00
Total Projected Budget from All Sources Total Budget Total Obligated	N/A (\$2,050.00) (\$2,050.00)	\$7,100.00 \$7,100.00 \$7,100.00
Total Projected Budget from All Sources Total Budget Total Obligated Total Funds Drawdown	N/A (\$2,050.00) (\$2,050.00) \$0.00	\$7,100.00 \$7,100.00 \$7,100.00 \$7,100.00
Total Projected Budget from All Sources Total Budget Total Obligated Total Funds Drawdown Program Funds Drawdown	N/A (\$2,050.00) (\$2,050.00) \$0.00 \$0.00	\$7,100.00 \$7,100.00 \$7,100.00 \$7,100.00 \$7,100.00
Total Projected Budget from All Sources Total Budget Total Obligated Total Funds Drawdown Program Funds Drawdown Program Income Drawdown	N/A (\$2,050.00) (\$2,050.00) \$0.00 \$0.00 \$0.00	\$7,100.00 \$7,100.00 \$7,100.00 \$7,100.00 \$7,100.00 \$0.00
Total Projected Budget from All Sources Total Budget Total Obligated Total Funds Drawdown Program Funds Drawdown Program Income Drawdown Program Income Received	N/A (\$2,050.00) (\$2,050.00) \$0.00 \$0.00 \$0.00 \$0.00	\$7,100.00 \$7,100.00 \$7,100.00 \$7,100.00 \$7,100.00 \$0.00 \$0.00

### **Activity Description:**

Administration

#### **Location Description:**

Town of Wheatland, Knox County, IN

#### **Activity Progress Narrative:**

### **Accomplishments Performance Measures**

No Accomplishments Performance Measures found.

### **Beneficiaries Performance Measures**



## No Other Match Funding Sources Found

#### **Other Funding Sources**

No Other Funding Sources Found Total Other Funding Sources



# (DR2) DR1OR-009-012B Rehabilitation - Town of Wheatland

### Activitiy Category: Rehabilitation/reconstruction of residential structures **Project Number:**

(DR2) DR1OR-009-012

Projected Start Date: 02/25/2011

Benefit Type: Direct ( HouseHold )

#### National Objective: Low/Mod

# Activity Status: Completed Project Title: Town of Wheatland Projected End Date: 09/30/2011

**Completed Activity Actual End Date:** 

### **Responsible Organization:**

Wheatland, Town of

Overall	Apr 1 thru Jun 30, 2012	To Date
Total Projected Budget from All Sources	N/A	\$126,790.92
Total Budget	(\$56,059.08)	\$126,790.92
Total Obligated	\$0.00	\$126,790.92
Total Funds Drawdown	\$0.00	\$126,790.92
Program Funds Drawdown	\$0.00	\$126,790.92
Program Income Drawdown	\$0.00	\$0.00
Program Income Received	\$0.00	\$0.00
Total Funds Expended	\$27,375.92	\$126,790.92
Wheatland, Town of	\$27,375.92	\$126,790.92
Match Contributed	\$0.00	\$0.00

### **Activity Description:**

Rehabilitation/reconstruction of residential structures

### **Location Description:**

Town of Wheatland, Knox County, IN

### **Activity Progress Narrative:**

### **Accomplishments Performance Measures**

# of Properties	This Report Period Total 0	Cumulative Actual Total / Expected Total 14/10
* of Properties		
	This Report Period	Cumulative Actual Total / Expected
	Total	Total
# of Housing Units	0	14/10
# of Singlefamily Units	0	14/10



## **Beneficiaries Performance Measures**

	This Report Period		Cumula	Cumulative Actual Total / Expected			
	Low	Mod	Total	Low	Mod	Total L	.ow/Mod%
# of Households	0	0	0	6/10	8/0	14/10	100.00
# Owner Households	0	0	0	6/10	8/0	14/10	100.00

### **Activity Locations**

No Activity Locations found.

### **Other Funding Sources Budgeted - Detail**

### No Other Match Funding Sources Found

#### **Other Funding Sources**

No Other Funding Sources Found Total Other Funding Sources



# (DR2) DR1OR-009-012C Relocation - Town of Wheatland

\$0.00

Activitiy Category:	Activity Status:	
Relocation payments and assistance	Cancelled	
Project Number:	Project Title:	
(DR2) DR1OR-009-012	Town of Wheatland	
Projected Start Date:	Projected End Date:	
02/25/2010	09/30/2011	
Benefit Type: Direct(HouseHold)	Completed Activity Actual	End Date:
National Objective:	Responsible Organization:	
Low/Mod	Wheatland, Town of	
Overall	Apr 1 thru Jun 30, 2012	To Date
Total Projected Budget from All Sources	N/A	\$0.00
Total Budget	(\$1,000.00)	\$0.00
Total Obligated	(\$1,000.00)	\$0.00
Total Funds Drawdown	\$0.00	\$0.00
Program Funds Drawdown	\$0.00	\$0.00
Program Income Drawdown	\$0.00	\$0.00
Program Income Received	\$0.00	\$0.00
Total Funds Expended	\$0.00	\$0.00

### **Activity Description:**

**Match Contributed** 

Relocation payments and assistance

#### **Location Description:**

Town of Wheatland, Knox County, IN

#### **Activity Progress Narrative:**

### **Accomplishments Performance Measures**

No Accomplishments Performance Measures found.

#### **Beneficiaries Performance Measures**

	This Report Period			Cumulative	Actual Total / E	xpected	
	Low	Mod	Total	Low	Mod	Total Low/	Mod%
# of Households	0	0	0	0/1	0/0	0/1	0

\$0.00



## No Other Match Funding Sources Found

#### **Other Funding Sources**

No Other Funding Sources Found Total Other Funding Sources



# (DR2) DR1OR-009-014A Administration - City of Seymour

Activitiy Category:	Activity Status:	
Administration	Completed	
Project Number:	Project Title:	
(DR2) DR1OR-009-014	City of Seymour	
Projected Start Date:	Projected End Date:	
02/25/2010	09/30/2011	
Benefit Type: ()	Completed Activity Actual I	End Date:
National Objective:	Responsible Organization:	
N/A	Seymour, City of	
Overall	Apr 1 thru Jun 30, 2012	To Date
Overall Total Projected Budget from All Sources	<b>Apr 1 thru Jun 30, 2012</b> N/A	<b>To Date</b> \$7,500.00
Total Projected Budget from All Sources	N/A	\$7,500.00
Total Projected Budget from All Sources Total Budget	N/A \$0.00	\$7,500.00 \$7,500.00
Total Projected Budget from All Sources Total Budget Total Obligated	N/A \$0.00 \$0.00	\$7,500.00 \$7,500.00 \$7,500.00
Total Projected Budget from All Sources Total Budget Total Obligated Total Funds Drawdown	N/A \$0.00 \$0.00 \$0.00	\$7,500.00 \$7,500.00 \$7,500.00 \$7,500.00
Total Projected Budget from All Sources Total Budget Total Obligated Total Funds Drawdown Program Funds Drawdown	N/A \$0.00 \$0.00 \$0.00 \$0.00	\$7,500.00 \$7,500.00 \$7,500.00 \$7,500.00 \$7,500.00
Total Projected Budget from All Sources Total Budget Total Obligated Total Funds Drawdown Program Funds Drawdown Program Income Drawdown	N/A \$0.00 \$0.00 \$0.00 \$0.00 \$0.00	\$7,500.00 \$7,500.00 \$7,500.00 \$7,500.00 \$7,500.00 \$0.00
Total Projected Budget from All Sources Total Budget Total Obligated Total Funds Drawdown Program Funds Drawdown Program Income Drawdown Program Income Received	N/A \$0.00 \$0.00 \$0.00 \$0.00 \$0.00 \$0.00	\$7,500.00 \$7,500.00 \$7,500.00 \$7,500.00 \$7,500.00 \$0.00 \$0.00

### **Activity Description:**

Administration

#### **Location Description:**

City of Seymour, Jackson County, IN

#### **Activity Progress Narrative:**

### **Accomplishments Performance Measures**

No Accomplishments Performance Measures found.

### **Beneficiaries Performance Measures**



### No Other Match Funding Sources Found

#### **Other Funding Sources**

No Other Funding Sources Found Total Other Funding Sources



# (DR2) DR1OR-009-014B **Rehabilitation - City of Seymour**

### **Activitiy Category:** Rehabilitation/reconstruction of residential structures **Project Number:**

(DR2) DR1OR-009-014

**Projected Start Date:** 02/25/2010

**Benefit Type:** Direct ( HouseHold )

#### National Objective: Low/Mod

Activity Status:
Completed
Project Title:
City of Seymour
Projected End Date:
09/30/2011
Completed Activity Actual End Date:

# **Responsible Organization:**

Seymour, City of

Overall	Apr 1 thru Jun 30, 2012	To Date
Total Projected Budget from All Sources	N/A	\$179,796.42
Total Budget	(\$203.58)	\$179,796.42
Total Obligated	(\$203.58)	\$179,796.42
Total Funds Drawdown	\$0.00	\$179,796.42
Program Funds Drawdown	\$0.00	\$179,796.42
Program Income Drawdown	\$0.00	\$0.00
Program Income Received	\$0.00	\$0.00
Total Funds Expended	\$13,931.12	\$179,796.42
Seymour, City of	\$13,931.12	\$179,796.42
Match Contributed	\$0.00	\$0.00

### **Activity Description:**

Rehabilitation/reconstruction of residential structures

### **Location Description:**

City of Seymour, Jackson County, IN

### **Activity Progress Narrative:**

### **Accomplishments Performance Measures**

This Report Period	Cumulative Actual Total / Expected
Total	Total
0	15/17
This Report Period	Cumulative Actual Total / Expected
Total	Total
0	15/17
0	15/17
	Total 0 This Report Period Total 0



## **Beneficiaries Performance Measures**

	This Report Period			Cumulative Actual Total / Expected			
	Low	Mod	Total	Low	Mod	Total Lo	w/Mod%
# of Households	0	0	0	26/17	4/0	30/17	100.00
# Owner Households	0	0	0	26/17	4/0	30/17	100.00

### **Activity Locations**

No Activity Locations found.

### **Other Funding Sources Budgeted - Detail**

### No Other Match Funding Sources Found

#### **Other Funding Sources**

No Other Funding Sources Found Total Other Funding Sources



# (DR2) DR1OR-009-015B Rehabilitation - Town of Remington

### Activitiy Category: Rehabilitation/reconstruction of residential structures **Project Number:**

(DR2) DR1OR-009-015

Projected Start Date: 02/25/2010

Benefit Type: Direct ( HouseHold )

#### National Objective: Low/Mod

Activity Status: Under Way Project Title: Town of Remington Projected End Date: 09/30/2011

Completed Activity Actual End Date:

#### **Responsible Organization:**

Remington, Town of

Overall	Apr 1 thru Jun 30, 2012	To Date
Total Projected Budget from All Sources	N/A	\$193,000.00
Total Budget	\$0.00	\$193,000.00
Total Obligated	\$0.00	\$193,000.00
Total Funds Drawdown	\$0.00	\$168,480.69
Program Funds Drawdown	\$0.00	\$168,480.69
Program Income Drawdown	\$0.00	\$0.00
Program Income Received	\$0.00	\$0.00
Total Funds Expended	\$102,134.94	\$168,480.69
Remington, Town of	\$102,134.94	\$168,480.69
Match Contributed	\$0.00	\$0.00

### **Activity Description:**

Rehabilitation/reconstruction of residential structures

### **Location Description:**

Town of Remington, Jasper County, IN

### **Activity Progress Narrative:**

### **Accomplishments Performance Measures**

	This Report Period	Cumulative Actual Total / Expected
	Total	Total
# of Properties	0	11/11
	This Report Period	<b>Cumulative Actual Total / Expected</b>
	Total	Total
# of Housing Units	0	11/11
# of Singlefamily Units	0	11/11



## **Beneficiaries Performance Measures**

	This Report Period			Cumula	Cumulative Actual Total / Expected			
	Low	Mod	Total	Low	Mod	Total L	.ow/Mod%	
# of Households	0	0	0	7/11	4/0	11/11	100.00	
# Owner Households	0	0	0	7/11	4/0	11/11	100.00	

### **Activity Locations**

No Activity Locations found.

## **Other Funding Sources Budgeted - Detail**

### No Other Match Funding Sources Found

#### **Other Funding Sources**

No Other Funding Sources Found Total Other Funding Sources



# (DR2) DR1OR-009-016A Administration - City of North Vernon

Activitiy Category:	Activity Status:	
Administration	Completed	
Project Number:	Project Title:	
(DR2) DR1OR-009-016	City of North Vernon	
Projected Start Date:	Projected End Date:	
02/25/2010	09/30/2011	
Benefit Type: ()	Completed Activity Actual	End Date:
National Objective:	Responsible Organization:	
N/A	North Vernon, City of	
Overall	Apr 1 thru Jun 30, 2012	To Date
Total Projected Budget from All Sources	N/A	\$10,000.00
Total Budget	\$0.00	\$10,000.00
Total Obligated	\$0.00	\$10,000.00
Total Funds Drawdown	\$0.00	\$10,000.00
Program Funds Drawdown	\$0.00	\$10,000.00
Program Income Drawdown	\$0.00	\$0.00
Program Income Received	\$0.00	\$0.00
Total Funds Expended	\$7,500.00	\$10,000.00
North Vernon, City of	\$7,500.00	\$10,000.00
	4.,000.00	ŧ -,

### **Activity Description:**

Administration

#### **Location Description:**

City of North Vernon, Jennings County, IN

**Activity Progress Narrative:** 

### **Accomplishments Performance Measures**

No Accomplishments Performance Measures found.

### **Beneficiaries Performance Measures**



## No Other Match Funding Sources Found

#### **Other Funding Sources**

No Other Funding Sources Found Total Other Funding Sources



# (DR2) DR1OR-009-016B Rehabilitation - City of North Vernon

### Activitiy Category: Rehabilitation/reconstruction of residential structures Project Number: (DR2) DR1OR-009-016 Projected Start Date: 02/25/2010 Benefit Type: Direct ( HouseHold )

#### National Objective: Low/Mod

Activity Status: Completed Project Title: City of North Vernon Projected End Date: 09/30/2011 Completed Activity Actual End Date:

#### **Responsible Organization:**

North Vernon, City of

Overall	Apr 1 thru Jun 30, 2012	To Date
Total Projected Budget from All Sources	N/A	\$239,985.02
Total Budget	(\$14.98)	\$239,985.02
Total Obligated	(\$14.98)	\$239,985.02
Total Funds Drawdown	\$0.00	\$239,985.02
Program Funds Drawdown	\$0.00	\$239,985.02
Program Income Drawdown	\$0.00	\$0.00
Program Income Received	\$0.00	\$0.00
Total Funds Expended	\$0.00	\$219,698.42
Match Contributed	\$0.00	\$0.00

#### **Activity Description:**

Rehabilitation/reconstruction of residential structures

#### **Location Description:**

City of North Vernon, Jennings County, IN

### **Activity Progress Narrative:**

### **Accomplishments Performance Measures**

	This Report Period	Cumulative Actual Total / Expected
	Total	Total
# of Properties	0	32/17
	This Report Period	Cumulative Actual Total / Expected
	Total	Total
# of Housing Units	0	32/17
# of Singlefamily Units	0	32/17



## **Beneficiaries Performance Measures**

	This Report Period			Cumulative Actual Total / Expected			
	Low	Mod	Total	Low	Mod	Total Lo	w/Mod%
# of Households	0	0	0	37/17	8/0	45/17	100.00
# Owner Households	0	0	0	37/17	8/0	45/17	100.00

### **Activity Locations**

No Activity Locations found.

## **Other Funding Sources Budgeted - Detail**

### No Other Match Funding Sources Found

#### **Other Funding Sources**

No Other Funding Sources Found Total Other Funding Sources



# (DR2) DR1OR-009-016C Relocation - City of North Vernon

Activitiy Category:	Activity Status:					
Relocation payments and assistance	Cancelled					
Project Number:	Project Title: City of North Vernon					
(DR2) DR1OR-009-016						
Projected Start Date:	Projected End Date:					
02/25/2010	09/30/2011					
Benefit Type: Direct ( HouseHold )	Completed Activity Actual	End Date:				
National Objective:	Responsible Organization:					
Low/Mod	North Vernon, City of					
Overall	Apr 1 thru Jun 30, 2012	To Date				
Total Projected Budget from All Sources	N/A	\$0.00				
Total Budget	\$0.00	\$0.00				
Total Obligated	\$0.00	\$0.00				
Total Funds Drawdown	\$0.00	\$0.00				
Program Funds Drawdown	\$0.00	\$0.00				
Program Income Drawdown	\$0.00	\$0.00				
Program Income Received	\$0.00	\$0.00				
Total Funds Expended	\$0.00	\$0.00				
Match Contributed	\$0.00	\$0.00				

#### **Activity Description:**

Relocation payments and assistance

#### **Location Description:**

City of North Vernon, Jennings County, IN

#### **Activity Progress Narrative:**

### **Accomplishments Performance Measures**

No Accomplishments Performance Measures found.

### **Beneficiaries Performance Measures**

	This Report Period			Cumulative	Actual Total / E	xpected	
	Low	Mod	Total	Low	Mod	Total Low/	Mod%
# of Households	0	0	0	0/1	0/0	0/1	0



### No Other Match Funding Sources Found

#### **Other Funding Sources**

No Other Funding Sources Found Total Other Funding Sources



# (DR2) DR1OR-009-017A Administration - Town of Hagerstown

Activitiy Category:	Activity Status:		
Administration	Completed		
Project Number:	Project Title:		
(DR2) DR1OR-009-017	Town of Hagerstown		
Projected Start Date:	Projected End Date:		
02/25/2010	09/30/2011		
Benefit Type:	Completed Activity Actual Er	nd Date:	
()			
National Objective:	Responsible Organization:		
N/A	Hagerstown, Town of		
Overall	Apr 1 thru Jun 30, 2012	To Date	
Overall Total Projected Budget from All Sources	<b>Apr 1 thru Jun 30, 2012</b> N/A	<b>To Date</b> \$7,500.00	
Total Projected Budget from All Sources	N/A	\$7,500.00	
Total Projected Budget from All Sources Total Budget	N/A \$0.00	\$7,500.00 \$7,500.00	
Total Projected Budget from All Sources Total Budget Total Obligated	N/A \$0.00 \$0.00	\$7,500.00 \$7,500.00 \$7,500.00	
Total Projected Budget from All Sources Total Budget Total Obligated Total Funds Drawdown	N/A \$0.00 \$0.00 \$0.00	\$7,500.00 \$7,500.00 \$7,500.00 \$7,500.00	
Total Projected Budget from All Sources Total Budget Total Obligated Total Funds Drawdown Program Funds Drawdown	N/A \$0.00 \$0.00 \$0.00 \$0.00	\$7,500.00 \$7,500.00 \$7,500.00 \$7,500.00 \$7,500.00	
Total Projected Budget from All Sources Total Budget Total Obligated Total Funds Drawdown Program Funds Drawdown Program Income Drawdown	N/A \$0.00 \$0.00 \$0.00 \$0.00 \$0.00	\$7,500.00 \$7,500.00 \$7,500.00 \$7,500.00 \$7,500.00 \$0.00	
Total Projected Budget from All Sources Total Budget Total Obligated Total Funds Drawdown Program Funds Drawdown Program Income Drawdown Program Income Received	N/A \$0.00 \$0.00 \$0.00 \$0.00 \$0.00 \$0.00	\$7,500.00 \$7,500.00 \$7,500.00 \$7,500.00 \$7,500.00 \$0.00 \$0.00	

#### **Activity Description:**

Administration

#### **Location Description:**

Town of Hagerstown, Wayne County, IN

#### **Activity Progress Narrative:**

### **Accomplishments Performance Measures**

No Accomplishments Performance Measures found.

### **Beneficiaries Performance Measures**



### No Other Match Funding Sources Found

#### **Other Funding Sources**

No Other Funding Sources Found Total Other Funding Sources



# Activitiy Category: Rehabilitation/reconstruction of residential structures **Project Number:** (DR2) DR1OR-009-017

Projected Start Date: 02/25/2010

Benefit Type: Direct ( HouseHold )

#### National Objective: Low/Mod

Activity Status: Completed Project Title: Town of Hagerstown Projected End Date: 09/30/2011 Completed Activity Actual End Date:

#### **Responsible Organization:**

Hagerstown, Town of

Overall	Apr 1 thru Jun 30, 2012	To Date
Total Projected Budget from All Sources	N/A	\$179,486.00
Total Budget	(\$514.00)	\$179,486.00
Total Obligated	\$0.00	\$179,486.00
Total Funds Drawdown	\$0.00	\$179,486.00
Program Funds Drawdown	\$0.00	\$179,486.00
Program Income Drawdown	\$0.00	\$0.00
Program Income Received	\$0.00	\$0.00
Total Funds Expended	\$0.00	\$179,486.00
Match Contributed	\$0.00	\$2,317.50

### **Activity Description:**

Rehabilitation/reconstruction of residential structures

### **Location Description:**

Town of Hagerstown, Wayne County, IN

### **Activity Progress Narrative:**

### **Accomplishments Performance Measures**

	This Report Period	Cumulative Actual Total / Expected
	Total	Total
# of Properties	0	13/17
	This Report Period	Cumulative Actual Total / Expected
	Total	Total
# of Housing Units	0	0/17



### **Beneficiaries Performance Measures**

	т	his Report Peri	od	Cumula	tive Actual Tota	I / Expected	
	Low	Mod	Total	Low	Mod	Total L	ow/Mod%
# of Households	0	0	0	5/17	8/0	13/17	100.00
# Owner Households	0	0	0	5/17	8/0	13/17	100.00

# **Activity Locations**

No Activity Locations found.

# Other Funding Sources Budgeted - Detail

# No Other Match Funding Sources Found

#### **Other Funding Sources**

No Other Funding Sources Found Total Other Funding Sources



# (DR2) DR1OR-009-019A Administration - County of Brown

Activitiy Category:	Activity Status:	
Administration	Completed	
Project Number:	Project Title:	
(DR2) DR1OR-009-019	County of Brown	
Projected Start Date:	Projected End Date:	
04/19/2011	09/30/2011	
Benefit Type: ()	Completed Activity Actual End Date:	
National Objective:	Responsible Organization:	
N/A	Brown County	
Overall	Apr 1 thru Jun 30, 2012	To Date
Overall Total Projected Budget from All Sources	<b>Apr 1 thru Jun 30, 2012</b> N/A	<b>To Date</b> \$23,750.00
Total Projected Budget from All Sources	N/A	\$23,750.00
Total Projected Budget from All Sources Total Budget	N/A (\$5,000.00)	\$23,750.00 \$23,750.00
Total Projected Budget from All Sources Total Budget Total Obligated	N/A (\$5,000.00) (\$5,000.00)	\$23,750.00 \$23,750.00 \$18,750.00
Total Projected Budget from All Sources Total Budget Total Obligated Total Funds Drawdown	N/A (\$5,000.00) (\$5,000.00) \$0.00	\$23,750.00 \$23,750.00 \$18,750.00 \$18,750.00
Total Projected Budget from All Sources Total Budget Total Obligated Total Funds Drawdown Program Funds Drawdown	N/A (\$5,000.00) (\$5,000.00) \$0.00 \$0.00	\$23,750.00 \$23,750.00 \$18,750.00 \$18,750.00 \$18,750.00
Total Projected Budget from All Sources Total Budget Total Obligated Total Funds Drawdown Program Funds Drawdown Program Income Drawdown	N/A (\$5,000.00) (\$5,000.00) \$0.00 \$0.00 \$0.00	\$23,750.00 \$23,750.00 \$18,750.00 \$18,750.00 \$18,750.00 \$0.00
Total Projected Budget from All Sources Total Budget Total Obligated Total Funds Drawdown Program Funds Drawdown Program Income Drawdown Program Income Received	N/A (\$5,000.00) (\$5,000.00) \$0.00 \$0.00 \$0.00 \$0.00 \$0.00	\$23,750.00 \$23,750.00 \$18,750.00 \$18,750.00 \$18,750.00 \$0.00 \$0.00

### **Activity Description:**

Administration

#### **Location Description:**

County of Brown

**Activity Progress Narrative:** 

### **Accomplishments Performance Measures**

No Accomplishments Performance Measures found.

### **Beneficiaries Performance Measures**





### No Other Match Funding Sources Found

#### **Other Funding Sources**

No Other Funding Sources Found Total Other Funding Sources



# (DR2) DR1OR-009-019B **Rehabilitation - County of Brown**

### **Activitiy Category:** Rehabilitation/reconstruction of residential structures **Project Number:**

(DR2) DR1OR-009-019

**Projected Start Date:** 04/19/2010

**Benefit Type:** Direct ( HouseHold )

#### National Objective: Low/Mod

Ove	ral	

Activity Status:
Completed
Project Title:
County of Brown
Projected End Date:
09/30/2011
Completed Activity Actual End Date:

# **Responsible Organization:**

**Brown County** 

Overall	Apr 1 thru Jun 30, 2012	To Date
Total Projected Budget from All Sources	N/A	\$452,053.23
Total Budget	(\$27,946.77)	\$452,053.23
Total Obligated	(\$27,946.77)	\$452,053.23
Total Funds Drawdown	\$0.00	\$452,053.23
Program Funds Drawdown	\$0.00	\$452,053.23
Program Income Drawdown	\$0.00	\$0.00
Program Income Received	\$0.00	\$0.00
Total Funds Expended	\$23,925.85	\$452,053.23
Brown County	\$23,925.85	\$452,053.23
Match Contributed	\$0.00	\$0.00

### **Activity Description:**

Rehabilitation/reconstruction of residential structures

### **Location Description:**

County of Brown

### **Activity Progress Narrative:**

### **Accomplishments Performance Measures**

This Report Period	Cumulative Actual Total / Expected
Total	Total
0	18/19
This Report Period	Cumulative Actual Total / Expected
Total	Total
0	18/19
0	18/19
	Total 0 This Report Period Total 0



## **Beneficiaries Performance Measures**

	This Report Period		Cumula	<b>Cumulative Actual Total / Expected</b>			
	Low	Mod	Total	Low	Mod	Total L	.ow/Mod%
# of Households	0	0	0	10/19	8/0	18/19	100.00
# Owner Households	0	0	0	10/19	8/0	18/19	100.00

### **Activity Locations**

No Activity Locations found.

### **Other Funding Sources Budgeted - Detail**

### No Other Match Funding Sources Found

#### **Other Funding Sources**

No Other Funding Sources Found Total Other Funding Sources



### A192-11-DR2-MOU-001 NHD Datasets

Activitiy Category:	Activity Status:		
Planning	Under Way		
Project Number:	Project Title:		
A192-11-DR2-MOU-001	Local Resolution National Hydro	graphy Datasets	
Projected Start Date:	Projected End Date:		
05/09/2011	12/31/2013		
Benefit Type:	Completed Activity Actual	End Date:	
Area ()			
National Objective:	Responsible Organization:		
N/A	State of Indiana		
Overall	Apr 1 thru Jun 30, 2012	To Date	
Total Projected Budget from All Sources	N/A	\$1,359,000.00	
Total Budget	\$0.00	\$1,359,000.00	
Total Obligated	\$1,359,000.00	\$1,359,000.00	
Total Funds Drawdown	\$78,704.50	\$78,704.50	
Program Funds Drawdown	\$78,704.50	\$78,704.50	
Program Income Drawdown	\$0.00	\$0.00	
Program Income Received	\$0.00	\$0.00	
Total Funds Expended	\$78,704.50	\$78,704.50	
State of Indiana	\$78,704.50	\$78,704.50	
Match Contributed	\$0.00	\$0.00	

**Activity Description:** 

**Location Description:** 

**Activity Progress Narrative:** 

### **Accomplishments Performance Measures**

No Accomplishments Performance Measures found.

### **Beneficiaries Performance Measures**



### No Other Match Funding Sources Found

#### **Other Funding Sources**

No Other Funding Sources Found Total Other Funding Sources



# A192-11-DR2-MOU-002 LiDAR Elevation Mapping

\$600,690.37

\$0.00

Activitiy Category:	Activity Status:		
Planning	Under Way		
Project Number:	Project Title:		
A192-11-DR2-MOU-002	LiDAR Elevation Mapping		
Projected Start Date:	Projected End Date:		
02/23/2011	12/31/2013		
Benefit Type: Area()	Completed Activity Actual End Date:		
National Objective:	Responsible Organization:		
N/A	State of Indiana		
Overall	Apr 1 thru Jun 30, 2012	To Date	
Total Projected Budget from All Sources	N/A	\$3,570,000.00	
Total Budget	\$0.00	\$3,570,000.00	
Total Obligated	\$3,570,000.00	\$3,570,000.00	
Total Funds Drawdown	\$600,690.37	\$600,690.37	
Program Funds Drawdown	\$600,690.37	\$600,690.37	
Program Income Drawdown	\$0.00	\$0.00	
Program Income Received	\$0.00	\$0.00	
	*****		

State of Indiana

Match Contributed

#### **Activity Description:**

#### **Location Description:**

**Activity Progress Narrative:** 

### **Accomplishments Performance Measures**

No Accomplishments Performance Measures found.

### **Beneficiaries Performance Measures**

No Beneficiaries Performance Measures found.

\$600,690.37

\$0.00



## No Other Match Funding Sources Found

#### **Other Funding Sources**

No Other Funding Sources Found Total Other Funding Sources



# A192-11-DR2-MOU-003 RiskMAP Floodplain Mapping

### Activitiy Category: Planning

Project Number: A192-11-DR2-MOU-003

Projected Start Date:

02/14/2011

Benefit Type: Area ( )

National Objective: N/A

### Overall

Total Projected Budget from All Sources
Total Budget
Total Obligated
Total Funds Drawdown
Program Funds Drawdown
Program Income Drawdown
Program Income Received
Total Funds Expended
State of Indiana
Match Contributed

### **Activity Description:**

### **Location Description:**

**Activity Progress Narrative:** 

### **Accomplishments Performance Measures**

No Accomplishments Performance Measures found.

### **Beneficiaries Performance Measures**

No Beneficiaries Performance Measures found.

# Activity Status: Under Way Project Title: RiskMAP Floodplain Mapping Projected End Date: 12/31/2013 Completed Activity Actual End Date:

#### **Responsible Organization:**

State of Indiana

Apr 1 thru Jun 30, 2012	To Date
N/A	\$4,760,965.00
\$0.00	\$4,760,965.00
\$4,760,965.00	\$4,760,965.00
\$476,096.50	\$476,096.50
\$476,096.50	\$476,096.50
\$0.00	\$0.00
\$0.00	\$0.00
\$476,096.50	\$476,096.50
\$476,096.50	\$476,096.50
\$0.00	\$0.00



# No Other Match Funding Sources Found

#### **Other Funding Sources**

No Other Funding Sources Found Total Other Funding Sources





# A192-11-DR2-PSC-002 (a) Lost Rivery Planning Study

# Activitiy Category:

Planning **Project Number:** A192-11-DR2-PSC-007 and 002

# **Projected Start Date:** 03/29/2011

Benefit Type: Area ( )

National Objective: N/A

#### Overall

Total Projected Budget from All Sources
Total Budget
Total Obligated
Total Funds Drawdown
Program Funds Drawdown
Program Income Drawdown
Program Income Received
Total Funds Expended
State of Indiana
Match Contributed

Activity Status: Under Way Project Title: Lost River Watershed Study Projected End Date: 12/31/2014 Completed Activity Actual End Date:

#### **Responsible Organization:**

State of Indiana

Apr 1 thru Jun 30, 2012	To Date
N/A	\$290,000.00
\$0.00	\$290,000.00
\$0.00	\$290,000.00
\$24,055.75	\$168,111.50
\$24,055.75	\$168,111.50
\$0.00	\$0.00
\$0.00	\$0.00
\$24,055.75	\$168,111.50
\$24,055.75	\$168,111.50
\$0.00	\$0.00

## **Activity Description:**

## **Location Description:**

**Activity Progress Narrative:** 

## **Accomplishments Performance Measures**

No Accomplishments Performance Measures found.

## **Beneficiaries Performance Measures**



# No Other Match Funding Sources Found

#### **Other Funding Sources**

No Other Funding Sources Found Total Other Funding Sources



# A192-11-DR2-PSC-002 (b) Flood Inundation Mapping

## Activitiy Category:

Planning **Project Number:** A192-DR2-PSC-002 and 005

# Projected Start Date: 05/09/2011

Benefit Type: Area ( )

National Objective: N/A

## Overall

Total Projected Budget from All Sources
Total Budget
Total Obligated
Total Funds Drawdown
Program Funds Drawdown
Program Income Drawdown
Program Income Received
Total Funds Expended
State of Indiana
Match Contributed

## **Activity Description:**

## **Location Description:**

**Activity Progress Narrative:** 

## **Accomplishments Performance Measures**

No Accomplishments Performance Measures found.

## **Beneficiaries Performance Measures**

No Beneficiaries Performance Measures found.

Activity Status:
Under Way
Project Title:
Flood Inundation Mapping
Projected End Date:
02/28/2014
Completed Activity Actual End Date:

#### **Responsible Organization:**

State of Indiana

Apr 1 thru Jun 30, 2012	To Date
N/A	\$1,250,000.00
\$0.00	\$1,250,000.00
\$0.00	\$1,250,000.00
\$155,930.25	\$444,860.50
\$155,930.25	\$444,860.50
\$0.00	\$0.00
\$0.00	\$0.00
\$155,930.25	\$444,860.50
\$155,930.25	\$444,860.50
\$0.00	\$0.00



# No Other Match Funding Sources Found

#### **Other Funding Sources**

No Other Funding Sources Found Total Other Funding Sources



# A192-11-DR2-PSC-002 (c) Fluvial Erosion Hazard Mapping

#### Activitiy Category:

Planning **Project Number:** A192-DR2-PSC-002 and 003

# Projected Start Date: 03/29/2011

Benefit Type: Area ( )

National Objective: N/A

#### Overall

Total Projected Budget from All Sources
Total Budget
Total Obligated
Total Funds Drawdown
Program Funds Drawdown
Program Income Drawdown
Program Income Received
Total Funds Expended
State of Indiana
Match Contributed

## **Activity Description:**

## **Location Description:**

**Activity Progress Narrative:** 

## **Accomplishments Performance Measures**

No Accomplishments Performance Measures found.

## **Beneficiaries Performance Measures**

No Beneficiaries Performance Measures found.

Activity Status:
Under Way
Project Title:
Fluvial Erosian Hazard Mapping
Projected End Date:
12/31/2013
Completed Activity Actual End Date:

#### **Responsible Organization:**

State of Indiana

Apr 1 thru Jun 30, 2012	To Date
N/A	\$770,000.00
\$0.00	\$770,000.00
\$0.00	\$770,000.00
\$67,375.00	\$233,491.00
\$67,375.00	\$233,491.00
\$0.00	\$0.00
\$0.00	\$0.00
\$67,375.00	\$233,491.00
\$67,375.00	\$233,491.00
\$0.00	\$0.00



# No Other Match Funding Sources Found

#### **Other Funding Sources**

No Other Funding Sources Found Total Other Funding Sources



# A192-11-DR2-PSC-003 Fluvial Erosion Hazard Mapping

Activitiy Category:	Activity Status:
Planning	Under Way
Project Number:	Project Title:
A192-DR2-PSC-002 and 003	Fluvial Erosian Hazard Mapping
Projected Start Date:	Projected End Date:
03/29/2011	12/31/2013
<b>Benefit Type:</b> Area()	Completed Activity Actual End Date:
National Objective:	Responsible Organization:
N/A	State of Indiana

#### **To Date Overall** Apr 1 thru Jun 30, 2012 **Total Projected Budget from All Sources** N/A \$891,685.00 **Total Budget** \$0.00 \$891,685.00 **Total Obligated** \$0.00 \$891,685.00 **Total Funds Drawdown** \$99,815.73 \$385,397.36 **Program Funds Drawdown** \$99,815.73 \$385,397.36 **Program Income Drawdown** \$0.00 \$0.00 **Program Income Received** \$0.00 \$0.00 **Total Funds Expended** \$99,815.73 \$385,397.36 State of Indiana \$99,815.73 \$385,397.36 **Match Contributed** \$0.00 \$0.00

## **Activity Description:**

## **Location Description:**

**Activity Progress Narrative:** 

## **Accomplishments Performance Measures**

No Accomplishments Performance Measures found.

## **Beneficiaries Performance Measures**

No Beneficiaries Performance Measures found.

80



# No Other Match Funding Sources Found

#### **Other Funding Sources**

No Other Funding Sources Found Total Other Funding Sources



# A192-11-DR2-PSC-005 Flood Inundation Mapping

Activitiy Category:	Activity Status:		
Planning	Under Way		
Project Number:	Project Title:		
A192-DR2-PSC-002 and 005	Flood Inundation Mapping		
Projected Start Date:	Projected End Date:		
05/09/2011	02/28/2014		
Benefit Type: Area()	Completed Activity Actual End Date:		
National Objective:	Responsible Organization:		
N/A	State of Indiana		
Overall	Apr 1 thru Jun 30, 2012	To Date	
Total Projected Budget from All Sources	N/A	\$200,000.00	
Total Budget	\$0.00	\$200,000.00	
Total Obligated	\$0.00	\$200,000.00	
Total Funds Drawdown	\$486.04	\$9,364.77	
Program Funds Drawdown	\$486.04	\$9,364.77	
Program Income Drawdown	\$0.00	\$0.00	
Program Income Received	\$0.00	\$0.00	
Total Funds Expended	\$486.04	\$9,364.77	
State of Indiana	\$486.04	\$9,364.77	
Match Contributed	\$0.00	\$0.00	

**Activity Description:** 

## **Location Description:**

**Activity Progress Narrative:** 

## **Accomplishments Performance Measures**

No Accomplishments Performance Measures found.

## **Beneficiaries Performance Measures**



# No Other Match Funding Sources Found

#### **Other Funding Sources**

No Other Funding Sources Found Total Other Funding Sources



DR2-09-223A Administration

Activitiy Category:	Activity Status:		
Administration	Planned		
Project Number:	Project Title:		
DR2-09-223	Knox County		
Projected Start Date:	Projected End Date:		
06/15/2012	12/31/2014		
Benefit Type:	Completed Activity Actual End Date:		
National Objective:	Responsible Organization:		
N/A	Knox County		
Overall	Apr 1 thru Jun 30, 2012	To Date	
Total Projected Budget from All Sources	N/A	\$36,750.00	
Total Budget	\$36,750.00	\$36,750.00	
Total Obligated	\$0.00	\$0.00	
Total Funds Drawdown	\$0.00	\$0.00	
Program Funds Drawdown	\$0.00	\$0.00	
Program Income Drawdown	\$0.00	\$0.00	
Program Income Received	\$0.00	\$0.00	
Total Funds Expended	\$0.00	\$0.00	
•			
Knox County	\$0.00	\$0.00	

#### **Activity Description:**

Local administration of a special economic activity.

#### **Location Description:**

111 North 7th St. Suite #5 Vincennes, IN 47591

#### **Activity Progress Narrative:**

Grant administration is ongoing.

## **Accomplishments Performance Measures**

#### No Accomplishments Performance Measures found.

#### **Beneficiaries Performance Measures**



Activity Locations					
Address	City	County	State	Zip	Status / Accept
			Indiana	-	Not Validated / N
Other Funding Sources Budgeted - Detail No Other Match Funding Sources Found					
Other Funding Sources					Amount
No Other Funding Sources Found					
Total Other Funding Sources					



DR2-09-223B **Economic Development** 

#### **Activitiy Category:**

#### Econ. development or recovery activity that creates/retains jobs

**Project Number:** 

DR2-09-223

**Projected Start Date:** 

06/15/2012

**Benefit Type:** Direct (Person)

#### National Objective: Low/Mod

Activity Status:
Planned
Project Title:

**Projected End Date:** 

12/31/2014

#### **Completed Activity Actual End Date:**

#### **Responsible Organization:**

Knox County

Overall	Apr 1 thru Jun 30, 2012	To Date
Total Projected Budget from All Sources	N/A	\$1,463,250.00
Total Budget	\$1,463,250.00	\$1,463,250.00
Total Obligated	\$0.00	\$0.00
Total Funds Drawdown	\$0.00	\$0.00
Program Funds Drawdown	\$0.00	\$0.00
Program Income Drawdown	\$0.00	\$0.00
Program Income Received	\$0.00	\$0.00
Total Funds Expended	\$0.00	\$0.00
Match Contributed	\$0.00	\$0.00

## **Activity Description:**

Grantee will us funds to assist a for profit corporation in purchasing capital equipment and creating 300 jobs.

## **Location Description:**

Farbest Foods, Inc. 4689 South 400 West PO Box 480 Huntingburg, IN 47542-0480

## **Activity Progress Narrative:**

## **Accomplishments Performance Measures**

## No Accomplishments Performance Measures found.

Community Development Systems



## **Beneficiaries Performance Measures**

No Beneficiaries Performance Measures found.

## **Activity Locations**

No Activity Locations found.

## **Other Funding Sources Budgeted - Detail**

No Other Match Funding Sources Found

#### Other Funding Sources No Other Funding Sources Found Total Other Funding Sources



## DR2-09-Admin-A State Admin

Activitiv Cotonomy	A ativity Status	
Activitiy Category:	Activity Status:	
Administration	Under Way	
Project Number:	Project Title:	
DR2-09-Admin	State Admin	
Projected Start Date:	Projected End Date:	
02/01/2009	12/31/2012	
Benefit Type:	Completed Activity Actual End Date:	
()		
National Objective:	Responsible Organization:	
N/A	State of Indiana	
Overall	Apr 1 thru Jun 30, 2012	To Date
Overall Total Projected Budget from All Sources	<b>Apr 1 thru Jun 30, 2012</b> N/A	<b>To Date</b> \$6,547,195.00
Total Projected Budget from All Sources	N/A	\$6,547,195.00
Total Projected Budget from All Sources Total Budget	N/A \$0.00	\$6,547,195.00 \$6,547,195.00
Total Projected Budget from All Sources Total Budget Total Obligated	N/A \$0.00 \$0.00	\$6,547,195.00 \$6,547,195.00 \$6,547,195.00
Total Projected Budget from All Sources Total Budget Total Obligated Total Funds Drawdown	N/A \$0.00 \$0.00 \$95,693.54	\$6,547,195.00 \$6,547,195.00 \$6,547,195.00 \$875,754.82
Total Projected Budget from All Sources Total Budget Total Obligated Total Funds Drawdown Program Funds Drawdown	N/A \$0.00 \$95,693.54 \$95,693.54	\$6,547,195.00 \$6,547,195.00 \$6,547,195.00 \$875,754.82 \$875,754.82
Total Projected Budget from All Sources Total Budget Total Obligated Total Funds Drawdown Program Funds Drawdown Program Income Drawdown	N/A \$0.00 \$95,693.54 \$95,693.54 \$0.00	\$6,547,195.00 \$6,547,195.00 \$6,547,195.00 \$875,754.82 \$875,754.82 \$0.00
Total Projected Budget from All Sources Total Budget Total Obligated Total Funds Drawdown Program Funds Drawdown Program Income Drawdown Program Income Received	N/A \$0.00 \$95,693.54 \$95,693.54 \$0.00 \$0.00	\$6,547,195.00 \$6,547,195.00 \$6,547,195.00 \$875,754.82 \$875,754.82 \$0.00 \$0.00

#### **Activity Description:**

General State Admin

#### **Location Description:**

State of Indiana

**Activity Progress Narrative:** 

## **Accomplishments Performance Measures**

No Accomplishments Performance Measures found.

## **Beneficiaries Performance Measures**



# No Other Match Funding Sources Found

#### **Other Funding Sources**

No Other Funding Sources Found Total Other Funding Sources



## DR2-09-Admin-B IHCDA Admin

Activitiy Category:	Activity Status:	
Administration	Under Way	
Project Number:	Project Title:	
DR2-09-Admin	State Admin	
Projected Start Date:	Projected End Date:	
02/01/2009	12/31/2012	
Benefit Type:	Completed Activity Actual End Date:	
National Objective:	<b>Responsible Organization:</b>	
N/A	State of Indiana	
Overall	Apr 1 thru Jun 30, 2012	To Date
Total Projected Budget from All Sources	N/A	\$620,957.00
Total Projected Budget nom All Sources	IN/A	φ020,007.00
Total Budget	\$0.00	\$620,957.00
Total Budget	\$0.00	\$620,957.00
Total Budget Total Obligated	\$0.00 \$0.00	\$620,957.00 \$620,957.00
Total Budget Total Obligated Total Funds Drawdown	\$0.00 \$0.00 \$297,473.37	\$620,957.00 \$620,957.00 \$600,963.12
Total Budget Total Obligated Total Funds Drawdown Program Funds Drawdown	\$0.00 \$0.00 \$297,473.37 \$297,473.37	\$620,957.00 \$620,957.00 \$600,963.12 \$600,963.12
Total Budget Total Obligated Total Funds Drawdown Program Funds Drawdown Program Income Drawdown	\$0.00 \$0.00 \$297,473.37 \$297,473.37 \$0.00	\$620,957.00 \$620,957.00 \$600,963.12 \$600,963.12 \$0.00
Total Budget Total Obligated Total Funds Drawdown Program Funds Drawdown Program Income Drawdown Program Income Received	\$0.00 \$0.00 \$297,473.37 \$297,473.37 \$0.00 \$0.00	\$620,957.00 \$620,957.00 \$600,963.12 \$600,963.12 \$0.00 \$0.00

#### **Activity Description:**

IHCDA Disaster 2 Admin

### **Location Description:**

State of Indiana

**Activity Progress Narrative:** 

## **Accomplishments Performance Measures**

No Accomplishments Performance Measures found.

## **Beneficiaries Performance Measures**



# No Other Match Funding Sources Found

#### **Other Funding Sources**

No Other Funding Sources Found Total Other Funding Sources



# DR2-DL-09-123A Dam/Flood/Drainage

Activitiy Category:	Activity Status:	
Dike/dam/stream-river bank repairs	Under Way	
Project Number:	Project Title:	
DR2-09-123	Fulton County	
Projected Start Date:	Projected End Date:	
08/05/2010	02/28/2012	
Benefit Type:	Completed Activity Actual End Date:	
Area ( )		
National Objective:	Responsible Organization:	
Low/Mod	Fulton County	
Overall	Apr 1 thru Jun 30, 2012	To Date
Overall Total Projected Budget from All Sources	<b>Apr 1 thru Jun 30, 2012</b> N/A	<b>To Date</b> \$1,452,048.00
- · · · · · ·		
Total Projected Budget from All Sources	N/A	\$1,452,048.00
Total Projected Budget from All Sources Total Budget	N/A \$0.00	\$1,452,048.00 \$1,452,048.00
Total Projected Budget from All Sources Total Budget Total Obligated	N/A \$0.00 \$0.00	\$1,452,048.00 \$1,452,048.00 \$1,452,048.00
Total Projected Budget from All Sources Total Budget Total Obligated Total Funds Drawdown	N/A \$0.00 \$0.00 \$0.00	\$1,452,048.00 \$1,452,048.00 \$1,452,048.00 \$1,004,563.63
Total Projected Budget from All Sources Total Budget Total Obligated Total Funds Drawdown Program Funds Drawdown	N/A \$0.00 \$0.00 \$0.00 \$0.00	\$1,452,048.00 \$1,452,048.00 \$1,452,048.00 \$1,004,563.63 \$1,004,563.63
Total Projected Budget from All Sources Total Budget Total Obligated Total Funds Drawdown Program Funds Drawdown Program Income Drawdown	N/A \$0.00 \$0.00 \$0.00 \$0.00 \$0.00	\$1,452,048.00 \$1,452,048.00 \$1,452,048.00 \$1,004,563.63 \$1,004,563.63 \$0.00
Total Projected Budget from All Sources Total Budget Total Obligated Total Funds Drawdown Program Funds Drawdown Program Income Drawdown Program Income Received	N/A \$0.00 \$0.00 \$0.00 \$0.00 \$0.00 \$0.00	\$1,452,048.00 \$1,452,048.00 \$1,452,048.00 \$1,004,563.63 \$1,004,563.63 \$0.00 \$0.00

#### **Activity Description:**

Mt. Zion Mill Pond Dam will be replaced and the road that passes over it will be separated from the dam using Department of Transportation funds. A sheet pile wall will generally replace the existing earth dam and concrete spillway and retain the right side of the approach embankment. The downstream channel will be lined with concrete and the existing spillway will be completely removed. There will be 400 LF of toe drain with 8" filters. These improvements will contribute to the overall recovery of the disaster affected community.

## **Location Description:**

Mt. Zion Dam In Fulton County, Indiana

#### **Activity Progress Narrative:**

Dam construction is 90% complete. Engineer has yet to sign off on the project and request last draw.

## **Accomplishments Performance Measures**

	This Report Period	<b>Cumulative Actual Total / Expected</b>
	Total	Total
Activity funds eligible for DREF (Ike	0	0/943831





## **Beneficiaries Performance Measures**

Activity Locations					
Address	City	County	State	Zip	Status / Accept
			Indiana	-	Not Validated / N
Other Funding Sources Budgete No Other Match Funding Sources I					
Other Funding Sources					Amount
No Other Funding Sources Found					
Total Other Funding Sources					



**Grantee Activity Number:** DR2-DL-09-125A **Activity Title:** Dam **Activitiy Category: Activity Status:** Dike/dam/stream-river bank repairs Completed **Project Title: Project Number:** DR2-09-125 La Porte County **Projected End Date: Projected Start Date:** 08/06/2010 02/28/2013 **Completed Activity Actual End Date: Benefit Type:** Area () **Responsible Organization:** National Objective: **Urgent Need** La Porte County **Overall** Apr 1 thru Jun 30, 2012 To Date **Total Projected Budget from All Sources** \$95,978.00 N/A **Total Budget** \$0.00 \$95,978.00 **Total Obligated** \$0.00 \$95,978.00 **Total Funds Drawdown** \$0.00 \$95,978.00 **Program Funds Drawdown** \$0.00 \$95,978.00 **Program Income Drawdown** \$0.00 \$0.00 **Program Income Received** \$0.00 \$0.00 **Total Funds Expended** \$0.00 \$95,978.00 \$0.00 \$95,978.00 La Porte County Match Contributed \$0.00 \$0.00

#### **Activity Description:**

The project is the rehabilitation of Mill Pond Dam in Union Mills, Indiana. The project will include the installation and hydraulic grouting of one 58 linear foot/54 inch diameter high density polyethlene (HDPE) pipe sleeve and the addition of a 58 linear foot/24 inch diameter culvert.

#### **Location Description:**

Mill Pond Dam in Union Mills, Indiana in Noble Township in south central La Porte County

#### **Activity Progress Narrative:**

Activity is complete and has been closed and monitored for compliance.

#### **Accomplishments Performance Measures**

	This Report Period	Cumulative Actual Total / Expected
	Total	Total
Activity funds eligible for DREF (Ike	0	0/7200



## **Beneficiaries Performance Measures**

No Beneficiaries Performance Measures found.

## **Activity Locations**

No Activity Locations found.

## **Other Funding Sources Budgeted - Detail**

No Other Match Funding Sources Found

#### Other Funding Sources No Other Funding Sources Found Total Other Funding Sources



DR2-DL-09-126A Local Admin

Activitiy Category:	Activity Status:	
Administration	Under Way	
Project Number:	Project Title:	
DR2-09-126	Chrisney, Town of	
Projected Start Date:	Projected End Date:	
08/06/2010	03/31/2012	
Benefit Type:	Completed Activity Actual End Date:	
()		
National Objective:	Responsible Organization:	
N/A	Chrisney, Town of	
Overall	Apr 1 thru Jun 30. 2012	To Date
Overall Total Projected Budget from All Sources	<b>Apr 1 thru Jun 30, 2012</b> N/A	<b>To Date</b> \$29,000.00
Total Projected Budget from All Sources	N/A	\$29,000.00
Total Projected Budget from All Sources Total Budget	N/A \$0.00	\$29,000.00 \$29,000.00
Total Projected Budget from All Sources Total Budget Total Obligated	N/A \$0.00 \$0.00	\$29,000.00 \$29,000.00 \$29,000.00
Total Projected Budget from All Sources Total Budget Total Obligated Total Funds Drawdown	N/A \$0.00 \$0.00 \$1,600.00	\$29,000.00 \$29,000.00 \$29,000.00 \$29,000.00
Total Projected Budget from All Sources Total Budget Total Obligated Total Funds Drawdown Program Funds Drawdown	N/A \$0.00 \$0.00 \$1,600.00 \$1,600.00	\$29,000.00 \$29,000.00 \$29,000.00 \$29,000.00 \$29,000.00
Total Projected Budget from All Sources Total Budget Total Obligated Total Funds Drawdown Program Funds Drawdown Program Income Drawdown	N/A \$0.00 \$0.00 \$1,600.00 \$1,600.00 \$0.00	\$29,000.00 \$29,000.00 \$29,000.00 \$29,000.00 \$29,000.00 \$0.00
Total Projected Budget from All Sources Total Budget Total Obligated Total Funds Drawdown Program Funds Drawdown Program Income Drawdown Program Income Received	N/A \$0.00 \$0.00 \$1,600.00 \$1,600.00 \$0.00 \$0.00	\$29,000.00 \$29,000.00 \$29,000.00 \$29,000.00 \$29,000.00 \$0.00 \$0.00

#### **Activity Description:**

Local Admin for project

#### **Location Description:**

22 E. Chestnut

#### **Activity Progress Narrative:**

Grant administration is ongoing.

## **Accomplishments Performance Measures**

No Accomplishments Performance Measures found.

## **Beneficiaries Performance Measures**



# No Other Match Funding Sources Found

#### **Other Funding Sources**

No Other Funding Sources Found Total Other Funding Sources



Activitiy Category:	Activity Status:	
Dike/dam/stream-river bank repairs	Under Way	
Project Number:	Project Title:	
DR2-09-126	Chrisney, Town of	
Projected Start Date:	Projected End Date:	
08/06/2010	03/31/2012	
Benefit Type: Area ( )	Completed Activity Actual End Date:	
National Objective:	Responsible Organization:	
Low/Mod	Chrisney, Town of	
Overall	Apr 1 thru Jun 30, 2012	To Date
Total Projected Budget from All Sources	N/A	\$830,000.00
Total Budget	\$0.00	\$830,000.00
Total Obligated	\$0.00	\$830,000.00
Total Funds Drawdown	\$375,530.69	\$760,242.68
Program Funds Drawdown	\$375,530.69	\$760,242.68
Program Income Drawdown	\$0.00	\$0.00
Program Income Received	\$0.00	\$0.00
Total Funds Expended	\$375,530.69	\$760,242.68
Chrisney, Town of	\$375,530.69	\$760,242.68
Match Contributed	\$0.00	\$0.00

#### **Activity Description:**

Grant funds will be used to improve the Chrisney Lake Dam. 2008 flooding events caused increased erosion to the enbankments and spillway. Improvements will consist of re-grading and re-compacting of the sloughing and eroded upstream enbankment using engineered fill, work on the primary spillway and a new toe drain. These improvements are necessary for the long term recovery of the Town.

#### **Location Description:**

Chrisney Indiana

#### **Activity Progress Narrative:**

Construction is complete. Final punch-list items nearing compelteino, and final work to meet reuirements of permit are nearing completion.

#### **Accomplishments Performance Measures**

	This Report Period	Cumulative Actual Total / Expected
	Total	Total
# of Linear feet of Public Improvement	0	0/700
Activity funds eligible for DREF (Ike	0	0/830000



## **Beneficiaries Performance Measures**

No Beneficiaries Performance Measures found.

## **Activity Locations**

No Activity Locations found.

# **Other Funding Sources Budgeted - Detail**

# No Other Match Funding Sources Found

Other Funding Sources No Other Funding Sources Found Total Other Funding Sources



Activitiy Category:	Activity Status:	
Acquisition - general	Under Way	
Project Number:	Project Title:	
DR2-09-126	Chrisney, Town of	
Projected Start Date:	Projected End Date:	
08/06/2010	03/31/2012	
Benefit Type: Direct ( HouseHold )	Completed Activity Actual	End Date:
National Objective:	Responsible Organization:	
Low/Mod	Chrisney, Town of	
Overall	Apr 1 thru Jun 30, 2012	To Date
Total Projected Budget from All Sources	N/A	\$13,600.00
Total Budget	\$0.00	\$13,600.00
Total Obligated	\$0.00	\$13,600.00
Total Funds Drawdown	\$0.00	\$13,600.00
Dreaman Funda Dreudaum	\$0.00	\$13,600.00
Program Funds Drawdown	φ <b>0.00</b>	
Program Funds Drawdown Program Income Drawdown	\$0.00	\$0.00
-	• · · · ·	\$0.00 \$0.00
Program Income Drawdown	\$0.00	<b>+</b>

#### **Activity Description:**

Grant funds will be used to improve the Chrisney Lake Dam. 2008 flooding events caused increased erosion to the enbankments and spillway. Land acquisition is necessary for improvements that will consist of re-grading and re-compacting of the sloughing and eroded upstream enbankment using engineered fill, work on the primary spillway and a new toe drain. These improvements are necessary for the long term recovery of the Town.

#### **Location Description:**

Chrisney Indiana

#### **Activity Progress Narrative:**

## **Accomplishments Performance Measures**

No Accomplishments Performance Measures found.

#### **Beneficiaries Performance Measures**

	This Report Period			Cumulative Actual Total / Expected		ted
Lo	w I	Mod	Total	Low	Mod	Total Low/Mod%
		100				



# of Households	0	0	0	0/0	0/130	0/221	0
Activity Locations No Activity Locations found.							
Other Funding Sources B	udgeted -	Detail					
No Other Match Funding Sou	urces Four	nd					

#### **Other Funding Sources**

No Other Funding Sources Found Total Other Funding Sources



Activitiy Category:	Activity Status:	
Dike/dam/stream-river bank repairs	Under Way	
Project Number:	Project Title:	
DR2-09-131	Evansville	
Projected Start Date:	Projected End Date:	
08/30/2010	03/31/2013	
Benefit Type:	Completed Activity Actual End Date:	
Area()		
National Objective:	Responsible Organization:	
Low/Mod	Evansville, City of	
Overall	Apr 1 thru, Jun 30, 2012	To Date
Overall Total Projected Budget from All Sources	<b>Apr 1 thru Jun 30, 2012</b> N/A	<b>To Date</b> \$1,601,250.00
Total Projected Budget from All Sources	N/A	\$1,601,250.00
Total Projected Budget from All Sources Total Budget	N/A \$0.00	\$1,601,250.00 \$1,601,250.00
Total Projected Budget from All Sources Total Budget Total Obligated	N/A \$0.00 \$0.00	\$1,601,250.00 \$1,601,250.00 \$1,601,250.00
Total Projected Budget from All Sources Total Budget Total Obligated Total Funds Drawdown	N/A \$0.00 \$0.00 \$133,194.32	\$1,601,250.00 \$1,601,250.00 \$1,601,250.00 \$460,725.92
Total Projected Budget from All Sources Total Budget Total Obligated Total Funds Drawdown Program Funds Drawdown	N/A \$0.00 \$0.00 \$133,194.32 \$133,194.32	\$1,601,250.00 \$1,601,250.00 \$1,601,250.00 \$460,725.92 \$460,725.92
Total Projected Budget from All Sources Total Budget Total Obligated Total Funds Drawdown Program Funds Drawdown Program Income Drawdown	N/A \$0.00 \$0.00 \$133,194.32 \$133,194.32 \$0.00	\$1,601,250.00 \$1,601,250.00 \$1,601,250.00 \$460,725.92 \$460,725.92 \$0.00
Total Projected Budget from All Sources Total Budget Total Obligated Total Funds Drawdown Program Funds Drawdown Program Income Drawdown Program Income Received	N/A \$0.00 \$133,194.32 \$133,194.32 \$0.00 \$0.00	\$1,601,250.00 \$1,601,250.00 \$1,601,250.00 \$460,725.92 \$460,725.92 \$0.00 \$0.00

#### **Activity Description:**

The levee system helps protect the residents of the City of Evansville and Vanderburgh County from devastating floods. The proposed project includes improvements to the Ohio River Levee and will focus on alleviating the toe erosion occurring in the lower portion of the levee due to wave wash when the water level and winds are high. Other major components of the improvements include; re-grading the levee to return the slope to 3H:1V ratio, reseeding for erosion control, revetment toe protection, and the installation of riprap at the upstream and downstream ends and at a minimum of one foot vertically on the levee slope above the wave wash area.

#### **Location Description:**

City of Evansville, Vanderburgh County, Indiana Pigeon and Knight Townships Tracts/Block groups 0600/01,02,03;0800/01,02,03;1000/01,02,03,04,05; 1100/01,02,03,04; 1200/01,02; 1300/01,02,03; 1400/01; 1500/01,02,03; 1700/01,02;1800/01.

#### **Activity Progress Narrative:**

#### **Accomplishments Performance Measures**

	This Report Period	<b>Cumulative Actual Total / Expected</b>
	Total	Total
# of Linear feet of Public Improvement	0	0/7000



## **Beneficiaries Performance Measures**

No Beneficiaries Performance Measures found.

## **Activity Locations**

No Activity Locations found.

# **Other Funding Sources Budgeted - Detail**

## No Other Match Funding Sources Found

Other Funding Sources No Other Funding Sources Found Total Other Funding Sources



## DR2-DL-09-131B Administration

Activitiy Category:	Activity Status:	
Administration	Under Way	
Project Number:	Project Title:	
DR2-09-131	Evansville	
Projected Start Date:	Projected End Date:	
09/09/2010	09/30/2013	
Benefit Type:	Completed Activity Actual End Date:	
()		
National Objective:	Responsible Organization:	
N/A	Evansville, City of	
Overall	Apr 1 thru Jun 30, 2012	To Date
Overall Total Projected Budget from All Sources	<b>Apr 1 thru Jun 30, 2012</b> N/A	<b>To Date</b> \$53,750.00
Total Projected Budget from All Sources	N/A	\$53,750.00
Total Projected Budget from All Sources Total Budget	N/A \$0.00	\$53,750.00 \$53,750.00
Total Projected Budget from All Sources Total Budget Total Obligated	N/A \$0.00 \$0.00	\$53,750.00 \$53,750.00 \$53,750.00
Total Projected Budget from All Sources Total Budget Total Obligated Total Funds Drawdown	N/A \$0.00 \$0.00 \$16,000.00	\$53,750.00 \$53,750.00 \$53,750.00 \$49,740.00
Total Projected Budget from All Sources Total Budget Total Obligated Total Funds Drawdown Program Funds Drawdown	N/A \$0.00 \$0.00 \$16,000.00 \$16,000.00	\$53,750.00 \$53,750.00 \$53,750.00 \$49,740.00 \$49,740.00
Total Projected Budget from All Sources Total Budget Total Obligated Total Funds Drawdown Program Funds Drawdown Program Income Drawdown	N/A \$0.00 \$16,000.00 \$16,000.00 \$0.00	\$53,750.00 \$53,750.00 \$53,750.00 \$49,740.00 \$49,740.00 \$0.00
Total Projected Budget from All Sources Total Budget Total Obligated Total Funds Drawdown Program Funds Drawdown Program Income Drawdown Program Income Received	N/A \$0.00 \$0.00 \$16,000.00 \$16,000.00 \$0.00 \$0.00	\$53,750.00 \$53,750.00 \$53,750.00 \$49,740.00 \$49,740.00 \$0.00 \$0.00

#### **Activity Description:**

local administration of a levee restoration project.

#### **Location Description:**

One N.W. Martin Luther King Jr. Blvd. Evansville, IN 47708

#### **Activity Progress Narrative:**

Close to 70% complete at the end of June. The biggest problem they are having is getting the grass to germinate and seed because of the drought. Construction is estimated to be complete by end of July 2012. May need to reseed in fall.

## **Accomplishments Performance Measures**

No Accomplishments Performance Measures found.

## **Beneficiaries Performance Measures**



# No Other Match Funding Sources Found

#### **Other Funding Sources**

No Other Funding Sources Found Total Other Funding Sources



DR2-D	L-09-136A
dam re	storation

Activitiy Category:	Activity Status:	
Dike/dam/stream-river bank repairs	Under Way	
Project Number:	Project Title:	
DR2-09-136	Hobart	
Projected Start Date:	Projected End Date:	
09/15/2010	09/30/2012	
Benefit Type: Area()	Completed Activity Actual	End Date:
National Objective:	Responsible Organization:	
Urgent Need	Hobart, City of	
Overall	Apr 1 thru Jun 30, 2012	To Date
e voran		
Total Projected Budget from All Sources	N/A	\$1,827,440.00
		\$1,827,440.00 \$1,827,440.00
Total Projected Budget from All Sources	N/A	
Total Projected Budget from All Sources Total Budget	N/A \$0.00	\$1,827,440.00
Total Projected Budget from All Sources Total Budget Total Obligated	N/A \$0.00 \$103,175.00	\$1,827,440.00 \$1,827,440.00
Total Projected Budget from All Sources Total Budget Total Obligated Total Funds Drawdown	N/A \$0.00 \$103,175.00 \$134,204.00	\$1,827,440.00 \$1,827,440.00 \$1,819,167.85
Total Projected Budget from All Sources Total Budget Total Obligated Total Funds Drawdown Program Funds Drawdown	N/A \$0.00 \$103,175.00 \$134,204.00 \$134,204.00	\$1,827,440.00 \$1,827,440.00 \$1,819,167.85 \$1,819,167.85
Total Projected Budget from All Sources Total Budget Total Obligated Total Funds Drawdown Program Funds Drawdown Program Income Drawdown	N/A \$0.00 \$103,175.00 \$134,204.00 \$134,204.00 \$0.00	\$1,827,440.00 \$1,827,440.00 \$1,819,167.85 \$1,819,167.85 \$0.00
Total Projected Budget from All Sources Total Budget Total Obligated Total Funds Drawdown Program Funds Drawdown Program Income Drawdown Program Income Received	N/A \$0.00 \$103,175.00 \$134,204.00 \$134,204.00 \$0.00 \$0.00	\$1,827,440.00 \$1,827,440.00 \$1,819,167.85 \$1,819,167.85 \$0.00 \$0.00

#### **Activity Description:**

The project will restore and reconstruct the Lake George dam located on the Deep River in the City of Hobart, Indiana. The dam suffered extensive damage in 2008. The proposed improvements to the dam include: restoration of all deteriorated concrete in the spillway wingwalls, sidewall and concrete piers, reconstruction of the upstream and downstream embankment slopes, installation of a uger-cast piles along the toes of the downstream embankment slope, installation of a toe drain at the toe of the downstream embankment, installation of articulated concrete block overtopping protection on the crest and downstream slope, turf reinforcement, riprap and a floating barrier safety cable system. These improvements will bring the dam up to the Indiana Department of Natural Resources requirements.

#### **Location Description:**

located on the Deep River in Hobart, Indiana Census Tract/Block Groups: 418/05; 419/1,2,3,4; 420/1,2,3,4,5; 421/1,2,3,4,5; 422/1,2,3,4,5,6; 423/2

#### **Activity Progress Narrative:**

Construction is nearing completion. Closeout expected in 3rd quarter of 2012.

#### **Accomplishments Performance Measures**

	This Report Period	Cumulative Actual Total / Expected
	Total	Total
Activity funds eligible for DREF (Ike	0	0/1482450



## **Beneficiaries Performance Measures**

No Beneficiaries Performance Measures found.

## **Activity Locations**

No Activity Locations found.

# **Other Funding Sources Budgeted - Detail**

## No Other Match Funding Sources Found

Other Funding Sources No Other Funding Sources Found Total Other Funding Sources



Activitiy Category:	Activity Status:	
Administration	Planned	
Project Number:	Project Title:	
DR2-09-179	Warrick County	
Projected Start Date:	Projected End Date:	
12/07/2010	01/31/2013	
Benefit Type:	Completed Activity Actual	End Date:
National Objective:	Responsible Organization:	
N/A	Warrick County	
Overall	Apr 1 thru Jun 30, 2012	To Date
Total Projected Budget from All Sources	N/A	\$35,750.00
Total Budget	\$0.00	\$35,750.00
Total Obligated	\$0.00	\$0.00
Total Funds Drawdown	\$0.00	\$0.00
Program Funds Drawdown	\$0.00 \$0.00	\$0.00 \$0.00
Program Funds Drawdown	\$0.00	\$0.00
Program Funds Drawdown Program Income Drawdown	\$0.00 \$0.00	\$0.00 \$0.00
Program Funds Drawdown Program Income Drawdown Program Income Received	\$0.00 \$0.00 \$0.00	\$0.00 \$0.00 \$0.00

#### **Activity Description:**

local administration of a dam rehabilitation project

#### **Location Description:**

Economic Development Coalition of Southwest Indiana 318 Main Street, Suite 400 Evansville, Indiana 47708

#### **Activity Progress Narrative:**

Grant administration is ongoing.

## **Accomplishments Performance Measures**

No Accomplishments Performance Measures found.

## **Beneficiaries Performance Measures**



Activity Locations					
Address	City	County	State	Zip	Status / Accept
			Indiana	-	Not Validated / N
Other Funding Sources Budgete No Other Match Funding Sources F					
Other Funding Sources					Amount
No Other Funding Sources Found					
Total Other Funding Sources					



Activitiy Category:	Activity Status:		
Dike/dam/stream-river bank repairs	Planned		
Project Number:	Project Title:		
DR2-09-179	Warrick County		
Projected Start Date:	Projected End Date:		
12/07/2010	01/31/2013		
Benefit Type:	Completed Activity Actual	End Date:	
Area ()			
National Objective:	Responsible Organization:		
Low/Mod	Warrick County		
Overall	Apr 1 thru Jun 30, 2012	To Date	
Total Projected Budget from All Courses	N/A	\$1,566,155.00	
Total Projected Budget from All Sources	IN/A		
Total Budget	\$0.00	\$1,566,155.00	
		\$1,566,155.00 \$0.00	
Total Budget	\$0.00		
Total Budget Total Obligated	\$0.00 \$0.00	\$0.00	
Total Budget Total Obligated Total Funds Drawdown	\$0.00 \$0.00 \$0.00	\$0.00 \$0.00	
Total Budget Total Obligated Total Funds Drawdown Program Funds Drawdown	\$0.00 \$0.00 \$0.00 \$0.00	\$0.00 \$0.00 \$0.00	
Total Budget Total Obligated Total Funds Drawdown Program Funds Drawdown Program Income Drawdown	\$0.00 \$0.00 \$0.00 \$0.00 \$0.00	\$0.00 \$0.00 \$0.00 \$0.00	
Total Budget Total Obligated Total Funds Drawdown Program Funds Drawdown Program Income Drawdown Program Income Received	\$0.00 \$0.00 \$0.00 \$0.00 \$0.00 \$0.00	\$0.00 \$0.00 \$0.00 \$0.00 \$0.00	

### **Activity Description:**

Warrick County was impacted by the severe weather events in 2008. The County will use grant funds to rehabilitate the Scales Lake Dam. The project will involve stabilization of the dam embankment, replacement of the existing primary outlet structure and the installation of an emergency overflow spillway. Rehabilitation is important to the economic recovery of this disaster affected community.

#### **Location Description:**

Scales Lake Dam, Warrick County Indiana

### **Activity Progress Narrative:**

Project has been bid out. Received ROF, awarded low bidder. Pre-construction conference to be held in July 2012.

	This Report Period	Cumulative Actual Total / Expected
	Total	Total
# of Public Facilities	0	0/1
Activity funds eligible for DREF (Ike	0	0/1250000



Activity Locations					
Address	City	County	State	Zip	Status / Accept
			Indiana	-	Not Validated / N
Other Funding Sources Budgeted No Other Match Funding Sources Fo					
Other Funding Sources					Amount
No Other Funding Sources Found					
Total Other Funding Sources					



DR2-DL-09-182A

# Grantee Activity Number: Activity Title:

Admin Activity Status: Under Way

**Project Title:** 

Dale, Town of

01/31/2014

Dale, Town of

N/A

\$0.00

\$0.00

\$0.00

\$0.00

\$33,000.00

\$19,000.00

\$19,000.00

\$19,000.00

\$19,000.00

**Projected End Date:** 

**Responsible Organization:** 

Apr 1 thru Jun 30, 2012

**Completed Activity Actual End Date:** 

To Date

\$33,000.00

\$33,000.00

\$33,000.00

\$19,000.00

\$19,000.00

\$19,000.00

\$19,000.00

\$0.00

\$0.00

\$0.00

Administration **Project Number:** DR2-DL-09-182 **Projected Start Date:** 12/20/2010

**Activitiy Category:** 

Benefit Type:

National Objective: N/A

### Overall

# **Activity Description:**

administration

# **Location Description:**

221 E First Street Ferdinand Indiana 47523

### **Activity Progress Narrative:**

Grant administration is ongoing.

# **Accomplishments Performance Measures**

### No Accomplishments Performance Measures found.

# **Beneficiaries Performance Measures**



# **Other Funding Sources Budgeted - Detail**

# No Other Match Funding Sources Found

#### **Other Funding Sources**

No Other Funding Sources Found Total Other Funding Sources



Activitiy Category:	Activity Status:		
Dike/dam/stream-river bank repairs	Under Way		
Project Number:	Project Title:		
DR2-DL-09-182	Dale, Town of		
Projected Start Date:	Projected End Date:		
12/20/2010	01/31/2014		
Benefit Type: Area()	Completed Activity Actual End Date:		
National Objective:	Responsible Organization:		
Low/Mod	Dale, Town of		
Overall	Apr 1 thru Jun 30, 2012	To Date	
Total Projected Budget from All Sources	N/A	\$1,691,000.00	
Total Budget	\$0.00	\$1,691,000.00	
Total Obligated	\$1,691,000.00	\$1,691,000.00	
Total Funds Drawdown	\$231,554.79	\$231,554.79	
Program Funds Drawdown	\$231,554.79	\$231,554.79	
Program Income Drawdown	\$0.00	\$0.00	
Program Income Received	\$0.00	\$0.00	
Total Funds Expended	\$231,554.79	\$231,554.79	
Dale, Town of	\$231,554.79	\$231,554.79	
Match Contributed	\$0.00	\$0.00	

### **Activity Description:**

The town of Dale will use grant funds to rehabilitate the Dale Dam Reservoir. The project includes the reconstruction and armor of the upstream slope and upstream embankment slopes; the construction of a new concrete Ogee spillway and spill chute; the rehabilitation of the water intake tower and piping; retrofitting the water main to also be a lake drain; and the installation of a new toe drain. This project will contribute to the over-all economic recovery of the disaster-affected community.

#### **Location Description:**

NW of Town of Dale

### **Activity Progress Narrative:**

Work is progressing with no anticipated delays. Amount compelted is estimated to be 39%.

	This Report Period	<b>Cumulative Actual Total / Expected</b>
	Total	Total
# of Public Facilities	0	0/1
# of Linear feet of Public Improvement	0	0/280
# of Linear miles of Public	0	0/0
Activity funds eligible for DREF (Ike	0	0/313700



No Beneficiaries Performance Measures found.

# **Activity Locations**

No Activity Locations found.

# **Other Funding Sources Budgeted - Detail**

# No Other Match Funding Sources Found

Other Funding Sources No Other Funding Sources Found Total Other Funding Sources



Activitiy Category:	Activity Status:		
Administration	Under Way		
Project Number:	Project Title:		
DR2-DL-09-183	Jasper, City of		
Projected Start Date:	Projected End Date:		
12/17/2010	01/31/2014		
Benefit Type: ()	Completed Activity Actual End Date:		
National Objective:	Responsible Organization:		
N/A	Jasper, City of		
Overall	Apr 1 thru Jun 30, 2012	To Date	
Total Projected Budget from All Sources	N/A	\$22,000.00	
Total Budget	\$0.00	\$22,000.00	
Total Obligated	\$0.00	\$22,000.00	
Total Funds Drawdown	\$0.00	\$13,500.00	
Program Funds Drawdown	\$0.00	\$13,500.00	
Program Income Drawdown	\$0.00	\$0.00	
Program Income Received	\$0.00	\$0.00	
Program Income Received Total Funds Expended	\$0.00 \$0.00	\$0.00 \$13,500.00	
-			

### **Activity Description:**

local administration of a dam improvement project

### **Location Description:**

Indiana 15 Regional Planning Commission 221 E. First Street Ferdinand, IN 47532

#### **Activity Progress Narrative:**

Grant administration is ongoing.

# **Accomplishments Performance Measures**

No Accomplishments Performance Measures found.

# **Beneficiaries Performance Measures**



Activity Locations					
Address	City	County	State	Zip	Status / Accept
			Indiana	-	Not Validated / N
Other Funding Sources Budgete No Other Match Funding Sources F					
Other Funding Sources					Amount
No Other Funding Sources Found					
Total Other Funding Sources					



Activitiy Category:	Activity Status:		
Dike/dam/stream-river bank repairs	Under Way		
Project Number:	Project Title:		
DR2-DL-09-183	Jasper, City of		
Projected Start Date:	Projected End Date:		
12/17/2010	01/31/2014		
Benefit Type: Area ()	Completed Activity Actual End Date:		
National Objective:	Responsible Organization:		
Urgent Need	Jasper, City of		
Overall	Apr 1 thru Jun 30, 2012	To Date	
Total Projected Budget from All Sources	N/A	\$918,360.00	
Total Budget	\$0.00	\$918,360.00	
Total Obligated	\$0.00	\$918,360.00	
Total Funds Drawdown	\$254,138.72	\$807,951.52	
Program Funds Drawdown	\$254,138.72	\$807,951.52	
Program Income Drawdown	\$0.00	\$0.00	
Program Income Received	\$0.00	\$0.00	
Total Funds Expended	\$254,138.72	\$807,951.52	
Jasper, City of	\$254,138.72	\$807,951.52	
Match Contributed	\$0.00	\$0.00	

### **Activity Description:**

The City of Jasper was adversely affected by severe weather in 2008. The City will use grant funds to make improvements to the high hazard Beaver Creek Lake Dam which will bring it up to safety standards and contribute to the economic recovery of Jasper. The dam also serves as a backup water supply for the City. Improvements to the dam include replacing the existing spillway and reinforcing the embankment.

### **Location Description:**

Beaver Creek Lake Dam near Jasper, IN in Dubois County

### **Activity Progress Narrative:**

Construction is complete. Contractor is monitoring growth of grass.

	This Report Period	<b>Cumulative Actual Total / Expected</b>
	Total	Total
Activity funds eligible for DREF (Ike	0	0/731360



No Beneficiaries Performance Measures found.

# **Activity Locations**

No Activity Locations found.

# **Other Funding Sources Budgeted - Detail**

No Other Match Funding Sources Found

Other Funding Sources No Other Funding Sources Found Total Other Funding Sources



Activitiy Category:	Activity Status:		
Dike/dam/stream-river bank repairs	Under Way		
Project Number:	Project Title:		
DR2-09-199	Fort Wayne		
Projected Start Date:	Projected End Date:		
01/03/2010	01/03/2010		
Benefit Type:	Completed Activity Actual End Date:		
Area()			
National Objective:	Responsible Organization:		
Urgent Need	Fort Wayne, City of		
Overall	Apr 1 thru Jun 30, 2012	To Date	
Total Projected Budget from All Sources	N/A	\$2,000,070.00	
Total Budget	\$0.00	\$2,000,070.00	
Total Obligated	\$0.00	\$2,000,070.00	
Total Funds Drawdown	\$136,292.95	\$582,125.40	
Program Funds Drawdown	\$136,292.95	\$582,125.40	
Program Income Drawdown	\$0.00	\$0.00	
Program Income Received	\$0.00	\$0.00	
Total Funds Expended	\$136,292.95	\$582,125.40	
Fort Wayne, City of	\$136,292.95	\$582,125.40	
Match Contributed	\$0.00	\$0.00	

# **Activity Description:**

The City of Fort Wayne will use grant funds to make improvements to the St. Joseph Dam. The project includes the rehabilitation of structural beams, piers and west abutments, guardrails, light post pedestals, retaining walls, and stairs and inlet walls. Much of this work entails concrete patching, crack epoxy injection and sealant.

### **Location Description:**

St. Joseph Dam Fort Wayne, IN

### **Activity Progress Narrative:**

Porject is 44% complete and no delays are expected. Work is progressing as planned. 3 interviews conducted within this quarter.

	This Report Period	Cumulative Actual Total / Expected
	Total	Total
# of Public Facilities	0	0/1
# of Linear feet of Public Improvement	0	0/0
# of Linear miles of Public	0	0/0
Activity funds eligible for DREF (Ike	0	0/0



No Beneficiaries Performance Measures found.

# **Activity Locations**

No Activity Locations found.

# **Other Funding Sources Budgeted - Detail**

# No Other Match Funding Sources Found

Other Funding Sources No Other Funding Sources Found Total Other Funding Sources



# DR2-DL-09-202A Levee System Evaluation

Activitiy Category:	Activity Status:	
Planning	Planned	
Project Number:	Project Title:	
DR2-09-202	Tell City	
Projected Start Date:	Projected End Date:	
02/09/2011	03/31/2014	
Benefit Type: Area ( )	Completed Activity Actual I	End Date:
National Objective:	Responsible Organization:	
Low/Mod	Tell City, City of	
Overall	Apr 1 thru Jun 30, 2012	To Date
Overall Total Projected Budget from All Sources	<b>Apr 1 thru Jun 30, 2012</b> N/A	<b>To Date</b> \$250,000.00
Total Projected Budget from All Sources	N/A	\$250,000.00
Total Projected Budget from All Sources Total Budget	N/A \$0.00	\$250,000.00 \$250,000.00
Total Projected Budget from All Sources Total Budget Total Obligated	N/A \$0.00 \$0.00	\$250,000.00 \$250,000.00 \$0.00
Total Projected Budget from All Sources Total Budget Total Obligated Total Funds Drawdown	N/A \$0.00 \$0.00 \$0.00	\$250,000.00 \$250,000.00 \$0.00 \$0.00
Total Projected Budget from All Sources Total Budget Total Obligated Total Funds Drawdown Program Funds Drawdown	N/A \$0.00 \$0.00 \$0.00 \$0.00	\$250,000.00 \$250,000.00 \$0.00 \$0.00 \$0.00
Total Projected Budget from All Sources Total Budget Total Obligated Total Funds Drawdown Program Funds Drawdown Program Income Drawdown	N/A \$0.00 \$0.00 \$0.00 \$0.00 \$0.00	\$250,000.00 \$250,000.00 \$0.00 \$0.00 \$0.00 \$0.00
Total Projected Budget from All Sources Total Budget Total Obligated Total Funds Drawdown Program Funds Drawdown Program Income Drawdown Program Income Received	N/A \$0.00 \$0.00 \$0.00 \$0.00 \$0.00 \$0.00 \$0.00	\$250,000.00 \$250,000.00 \$0.00 \$0.00 \$0.00 \$0.00 \$0.00 \$0.00

### **Activity Description:**

The City of Tell City will use grant fund to conduct a Levee System Evaluation. The protective system consists of approximately two miles composed of earthen levees and concrete walls. This project does not include any construction activities.

### **Location Description:**

Tell City, Indiana Ohio River

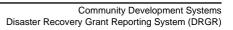
#### **Activity Progress Narrative:**

The QBS Process has been completed. A formal request to conduct the study has been forwarded to the US Army Corps of Engineers, but no contract has been signed. The City is awaiting further information from the Corps.

	This Report Period	Cumulative Actual Total / Expected
	Total	Total
Activity funds eligible for DREF (Ike	0	0/0



Activity Locations					
Address	City	County	State	Zip	Status / Accept
			Indiana	-	Not Validated / N
Other Funding Sources Budg					
Other Funding Sources					Amount
No Other Funding Sources Found					
Total Other Funding Sources					





DR2-DL-09-203A

Admin

# Grantee Activity Number: Activity Title:

Activitiy Category:	Activity Status:	
Administration	Under Way	
Project Number:	Project Title:	
DR2-09-203	Cannelton	
Projected Start Date:	Projected End Date:	
11/10/2011	03/31/2014	
Benefit Type:	Completed Activity Actual En	d Date:
()		
National Objective:	Responsible Organization:	
N/A	Cannelton	
Overall	Ann 4 (base bas 20, 2040)	To Data
Overall	Apr 1 thru Jun 30, 2012	To Date
Total Projected Budget from All Sources	N/A	\$5,200.00
Total Budget	\$0.00	\$5,200.00
Total Obligated	\$0.00	\$5,200.00
Total Funds Drawdown	\$0.00	\$2,600.00
Program Funds Drawdown	\$0.00	\$2,600.00
Program Income Drawdown	\$0.00	\$0.00
Program Income Received	\$0.00	\$0.00
Total Funds Expended	\$0.00	\$2,600.00
Cannelton	\$0.00	\$2,600.00

\$0.00

### **Activity Description:**

**Match Contributed** 

grant admin

### **Location Description:**

221 E First St Ferdinand, IN

### **Activity Progress Narrative:**

Grant administration is ongoing.

# **Accomplishments Performance Measures**

### No Accomplishments Performance Measures found.

### **Beneficiaries Performance Measures**

No Beneficiaries Performance Measures found.

\$0.00



# **Other Funding Sources Budgeted - Detail**

# No Other Match Funding Sources Found

#### **Other Funding Sources**

No Other Funding Sources Found Total Other Funding Sources



# DR2-DL-09-203B Levee System Evaluation

Activitiy Category:	Activity Status:	
Planning	Under Way	
Project Number:	Project Title:	
DR2-09-203	Cannelton	
Projected Start Date:	Projected End Date:	
02/10/2011	03/31/2014	
Benefit Type: Area()	Completed Activity Actual I	End Date:
National Objective:	Responsible Organization:	
Low/Mod	Cannelton	
Overall	Apr 1 thru Jun 30, 2012	To Date
Overall Total Projected Budget from All Sources	<b>Apr 1 thru Jun 30, 2012</b> N/A	<b>To Date</b> \$219,500.00
	-	
Total Projected Budget from All Sources	N/A	\$219,500.00
Total Projected Budget from All Sources Total Budget	N/A \$0.00	\$219,500.00 \$219,500.00
Total Projected Budget from All Sources Total Budget Total Obligated	N/A \$0.00 \$0.00	\$219,500.00 \$219,500.00 \$210,000.00
Total Projected Budget from All Sources Total Budget Total Obligated Total Funds Drawdown	N/A \$0.00 \$0.00 \$31,260.72	\$219,500.00 \$219,500.00 \$210,000.00 \$34,148.22
Total Projected Budget from All Sources Total Budget Total Obligated Total Funds Drawdown Program Funds Drawdown	N/A \$0.00 \$0.00 \$31,260.72 \$31,260.72	\$219,500.00 \$219,500.00 \$210,000.00 \$34,148.22 \$34,148.22
Total Projected Budget from All Sources Total Budget Total Obligated Total Funds Drawdown Program Funds Drawdown Program Income Drawdown	N/A \$0.00 \$0.00 \$31,260.72 \$31,260.72 \$0.00	\$219,500.00 \$219,500.00 \$210,000.00 \$34,148.22 \$34,148.22 \$0.00
Total Projected Budget from All Sources Total Budget Total Obligated Total Funds Drawdown Program Funds Drawdown Program Income Drawdown Program Income Received	N/A \$0.00 \$0.00 \$31,260.72 \$31,260.72 \$0.00 \$0.00	\$219,500.00 \$219,500.00 \$210,000.00 \$34,148.22 \$34,148.22 \$0.00 \$0.00

### **Activity Description:**

The City of Cannelton will use grant funds to undergo a Levee System Evaluation study. The protection system consists of 3,644 feet of earthen levee and 4,878 feet of concrete wall. The project will not include any construction activities.

### **Location Description:**

Cannelton, Indiana

### **Activity Progress Narrative:**

Planning process is underway. The consultant has met with City, and is working on gathering data.

	This Report Period	<b>Cumulative Actual Total / Expected</b>
	Total	Total
Activity funds eligible for DREF (Ike	0	0/0



No Beneficiaries Performance Measures found.

# **Activity Locations**

No Activity Locations found.

# **Other Funding Sources Budgeted - Detail**

No Other Match Funding Sources Found

### Other Funding Sources No Other Funding Sources Found Total Other Funding Sources



Activitiy Category:	Activity Status:		
Administration	Under Way		
Project Number:	Project Title:		
DR2-09-205	Posey County		
Projected Start Date:	Projected End Date:	Projected End Date:	
02/21/2011	03/31/2014		
Benefit Type: ()	Completed Activity Actual	End Date:	
National Objective:	Responsible Organization:		
N/A	Posey County		
Overall	Apr 1 thru Jun 30, 2012	To Date	
Total Projected Budget from All Sources	N/A	\$37,400.00	
Total Budget	\$0.00	\$37,400.00	
Total Obligated	\$0.00	\$37,400.00	
Total Funds Drawdown	\$9,000.00	\$34,000.00	
Program Funds Drawdown	\$9,000.00	\$34,000.00	
Program Income Drawdown	\$0.00	\$0.00	
Program Income Received	\$0.00	\$0.00	
Total Funds Expended	\$9,000.00	\$34,000.00	
Posey County	\$9,000.00	\$34,000.00	
Match Contributed	\$0.00	\$0.00	

### **Activity Description:**

local administration of a levee rehabilitation/reconstruction project

### **Location Description:**

Economic Development Coalition of Southwest Indiana 318 Main Street, Suite 400 Evansville, IN 47708

### **Activity Progress Narrative:**

Grant administration is ongoing.

# **Accomplishments Performance Measures**

No Accomplishments Performance Measures found.

# **Beneficiaries Performance Measures**



# **Other Funding Sources Budgeted - Detail**

# No Other Match Funding Sources Found

#### **Other Funding Sources**

No Other Funding Sources Found Total Other Funding Sources



# DR2-DL-09-205B Dam rehabilitation/reconstruction

Activitiy Category:	Activity Status:	
Dike/dam/stream-river bank repairs	Under Way	
Project Number:	Project Title:	
DR2-09-205	Posey County	
Projected Start Date:	Projected End Date:	
02/21/2011	03/31/2014	
Benefit Type: Area()	Completed Activity Actual End Date:	
National Objective:	Responsible Organization:	
Low/Mod	Posey County	
Overall	Apr 1 thru Jun 30, 2012	To Date
Overall Total Projected Budget from All Sources	<b>Apr 1 thru Jun 30, 2012</b> N/A	<b>To Date</b> \$1,472,486.00
Total Projected Budget from All Sources	N/A	\$1,472,486.00
Total Projected Budget from All Sources Total Budget	N/A \$0.00	\$1,472,486.00 \$1,472,486.00
Total Projected Budget from All Sources Total Budget Total Obligated	N/A \$0.00 \$0.00	\$1,472,486.00 \$1,472,486.00 \$1,472,486.00
Total Projected Budget from All Sources Total Budget Total Obligated Total Funds Drawdown	N/A \$0.00 \$0.00 \$80,899.89	\$1,472,486.00 \$1,472,486.00 \$1,472,486.00 \$636,306.39
Total Projected Budget from All Sources Total Budget Total Obligated Total Funds Drawdown Program Funds Drawdown	N/A \$0.00 \$0.00 \$80,899.89 \$80,899.89	\$1,472,486.00 \$1,472,486.00 \$1,472,486.00 \$636,306.39 \$636,306.39
Total Projected Budget from All Sources Total Budget Total Obligated Total Funds Drawdown Program Funds Drawdown Program Income Drawdown	N/A \$0.00 \$80,899.89 \$80,899.89 \$0.00	\$1,472,486.00 \$1,472,486.00 \$1,472,486.00 \$636,306.39 \$636,306.39 \$0.00
Total Projected Budget from All Sources Total Budget Total Obligated Total Funds Drawdown Program Funds Drawdown Program Income Drawdown Program Income Received	N/A \$0.00 \$80,899.89 \$80,899.89 \$0.00 \$0.00	\$1,472,486.00 \$1,472,486.00 \$1,472,486.00 \$636,306.39 \$636,306.39 \$0.00 \$0.00

# **Activity Description:**

The risk of levee failure in the project area is considered a high possibility. A breach of Wabash Levee Unit 5 would impact 75 homes totaling 353 persons. Posey County will use grant funds to rehabilitate a 3,000 LF section of the Wabash Levee Unit 5 slope, slip line 27 corrugated metal pipes all of which are located along the Black River section of the levee and convert 12 sluice gates from electric to hydraulic. This project will help protect this disaster affected community and contribute to the economic recovery of the area.

# **Location Description:**

Wabash River section in Gibson County located just west of CR 1675 West and along the Black River section in Posey County

# **Activity Progress Narrative:**

Division 1 contractor has comlpeted 90% of slip line work for the contract. Division 2 contractor has comlpeted 90% of sluice gate work work. Division 3 contractor is schedulded to begin work in July 2012.

	This Report Period	<b>Cumulative Actual Total / Expected</b>
	Total	Total
Activity funds eligible for DREF (Ike	0	0/2733820



No Beneficiaries Performance Measures found.

# **Activity Locations**

No Activity Locations found.

# **Other Funding Sources Budgeted - Detail**

# No Other Match Funding Sources Found

Other Funding Sources No Other Funding Sources Found Total Other Funding Sources



Activitiy Category:	Activity Status:	
Dike/dam/stream-river bank repairs	Planned	
Project Number:	Project Title:	
DR2-09-208	Lake County	
Projected Start Date:	Projected End Date:	
03/10/2011	03/31/2014	
Benefit Type: Area()	Completed Activity Actual End Date:	
National Objective:	Responsible Organization:	
Low/Mod	Lake County	
Overall	Apr 1 thru Jun 30, 2012	To Date
Total Projected Budget from All Sources	N/A	\$1,830,000.00
Total Budget	\$0.00	\$1,830,000.00
-		
Total Obligated	\$0.00	\$0.00
Total Obligated Total Funds Drawdown	\$0.00 \$0.00	\$0.00 \$0.00
5	Ŧ	<b>+</b>
Total Funds Drawdown	\$0.00	\$0.00
Total Funds Drawdown Program Funds Drawdown	\$0.00 \$0.00	\$0.00 \$0.00
Total Funds Drawdown Program Funds Drawdown Program Income Drawdown	\$0.00 \$0.00 \$0.00	\$0.00 \$0.00 \$0.00
Total Funds Drawdown Program Funds Drawdown Program Income Drawdown Program Income Received	\$0.00 \$0.00 \$0.00 \$0.00	\$0.00 \$0.00 \$0.00 \$0.00

### **Activity Description:**

Lake County will use grant funds to complete a dam improvement project. The project will include installing overtopping projection at key locations on both of the east and west dams, removing trees, reinforcing existing points of damage and providing energy dissipation to prevent downstream erosion.

#### **Location Description:**

Lake Dalecarlia in Lake County, Indiana

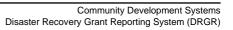
### **Activity Progress Narrative:**

Contracts awarded. Project underway.

	This Report Period	Cumulative Actual Total / Expected
	Total	Total
Activity funds eligible for DREF (Ike	0	0/1281000



Activity Locations					
Address	City	County	State	Zip	Status / Accept
			Indiana	-	Not Validated / N
Other Funding Sources Budg	•				
Other Funding Sources					Amount
No Other Funding Sources Found					
Total Other Funding Sources					





# DR2-DL-09-209A Levee system evaluation study

Activitiy Category:	Activity Status:		
Planning	Under Way		
Project Number:	Project Title:		
DR2-09-209	West Terre Haute		
Projected Start Date:	Projected End Date:		
03/11/2011	04/30/2014		
Benefit Type: Area ()	Completed Activity Actual End Date:		
National Objective:	Responsible Organization:		
Low/Mod	Town of West Terre Haute		
Overall	Apr 1 thru Jun 30, 2012	To Date	
Overall Total Projected Budget from All Sources	<b>Apr 1 thru Jun 30, 2012</b> N/A	<b>To Date</b> \$462,890.00	
Total Projected Budget from All Sources	N/A	\$462,890.00	
Total Projected Budget from All Sources Total Budget	N/A \$0.00	\$462,890.00 \$462,890.00	
Total Projected Budget from All Sources Total Budget Total Obligated	N/A \$0.00 \$0.00	\$462,890.00 \$462,890.00 \$417,990.00	
Total Projected Budget from All Sources Total Budget Total Obligated Total Funds Drawdown	N/A \$0.00 \$0.00 \$88,018.47	\$462,890.00 \$462,890.00 \$417,990.00 \$310,463.11	
Total Projected Budget from All Sources Total Budget Total Obligated Total Funds Drawdown Program Funds Drawdown	N/A \$0.00 \$0.00 \$88,018.47 \$88,018.47	\$462,890.00 \$462,890.00 \$417,990.00 \$310,463.11 \$310,463.11	
Total Projected Budget from All Sources Total Budget Total Obligated Total Funds Drawdown Program Funds Drawdown Program Income Drawdown	N/A \$0.00 \$88,018.47 \$88,018.47 \$0.00	\$462,890.00 \$462,890.00 \$417,990.00 \$310,463.11 \$310,463.11 \$0.00	
Total Projected Budget from All Sources Total Budget Total Obligated Total Funds Drawdown Program Funds Drawdown Program Income Drawdown Program Income Received	N/A \$0.00 \$0.00 \$88,018.47 \$88,018.47 \$0.00 \$0.00	\$462,890.00 \$462,890.00 \$417,990.00 \$310,463.11 \$310,463.11 \$0.00 \$0.00	

### **Activity Description:**

The Town of West Terre Haute is bordered by the Wabash River and protected by a levee that is approximately 2.5 miles in length. The Town will undertake a levee system evaluation study to assess the current condition of the levee. The evaluation will provide the community with a list of alternatives for the community to choose from in order to improve the levee system, obtain/maintain accreditation and demonstrate that the levee meets protection requirements for flood insurance purposes and to protect the health and safety of the community. This is important for the over all recovery of this disaster affected community.

### **Location Description:**

West Terre Haute, Indiana on the Wabash River

### **Activity Progress Narrative:**

The levee system evaluation is underway and the consultatnts have completed phase 1 o 3 proposed phases of evaluation.

# **Accomplishments Performance Measures**

# No Accomplishments Performance Measures found.



No Beneficiaries Performance Measures found.

# **Activity Locations**

No Activity Locations found.

# **Other Funding Sources Budgeted - Detail**

No Other Match Funding Sources Found

### Other Funding Sources No Other Funding Sources Found Total Other Funding Sources



Activitiy Category:	Activity Status:		
Dike/dam/stream-river bank repairs	Planned		
Project Number:	Project Title:		
DR2-09-216	Delphi, City of		
Projected Start Date:	Projected End Date:		
06/22/2011	06/30/2014		
Benefit Type: Area()	Completed Activity Actual End Date:		
National Objective:	Responsible Organization:		
Low/Mod	Delphi, City of		
Overall	Apr 1 thru Jun 30, 2012	To Date	
Overall Total Projected Budget from All Sources	<b>Apr 1 thru Jun 30, 2012</b> N/A	<b>To Date</b> \$1,316,807.00	
	-		
Total Projected Budget from All Sources	N/A	\$1,316,807.00	
Total Projected Budget from All Sources Total Budget	N/A \$0.00	\$1,316,807.00 \$1,316,807.00	
Total Projected Budget from All Sources Total Budget Total Obligated	N/A \$0.00 \$0.00	\$1,316,807.00 \$1,316,807.00 \$0.00	
Total Projected Budget from All Sources Total Budget Total Obligated Total Funds Drawdown	N/A \$0.00 \$0.00 \$0.00	\$1,316,807.00 \$1,316,807.00 \$0.00 \$0.00	
Total Projected Budget from All Sources Total Budget Total Obligated Total Funds Drawdown Program Funds Drawdown	N/A \$0.00 \$0.00 \$0.00 \$0.00	\$1,316,807.00 \$1,316,807.00 \$0.00 \$0.00 \$0.00	
Total Projected Budget from All Sources Total Budget Total Obligated Total Funds Drawdown Program Funds Drawdown Program Income Drawdown	N/A \$0.00 \$0.00 \$0.00 \$0.00 \$0.00	\$1,316,807.00 \$1,316,807.00 \$0.00 \$0.00 \$0.00 \$0.00	
Total Projected Budget from All Sources Total Budget Total Obligated Total Funds Drawdown Program Funds Drawdown Program Income Drawdown Program Income Received	N/A \$0.00 \$0.00 \$0.00 \$0.00 \$0.00 \$0.00	\$1,316,807.00 \$1,316,807.00 \$0.00 \$0.00 \$0.00 \$0.00 \$0.00	

### **Activity Description:**

The City of Delphi will use grant funds to make improvements to the levee system. The project includes the installation of two 54-inch Tideflex gate valves, two 24-inch Tideflex gate valves and a manual sluice gate. A pump station and control building will be constructed. The pump station is a critical component of the levee system and will effectively reduce the 100-year flood plain elevation. The improvements to the levee will prevent the back flow of the Wabash River into the canal and reduce flooding.

#### **Location Description:**

Delphi, IN Wabash & Erie Canal/Wabash River

#### **Activity Progress Narrative:**


Engineer waiting for final permitting. Will bid this coming quarter. Project bid on June 27th. However, all bids exceeded the engineering estimate.

### **Accomplishments Performance Measures**

### No Accomplishments Performance Measures found.



Activity Locations					
Address	City	County	State	Zip	Status / Accept
			Indiana	-	Not Validated / N
Other Funding Sources Budg No Other Match Funding Source					
Other Funding Sources					Amount
No Other Funding Sources Found					
Total Other Funding Sources					





DR2-DL-09-216B acquisition

#### **Activitiy Category:**

Acquisition, construction, reconstruction of public facilities

Project Number:

DR2-09-216

Projected Start Date:

06/22/2011

Benefit Type: Area ( )

#### National Objective: Low/Mod

Activity Status: Planned Project Title: Delphi, City of Projected End Date: 06/30/2014 Completed Activity Actual End Date:

### **Responsible Organization:**

Delphi, City of

Overall	Apr 1 thru Jun 30, 2012	To Date
Total Projected Budget from All Sources	N/A	\$16,100.00
Total Budget	\$0.00	\$16,100.00
Total Obligated	\$0.00	\$0.00
Total Funds Drawdown	\$0.00	\$0.00
Program Funds Drawdown	\$0.00	\$0.00
Program Income Drawdown	\$0.00	\$0.00
Program Income Received	\$0.00	\$0.00
Total Funds Expended	\$0.00	\$0.00
Delphi, City of	\$0.00	\$0.00
Match Contributed	\$0.00	\$0.00

### **Activity Description:**

Land purchase on which a pump station will be constructed.

### **Location Description:**

Underhill property on Wabash & Erie Canal in Delphi, IN

### **Activity Progress Narrative:**

Acquisition is complete.

# **Accomplishments Performance Measures**

No Accomplishments Performance Measures found.

# **Beneficiaries Performance Measures**



Activity Locations					
Address	City	County	State	Zip	Status / Accept
			Indiana	-	Not Validated / N
Other Funding Sources Budgete No Other Match Funding Sources F					
Other Funding Sources					Amount
No Other Funding Sources Found					
Total Other Funding Sources					



Activitiy Category:	Activity Status:		
Administration	Under Way		
Project Number:	Project Title:		
DR2-09-065	Portland, City of		
Projected Start Date:	Projected End Date:		
11/05/2009	05/31/2011		
Benefit Type:	Completed Activity Actual End Date:		
National Objective:	Responsible Organization:		
N/A	Portland, City of		
Overall	Apr 1 thru Jun 30, 2012	To Date	
Total Projected Budget from All Sources	N/A	\$22,500.00	
Total Budget	\$0.00	\$22,500.00	
Total Obligated	\$0.00	\$22,500.00	
Total Funds Drawdown	\$0.00	\$22,500.00	
Program Funds Drawdown	\$0.00	\$22,500.00	
Program Income Drawdown	\$0.00	\$0.00	
Program Income Received	\$0.00	\$0.00	
Total Funds Expended	\$0.00	\$22,500.00	
Portland, City of	\$0.00	\$22,500.00	
Match Contributed	\$0.00	\$0.00	

### **Activity Description:**

Local administration of a special economic development project to create jobs.

### **Location Description:**

321 N. Meridian Portland, IN 47371

#### **Activity Progress Narrative:**

Grant was deobligated and will be paid back.

# **Accomplishments Performance Measures**

#### No Accomplishments Performance Measures found.

### **Beneficiaries Performance Measures**



Activity Locations					
Address	City	County	State	Zip	Status / Accept
			Indiana	-	Not Validated / N
Other Funding Sources Budge No Other Match Funding Sources					
Other Funding Sources					Amount
No Other Funding Sources Found					
Total Other Funding Sources					



DR2-ED-09-065B economic development

**Activity Status:** 

Under Way

05/31/2011

**Project Title:** 

Portland, City of

Portland, City of

**Projected End Date:** 

**Completed Activity Actual End Date:** 

**Responsible Organization:** 

### **Activitiy Category:**

# Econ. development or recovery activity that creates/retains jobs **Project Number:** DR2-09-065 **Projected Start Date:** 11/05/2009 **Benefit Type:** () National Objective:

Low/Mod

Overall	Apr 1 thru Jun 30, 2012	To Date
Total Projected Budget from All Sources	N/A	\$877,500.00
Total Budget	\$0.00	\$877,500.00
Total Obligated	\$0.00	\$877,500.00
Total Funds Drawdown	\$0.00	\$847,500.00
Program Funds Drawdown	\$0.00	\$847,500.00
Program Income Drawdown	\$0.00	\$0.00
Program Income Received	\$0.00	\$0.00
Total Funds Expended	\$0.00	\$847,500.00
Portland, City of	\$0.00	\$847,500.00
Match Contributed	\$0.00	\$0.00

### **Activity Description:**

Special economic development activity (equipment purchase) to create permanent full-time jobs.

### **Location Description:**

**Geesman Industries** Portland, IN 47371

#### **Activity Progress Narrative:**

Grant was deobligated and will be paid back.

	This Report Period	Cumulative Actual Total / Expected
	Total	Total
# of Businesses	0	0/1



	Th	This Report Period		Cumulative	Cumulative Actual Total / Expected		
	Low	Mod	Total	Low	Mod	Total	Low/Mod%
# of Permanent Jobs Created	0	0	0	0/0	0/26	0/50	0

Activity Locations					
Address	City	County	State Indiana	Zip	Status / Accept
Other Funding Sources Budget No Other Match Funding Sources					
Other Funding Sources No Other Funding Sources Found					Amount
Total Other Funding Sources					



# DR2-ED-09-073A local administration

Activitiy Category:	Activity Status:	
Administration	Under Way	
Project Number:	Project Title:	
DR2-09-073	New Albany, City of	
Projected Start Date:	Projected End Date:	
01/11/2010	07/31/2012	
Benefit Type:	Completed Activity Actual End Date:	
National Objective:	Responsible Organization:	
N/A	New Albany, City of	
Overall	Apr 1 thru Jun 30, 2012	To Date
Total Projected Budget from All Sources	N/A	\$78,000.00
Total Budget	\$0.00	\$78,000.00
Total Obligated	\$0.00	\$78,000.00
Total Funds Drawdown	\$0.00	\$78,000.00
Program Funds Drawdown	\$0.00	\$78,000.00
Program Income Drawdown	\$0.00	\$0.00
Program Income Received	\$0.00	\$0.00
Total Funds Expended	\$0.00	\$78,000.00
New Albany, City of	\$0.00	\$78,000.00
Match Contributed	\$0.00	\$0.00

# **Activity Description:**

Local administration of an economic development project to create jobs.

### **Location Description:**

311 Hauss Square New Albany, Indiana 47150

### **Activity Progress Narrative:**

Grant administration is ongoing.

# **Accomplishments Performance Measures**

### No Accomplishments Performance Measures found.

### **Beneficiaries Performance Measures**



Activity Locations					
Address	City	County	State	Zip	Status / Accept
			Indiana	-	Not Validated / N
Other Funding Sources Budge No Other Match Funding Sources					
Other Funding Sources					Amount
No Other Funding Sources Found					
Total Other Funding Sources					



DR2-ED-09-073B Job creation

#### Activitiy Category:

Econ. development or recovery activity that creates/retains jobs

**Project Number:** 

DR2-09-073

**Projected Start Date:** 

01/11/2010

Benefit Type: Direct ( Person )

#### National Objective: Low/Mod

Activity Status: Under Way

Project Title: New Albany, City of

Projected End Date:

07/31/2012

Completed Activity Actual End Date:

#### **Responsible Organization:**

New Albany, City of

Overall	Apr 1 thru Jun 30, 2012	To Date
Total Projected Budget from All Sources	N/A	\$2,922,000.00
Total Budget	\$0.00	\$2,922,000.00
Total Obligated	\$0.00	\$2,922,000.00
Total Funds Drawdown	\$0.00	\$2,922,000.00
Program Funds Drawdown	\$0.00	\$2,922,000.00
Program Income Drawdown	\$0.00	\$0.00
Program Income Received	\$0.00	\$0.00
Total Funds Expended	\$0.00	\$2,922,000.00
New Albany, City of	\$0.00	\$2,922,000.00
Match Contributed	\$0.00	\$0.00

#### **Activity Description:**

Kemper Foods will add an additional production line to the current facility and create 150 new jobs.

### **Location Description:**

Kemper Foods International 525 Park East Boulevard, Suite 3 New Albany, Indiana

#### **Activity Progress Narrative:**

Hiring began this month and will continue through August.

### **Accomplishments Performance Measures**

	This Report Period	Cumulative Actual Total / Expected
	Total	Total
# of Businesses	0	0/1



	This Report Period		Cumulative Actual Total / Expected				
	Low	Mod	Total	Low	Mod	Total	Low/Mod%
# of Permanent Jobs Created	0	0	0	0/0	0/77	0/150	0
	This Rep	ort Period	(	Cumulative Actu	al Total / Expect	ted	

	1113	This Report Feriou			Guindianve Actual Total / Expected		
	Low	Mod	Total	Low	Mod	Total Low/	Mod%
# of Persons	0	0	0	0/0	0/77	0/150	0

### **Activity Locations**

No Activity Locations found.

## Other Funding Sources Budgeted - Detail No Other Match Funding Sources Found

#### **Other Funding Sources**

No Other Funding Sources Found Total Other Funding Sources



### DR2-ED-09-084A local administration

Activitiy Category:	Activity Status:		
Administration	Under Way		
Project Number:	Project Title:		
DR2-09-084	Indianapolis, City of		
Projected Start Date:	Projected End Date:		
03/18/2010	10/31/2012		
Benefit Type:	Completed Activity Actual End Date:		
National Objective:	Responsible Organization:		
N/A	Indianapolis, City of		
Overall	Apr 1 thru Jun 30, 2012	To Date	
Total Projected Budget from All Sources	N/A	\$60,500.00	
Total Budget	\$0.00	\$60,500.00	
Total Obligated	\$0.00	\$60,500.00	
Total Funds Drawdown	\$0.00	\$20,000.00	
Program Funds Drawdown	\$0.00	\$20,000.00	
Program Income Drawdown	\$0.00	\$0.00	
Program Income Received	\$0.00	\$0.00	
Total Funds Expended	\$0.00	\$20,000.00	
Indianapolis, City of	\$0.00	\$20,000.00	
Match Contributed	\$0.00	\$0.00	

### **Activity Description:**

Local administration of of a CDBG economic development project.

### **Location Description:**

200 East Washington Street Indianapolis, IN 46204

#### **Activity Progress Narrative:**

Grant admin in ongoing.

### **Accomplishments Performance Measures**

#### No Accomplishments Performance Measures found.

#### **Beneficiaries Performance Measures**



Activity Locations					
Address	City	County	State	Zip	Status / Accept
			Indiana	-	Not Validated / N
Other Funding Sources Budge No Other Match Funding Sources					
Other Funding Sources					Amount
No Other Funding Sources Found					
Total Other Funding Sources					



DR2-ED-09-084B job creation

**Activity Status:** 

Indianapolis, City of

**Projected End Date:** 

**Completed Activity Actual End Date:** 

Under Way **Project Title:** 

10/31/2012

#### **Activitiy Category:**

Econ. development or recovery activity that creates/retains jobs	
Project Number:	

#### DR2-09-084

**Projected Start Date:** 

03/18/2010

#### **Benefit Type:**

()

#### National Objective: Lo

National Objective:	Responsible Organization:		
Low/Mod	Indianapolis, City of		
Overall	Apr 1 thru Jun 30, 2012	To Date	
Total Projected Budget from All Sources	N/A	\$2,939,500.00	
Total Budget	\$0.00	\$2,939,500.00	
Total Obligated	\$0.00	\$2,939,500.00	
Total Funds Drawdown	\$0.00	\$2,600,000.00	
Program Funds Drawdown	\$0.00	\$2,600,000.00	
Program Income Drawdown	\$0.00	\$0.00	
Program Income Received	\$0.00	\$0.00	
Total Funds Expended	\$0.00	\$2,939,500.00	
Indianapolis, City of	\$0.00	\$2,939,500.00	
Match Contributed	\$0.00	\$0.00	

### **Activity Description:**

The City of Indianapolis will use grant funds to assist EnerDel, a local manufacturer of lithium-ion batteries, purchase capital equipment which will result in the creation of 150 new full-time positions. EnerDel will purchase a binder dissolver machine, material handling processor, continuous batch oven, and a coil storage unit. The addition of this equipment is essential for the mass production of lithium-ion batteries.

#### **Location Description:**

EnerDel Inc 8740 Hague Road, Bldg. 7 Indianapolis, IN 46256

#### **Activity Progress Narrative:**

Grant amount reduced; completion date extended. Number of jobs to be created reduced from 150 to 116.

### **Accomplishments Performance Measures**

	This Report Period	<b>Cumulative Actual Total / Expected</b>
	Total	Total
# of Businesses	0	1/1



	This Report Period		Cumulative Actual Total / Expected				
	Low	Mod	Total	Low	Mod	Total	Low/Mod%
# of Permanent Jobs Created	0	0	0	0/0	0/77	0/150	0

### **Activity Locations**

Address	City	County	State	Zip	Status / Accept
			Indiana	-	Not Validated / N

### **Other Funding Sources Budgeted - Detail**

### No Other Match Funding Sources Found

#### **Other Funding Sources**

No Other Funding Sources Found Total Other Funding Sources



Activitiy Category:	Activity Status:	
Administration	Under Way	
Project Number:	Project Title:	
DR2-09-087	Gibson County	
Projected Start Date:	Projected End Date:	
04/26/2010	11/30/2011	
Benefit Type:	Completed Activity Actual En	d Date:
National Objective:	Responsible Organization:	
N/A	Gibson County	
Overall	Apr 1 thru Jun 30, 2012	To Date
Overall Total Projected Budget from All Sources	<b>Apr 1 thru Jun 30, 2012</b> N/A	<b>To Date</b> \$12,500.00
Total Projected Budget from All Sources	N/A	\$12,500.00
Total Projected Budget from All Sources Total Budget	N/A \$0.00	\$12,500.00 \$12,500.00
Total Projected Budget from All Sources Total Budget Total Obligated	N/A \$0.00 \$0.00	\$12,500.00 \$12,500.00 \$12,500.00
Total Projected Budget from All Sources Total Budget Total Obligated Total Funds Drawdown	N/A \$0.00 \$0.00 \$0.00	\$12,500.00 \$12,500.00 \$12,500.00 \$12,500.00
Total Projected Budget from All Sources Total Budget Total Obligated Total Funds Drawdown Program Funds Drawdown	N/A \$0.00 \$0.00 \$0.00 \$0.00	\$12,500.00 \$12,500.00 \$12,500.00 \$12,500.00 \$12,500.00
Total Projected Budget from All Sources Total Budget Total Obligated Total Funds Drawdown Program Funds Drawdown Program Income Drawdown	N/A \$0.00 \$0.00 \$0.00 \$0.00 \$0.00	\$12,500.00 \$12,500.00 \$12,500.00 \$12,500.00 \$12,500.00 \$0.00
Total Projected Budget from All Sources Total Budget Total Obligated Total Funds Drawdown Program Funds Drawdown Program Income Drawdown Program Income Received	N/A \$0.00 \$0.00 \$0.00 \$0.00 \$0.00 \$0.00	\$12,500.00 \$12,500.00 \$12,500.00 \$12,500.00 \$12,500.00 \$0.00 \$0.00

#### **Activity Description:**

Local administration for the disaster recovery economic development grant

#### **Location Description:**

225 North Hart Princeton, IN 47670

#### **Activity Progress Narrative:**

Grant administration is ongoing.

### **Accomplishments Performance Measures**

#### No Accomplishments Performance Measures found.

#### **Beneficiaries Performance Measures**



Activity Locations					
Address	City	County	State	Zip	Status / Accept
			Indiana	-	Not Validated / N
Other Funding Sources Budgete No Other Match Funding Sources F					
Other Funding Sources					Amount
No Other Funding Sources Found					
Total Other Funding Sources					



DR2-ED-09-087B **Job Creation** 

**Activity Status:** 

Under Way

11/30/2011

Gibson County

**Project Title:** 

**Gibson County** 

**Projected End Date:** 

**Responsible Organization:** 

**Completed Activity Actual End Date:** 

#### **Activitiy Category:**

Econ. development or recovery activity that creates/retains jobs **Project Number:** DR2-09-087 **Projected Start Date:** 04/26/2010 **Benefit Type:** 

#### ()

National Objective: Low/Mod

Overall	Apr 1 thru Jun 30, 2012	To Date
Total Projected Budget from All Sources	N/A	\$438,680.07
Total Budget	\$0.00	\$438,680.07
Total Obligated	\$0.00	\$487,500.00
Total Funds Drawdown	\$0.00	\$438,680.07
Program Funds Drawdown	\$0.00	\$438,680.07
Program Income Drawdown	\$0.00	\$0.00
Program Income Received	\$0.00	\$0.00
Total Funds Expended	\$0.00	\$438,680.07
Gibson County	\$0.00	\$438,680.07
Match Contributed	\$0.00	\$0.00

#### **Activity Description:**

Purchase a Konal 24 Automated tool polyurethane molding line in order to perform the manufactoring of the foam padding.

#### **Location Description:**

225 North Hart Street Princeton, IN 47670

#### **Activity Progress Narrative:**

Project is complete. Monitoring has been conducted, waiting on supplemental materials from Windsor.

#### **Accomplishments Performance Measures**

	This Report Period	<b>Cumulative Actual Total / Expected</b>
	Total	Total
# of Businesses	0	0/1



	Th	This Report Period		Cumulative	Cumulative Actual Total / Expected		
	Low	Mod	Total	Low	Mod	Total	Low/Mod%
# of Permanent Jobs Created	0	0	0	0/0	0/26	0/50	0

Activity Locations					
Address	City	County	State	Zip	Status / Accept
			Indiana	-	Not Validated / N
Other Funding Sources Buc No Other Match Funding Sour	•				
Other Funding Sources					Amount
No Other Funding Sources Found					
Total Other Funding Sources					



### DR2-ED-09-122A Local Administration

Activitiy Category:	Activity Status:	
Administration	Under Way	
Project Number:	Project Title:	
DR2-09-122	Mitchell, City of	
Projected Start Date:	Projected End Date:	
08/05/2010	02/28/2012	
Benefit Type:	Completed Activity Actual	End Date:
National Objective:	Responsible Organization:	
N/A	Mitchell, City of	
Overall	Apr 1 thru Jun 30, 2012	To Date
Total Projected Budget from All Sources	N/A	\$3,000.00
Total Budget	\$0.00	\$3,000.00
Total Obligated	\$0.00	\$3,000.00
Total Funds Drawdown	\$0.00	\$1,125.00
Program Funds Drawdown	\$0.00	\$1,125.00
Program Income Drawdown	\$0.00	\$0.00
Program Income Received	\$0.00	\$0.00
Total Funds Expended	\$0.00	\$1,125.00
Mitchell, City of	\$0.00	\$1,125.00
Match Contributed	\$0.00	\$0.00

#### **Activity Description:**

Local Admin

#### **Location Description:**

407 South Street

#### **Activity Progress Narrative:**

Grant administration is ongoing.

### **Accomplishments Performance Measures**

No Accomplishments Performance Measures found.

### **Beneficiaries Performance Measures**



Activity Locations					
Address	City	County	State	Zip	Status / Accept
			Indiana	-	Not Validated / N
Other Funding Sources Budgete No Other Match Funding Sources F					
Other Funding Sources					Amount
No Other Funding Sources Found					
Total Other Funding Sources					



DR2-ED-09-122B Economic Development

#### Activitiy Category:

#### Econ. development or recovery activity that creates/retains jobs

**Project Number:** 

DR2-09-122

#### **Projected Start Date:**

08/05/2010

#### Benefit Type: Direct ( Person )

# National Objective:

Low/Mod

Activity Status:
Under Way
Project Title:

Mitchell, City of

#### Projected End Date:

02/28/2012

#### **Completed Activity Actual End Date:**

#### **Responsible Organization:**

Mitchell, City of

Overall	Apr 1 thru Jun 30, 2012	To Date
Total Projected Budget from All Sources	N/A	\$147,000.00
Total Budget	\$0.00	\$147,000.00
Total Obligated	\$0.00	\$147,000.00
Total Funds Drawdown	\$0.00	\$43,001.04
Program Funds Drawdown	\$0.00	\$43,001.04
Program Income Drawdown	\$0.00	\$0.00
Program Income Received	\$0.00	\$0.00
Total Funds Expended	\$0.00	\$43,001.04
Mitchell, City of	\$0.00	\$43,001.04
Match Contributed	\$0.00	\$0.00

### **Activity Description:**

The City of Mitchell will use grant funds to assist Mitchell Industries to purchase a tubular twelve wire strander. The will allow the company to expand their product line and create 14 jobs of which at least 8 will be held by LMI persons. Assisting this company will contribute to the long-term economic recovery of the disaster affected community.

### **Location Description:**

407 south street

### **Activity Progress Narrative:**

Mitchell Industries has received part of the equipment and are in the process of getting it refurbished, i.e. parts being made, frame being built. Delays in the refurbishment of the equipment have been caused due to this type of equipment no longer being made in America, so parts had to be specially manufactured here. City has received an extension date.

### **Accomplishments Performance Measures**

#### No Accomplishments Performance Measures found.



No Beneficiaries Performance Measures found.

### **Activity Locations**

No Activity Locations found.

### **Other Funding Sources Budgeted - Detail**

No Other Match Funding Sources Found

#### Other Funding Sources No Other Funding Sources Found Total Other Funding Sources



Activitiy Category:	Activity Status:	
Administration	Completed	
Project Number:	Project Title:	
DR2-09-129	Greene County	
Projected Start Date:	Projected End Date:	
09/15/2010	03/31/2012	
Benefit Type: ()	Completed Activity Actual	End Date:
National Objective:	Responsible Organization:	
N/A	Greene County	
Overall	Apr 1 thru Jun 30, 2012	To Date
Total Projected Budget from All Sources	N/A	\$1,250.00
Total Budget	\$0.00	\$1,250.00
Total Obligated	\$0.00	\$1,250.00
Total Funds Drawdown	\$0.00	\$1,250.00
Program Funds Drawdown	\$0.00	\$1,250.00
Program Income Drawdown	\$0.00	\$0.00
Program Income Received	\$0.00	\$0.00
Total Funds Expended	\$0.00	\$1,250.00
Greene County	\$0.00	\$1,250.00
Match Contributed	\$0.00	\$0.00

#### **Activity Description:**

local administration of an economic development project to create jobs

#### **Location Description:**

Southern Indiana Development Commission 405 JFK Ave. PO Box 442 Loogootee, IN 47553

#### **Activity Progress Narrative:**

Activity complete. Project has been monitored for compliance and closed.

### **Accomplishments Performance Measures**

No Accomplishments Performance Measures found.

### **Beneficiaries Performance Measures**



### **Other Funding Sources Budgeted - Detail**

### No Other Match Funding Sources Found

#### **Other Funding Sources**

No Other Funding Sources Found Total Other Funding Sources



DR2-ED-09-129B Job creation

#### **Activitiy Category:**

Econ. development or recovery activity that creates/retains jobs

**Project Number:** 

DR2-09-129

**Projected Start Date:** 

09/15/2010

**Benefit Type:** Direct (Person)

#### National Objective: Low/Mod

**Projected End Date:** 03/31/2012 **Completed Activity Actual End Date: Responsible Organization:** Greene County Apr 1 thru Jun 30 2012

**Activity Status:** 

**Project Title:** 

Greene County

Completed

Overall	Apr 1 thru Jun 30, 2012	To Date
Total Projected Budget from All Sources	N/A	\$48,734.69
Total Budget	(\$15.31)	\$48,734.69
Total Obligated	\$0.00	\$48,734.69
Total Funds Drawdown	\$0.00	\$48,734.69
Program Funds Drawdown	\$0.00	\$48,734.69
Program Income Drawdown	\$0.00	\$0.00
Program Income Received	\$0.00	\$0.00
Total Funds Expended	\$0.00	\$48,734.69
Greene County	\$0.00	\$48,734.69
Match Contributed	\$0.00	\$0.00

#### **Activity Description:**

Green County Commissioners will use grant funds to assist Bloomfield Processing, Inc. to purchase a vacuum stuffer which will allow the meat processing company to develop new product lines and increase the company&rsquos sales. The purchase of the vacuum stuffer will allow the company to create five additional jobs of which at least three will be low-to-moderate income.

#### **Location Description:**

**Bloomfield Processing** RR 2 Box 7A, Hwy. 54 West Bloomfield, IN 47424

#### **Activity Progress Narrative:**

Equipment purchased and hiring goals complete. Project monitored for compliance and closed.

#### **Accomplishments Performance Measures**

	This Report Period	<b>Cumulative Actual Total / Expected</b>
	Total	Total
# of Businesses	0	1/1



	This Report Period			Cumulative Act			
	Low	Mod	Total	Low	Mod	Total	Low/Mod%
# of Permanent Jobs Created	0	3	5	0/0	3/3	5/5	60.00

	This Report Period			Cumulative Actual Total / Expected			
	Low	Mod	Total	Low	Mod	Total Lov	v/Mod%
# of Persons	0	3	5	0/0	3/3	5/5	60.00

### **Activity Locations**

No Activity Locations found.

## Other Funding Sources Budgeted - Detail No Other Match Funding Sources Found

#### **Other Funding Sources**

No Other Funding Sources Found Total Other Funding Sources



Activitiy Category:	Activity Status:				
Administration	Under Way				
Project Number:	Project Title:				
DR2-09-130	Greene County				
Projected Start Date:	Projected End Date:				
10/13/2010	05/31/2012				
Benefit Type: ( )	Completed Activity Actual End Date:				
National Objective:	Responsible Organization:				
N/A	Greene County				
Overall	Apr 1 thru Jun 30, 2012	To Date			
Overall Total Projected Budget from All Sources	<b>Apr 1 thru Jun 30, 2012</b> N/A	<b>To Date</b> \$2,000.00			
Total Projected Budget from All Sources	N/A	\$2,000.00			
Total Projected Budget from All Sources Total Budget	N/A \$0.00	\$2,000.00 \$2,000.00			
Total Projected Budget from All Sources Total Budget Total Obligated	N/A \$0.00 \$0.00	\$2,000.00 \$2,000.00 \$2,000.00			
Total Projected Budget from All Sources Total Budget Total Obligated Total Funds Drawdown	N/A \$0.00 \$0.00 \$0.00	\$2,000.00 \$2,000.00 \$2,000.00 \$2,000.00			
Total Projected Budget from All Sources Total Budget Total Obligated Total Funds Drawdown Program Funds Drawdown	N/A \$0.00 \$0.00 \$0.00 \$0.00	\$2,000.00 \$2,000.00 \$2,000.00 \$2,000.00 \$2,000.00			
Total Projected Budget from All Sources Total Budget Total Obligated Total Funds Drawdown Program Funds Drawdown Program Income Drawdown	N/A \$0.00 \$0.00 \$0.00 \$0.00 \$0.00	\$2,000.00 \$2,000.00 \$2,000.00 \$2,000.00 \$2,000.00 \$0.00			
Total Projected Budget from All Sources Total Budget Total Obligated Total Funds Drawdown Program Funds Drawdown Program Income Drawdown Program Income Received	N/A \$0.00 \$0.00 \$0.00 \$0.00 \$0.00 \$0.00	\$2,000.00 \$2,000.00 \$2,000.00 \$2,000.00 \$2,000.00 \$0.00 \$0.00			

#### **Activity Description:**

local administration of an economic development project

#### **Location Description:**

Southern Indiana Development Commission 405 JFK Ave., PO Box 442 Loogootee, IN 47553

#### **Activity Progress Narrative:**

Grant administration is ongoing.

### **Accomplishments Performance Measures**

No Accomplishments Performance Measures found.

#### **Beneficiaries Performance Measures**

#### No Beneficiaries Performance Measures found.



Activity Locations					
Address	City	County	State	Zip	Status / Accept
			Indiana	-	Not Validated / N
Other Funding Sources Budgete No Other Match Funding Sources F					
Other Funding Sources					Amount
No Other Funding Sources Found					
Total Other Funding Sources					



DR2-ED-09-130B special economic development

#### Activitiy Category:

#### Econ. development or recovery activity that creates/retains jobs

Project Number:

DR2-09-130

#### **Projected Start Date:**

10/13/2010

#### Benefit Type: Direct ( Person )

# National Objective:

Low/Mod

Activity Status:	
Under Way	

**Project Title:** Greene County

### Projected End Date:

05/31/2012

#### **Completed Activity Actual End Date:**

#### **Responsible Organization:**

Greene County

Overall	Apr 1 thru Jun 30, 2012	To Date
Total Projected Budget from All Sources	N/A	\$78,000.00
Total Budget	\$0.00	\$78,000.00
Total Obligated	\$0.00	\$78,000.00
Total Funds Drawdown	\$0.00	\$78,000.00
Program Funds Drawdown	\$0.00	\$78,000.00
Program Income Drawdown	\$0.00	\$0.00
Program Income Received	\$0.00	\$0.00
Total Funds Expended	\$0.00	\$78,000.00
Greene County	\$0.00	\$78,000.00
Match Contributed	\$0.00	\$0.00

### **Activity Description:**

Greene County applied on behalf of Ranger Enterprises, a for profit entity, for funds to purchase a CNC machine and brake press. The addition of the equipment will allow the company to create eight new full-time jobs of which 5 will be held by low-to-moderate income persons.

### **Location Description:**

Ranger Enterprises RR 1 Box 651 Springville, IN 47462

### **Activity Progress Narrative:**

Equipment purchase is complete. Job creation is ongoing. Have met and exceeded the goal of 5 of 8 required employed. 7 being low-mod.

### **Accomplishments Performance Measures**

### No Accomplishments Performance Measures found.



	This Report Period			Cumulative Actual Total / Expected			
	Low	Mod	Total	Low	Mod	Total Low/	/lod%
# of Persons	0	0	0	0/0	0/5	0/8	0

### **Activity Locations**

No Activity Locations found.

### **Other Funding Sources Budgeted - Detail**

### No Other Match Funding Sources Found

#### **Other Funding Sources**

No Other Funding Sources Found Total Other Funding Sources



DR2-ED-09-197A job creation

**Activity Status:** 

**Projected End Date:** 

**Responsible Organization:** 

**Completed Activity Actual End Date:** 

Under Way **Project Title:** Whitley County

07/31/2013

Whitley County

#### Activitiv Category:

Activity Gategory.
Econ. development or recovery activity that creates/retains jobs
Project Number:
DR2-09-197

#### Projected Start Date:

12/28/2010

### Benefit Type:

()

#### National Objective: Low/Mod

	, <u> </u>	
Overall	Apr 1 thru Jun 30, 2012	To Date
Total Projected Budget from All Sources	N/A	\$250,000.00
Total Budget	\$0.00	\$250,000.00
Total Obligated	\$0.00	\$250,000.00
Total Funds Drawdown	\$0.00	\$250,000.00
Program Funds Drawdown	\$0.00	\$250,000.00
Program Income Drawdown	\$0.00	\$0.00
Program Income Received	\$0.00	\$0.00
Total Funds Expended	\$0.00	\$250,000.00
Whitley County	\$0.00	\$250,000.00
Match Contributed	\$0.00	\$0.00

### **Activity Description:**

The County will use grant funds to assist Triad Metals, International purchase equipment and expand its operations into the Columbia City area. The expansion will create 15 full-time jobs during the grant period with the possibility of creating 35-40 jobs within five years. The project will contribute to the overall economic recovery of this disaster affected area.

### **Location Description:**

Triad Metals, International, Columbia City area, Whitley County, Indiana

### Activity Progress Narrative:

Grantee did not submit quarterly report and is considered noncompliant by our office. All draws will cease until report is submitted.

### **Accomplishments Performance Measures**

### No Accomplishments Performance Measures found.

### **Beneficiaries Performance Measures**

	This Report Period			Cumulative Actual Total / Expected			
	Low	Mod	Total	Low	Mod	Total	Low/Mod%
# of Permanent Jobs Created	0	0	0	0/0	0/8	0/15	0



Activity Locations					
Address	City	County	State	Zip	Status / Accept
			Indiana	-	Not Validated / N
Other Funding Sources Budg					
Other Funding Sources					Amount
No Other Funding Sources Found					
Total Other Funding Sources					



### DR2-ED-09-200A local administration

Activitiy Category:	Activity Status:	
Administration	Under Way	
Project Number:	Project Title:	
DR2-09-200	Columbus City of	
Projected Start Date:	Projected End Date:	
01/12/2011	07/31/2013	
Benefit Type:	Completed Activity Actual	End Date:
National Objective:	Responsible Organization:	
N/A	City of Columbus	
Overall	Apr 1 thru Jun 30, 2012	To Date
Total Projected Budget from All Sources	N/A	\$18,000.00
Total Budget	\$0.00	\$18,000.00
Total Obligated	\$0.00	\$18,000.00
Total Funds Drawdown	\$0.00	\$9,500.00
Program Funds Drawdown	\$0.00	\$9,500.00
Program Income Drawdown	\$0.00	\$0.00
Program Income Received	\$0.00	\$0.00
Total Funds Expended	\$0.00	\$9,500.00
City of Columbus	\$0.00	\$9,500.00
-	<b>\$0.00</b>	. ,

#### **Activity Description:**

local administration of a special economic development project to create jobs

#### **Location Description:**

Administrative Resources association 748 Franklin Street Columbus, IN 47201

#### **Activity Progress Narrative:**

Grant administration is ongoing.

### **Accomplishments Performance Measures**

No Accomplishments Performance Measures found.

### **Beneficiaries Performance Measures**



Activity Locations					
Address	City	County	State	Zip	Status / Accept
			Indiana	-	Not Validated / N
Other Funding Sources Budgete No Other Match Funding Sources F					
Other Funding Sources					Amount
No Other Funding Sources Found					
Total Other Funding Sources					



DR2-ED-09-200B job creation

#### Activitiy Category:

Econ. development or recovery activity that creates/retains jobs

**Project Number:** 

DR2-09-200

#### **Projected Start Date:**

01/12/2011

Benefit Type: Direct ( Person )

## National Objective:

Low/Mod

Act	ivity Status:
Und	ler Way
Pro	ject Title:
Col	umbus City of
Pro	jected End Date:
07/3	31/2013

**Completed Activity Actual End Date:** 

#### **Responsible Organization:**

City of Columbus

Overall	Apr 1 thru Jun 30, 2012	To Date
Total Projected Budget from All Sources	N/A	\$582,000.00
Total Budget	\$0.00	\$582,000.00
Total Obligated	\$0.00	\$582,000.00
Total Funds Drawdown	\$0.00	\$61,849.50
Program Funds Drawdown	\$0.00	\$61,849.50
Program Income Drawdown	\$0.00	\$0.00
Program Income Received	\$0.00	\$0.00
Total Funds Expended	\$0.00	\$61,849.50
City of Columbus	\$0.00	\$61,849.50
Match Contributed	\$0.00	\$0.00

#### **Activity Description:**

The grantee will use the grant funds to help NuSun with the purchase of specialized equipment for the semi-automated "photovoltaic" (PV) assembly line. This equipment will allow the company to manufacture nano-coated crystalline silicon photovoltaic solar panes for use in the US and international markets. The acquisition of this equipment will allow for the start up of a new manufacturing opportunity in an underutilized commercial building. The end product will be solar panels or modules to sell to energy companies for installation. This project will create 80 new jobs of which 41 will be held by LMI persons and contribute to the recovery of this disaster affected community.

#### **Location Description:**

NuSun, Inc. 7440 S. International Drive Columbus, IN

### **Activity Progress Narrative:**

NuSun is proceeding slower than expected. Delay in industry due to new federal certification requirements. Will be starting the expansion of construction to the dacility creating the needed floor space to expand their line and shipping/receiving capabilitites. Additional project time is anticipated to be need and a modification will be requested.

### **Accomplishments Performance Measures**

#### No Accomplishments Performance Measures found.



	This Report Period		Cumulative Actual Total / Expected		xpected		
	Low	Mod	Total	Low	Mod	Total Low/M	lod%
# of Persons	0	0	0	0/0	0/41	0/80	0

### **Activity Locations**

No Activity Locations found.

### **Other Funding Sources Budgeted - Detail**

### No Other Match Funding Sources Found

#### **Other Funding Sources**

No Other Funding Sources Found Total Other Funding Sources



Activitiy Category:	Activity Status:	
Administration	Under Way	
Project Number:	Project Title:	
DR2-09-207	Portland, City of	
Projected Start Date:	Projected End Date:	
03/07/2011	09/30/2013	
Benefit Type:	Completed Activity Actual	End Date:
National Objective:	Responsible Organization:	
N/A	Portland, City of	
Overall	Apr 1 thru Jun 30, 2012	To Date
Total Projected Budget from All Sources	N/A	\$1,000.00
Total Budget	\$0.00	\$1,000.00
Total Obligated	\$0.00	\$1,000.00
Total Funds Drawdown	\$0.00	\$0.00
Program Funds Drawdown	\$0.00	\$0.00
Program Income Drawdown	\$0.00	\$0.00
Program Income Received	\$0.00	\$0.00
Total Funds Expended	\$0.00	\$0.00
Portland, City of	\$0.00	\$0.00
Match Contributed	\$0.00	\$0.00

#### **Activity Description:**

Local administration of an economic development project to create jobs

#### **Location Description:**

Beumer Consulting 103 South Main Street Farmland, IN 47340

#### **Activity Progress Narrative:**

Grant administration is ongoing.

### **Accomplishments Performance Measures**

No Accomplishments Performance Measures found.

### **Beneficiaries Performance Measures**



Activity Locations					
Address	City	County	State	Zip	Status / Accept
			Indiana	-	Not Validated / N
Other Funding Sources Budgete No Other Match Funding Sources F					
Other Funding Sources					Amount
No Other Funding Sources Found					
Total Other Funding Sources					



DR2-ED-09-207B job creation

**Activity Status:** 

Under Way

09/30/2013

**Project Title:** 

Portland, City of

**Projected End Date:** 

**Completed Activity Actual End Date:** 

#### **Activitiy Category:**

Econ. development or recovery activity that creates/retains jobs

**Project Number:** 

DR2-09-207

#### **Projected Start Date:**

03/07/2011

Benefit Type: Direct ( Person )

National Objective:	Responsible Organization:			
Low/Mod	Portland, City of			
Overall	Apr 1 thru Jun 30, 2012	To Date		
Total Projected Budget from All Sources	N/A	\$99,000.00		
Total Budget	\$0.00	\$99,000.00		
Total Obligated	\$0.00	\$99,000.00		
Total Funds Drawdown	\$0.00	\$96,500.00		
Program Funds Drawdown	\$0.00	\$96,500.00		
Program Income Drawdown	\$0.00	\$0.00		
Program Income Received	\$0.00	\$0.00		
Total Funds Expended	\$0.00	\$96,500.00		
Portland, City of	\$0.00	\$96,500.00		
Match Contributed	\$0.00	\$0.00		

#### **Activity Description:**

The City of Portland like many small towns has experienced job losses with the closing of two manufacturers over the last few years. The City will use grant funds to assist a for profit company to expand and create 20 new jobs in their community. Eleven of the jobs will be filled with LMI persons. The company will purchase and overhead crane to be used in the aluminum casting manufacturing. Job creation is important to the overall recovery of Portland.

#### **Location Description:**

Fort Recovery Industries Portland IN

#### **Activity Progress Narrative:**

At the end of June 2012, there were 10 new, full time employees working at the Portland site.

### **Accomplishments Performance Measures**

#### No Accomplishments Performance Measures found.



No Beneficiaries Performance Measures found.

### **Activity Locations**

No Activity Locations found.

### **Other Funding Sources Budgeted - Detail**

No Other Match Funding Sources Found

#### Other Funding Sources No Other Funding Sources Found Total Other Funding Sources



Activitiy Category:	Activity Status:	
Administration	Planned	
Project Number:	Project Title:	
DR2-09-211	Whitley County	
Projected Start Date:	Projected End Date:	
04/08/2011	10/31/2013	
Benefit Type: ()	Completed Activity Actual	End Date:
National Objective:	Responsible Organization:	
N/A	Whitley County	
Overall	Apr 1 thru Jun 30, 2012	To Date
Total Projected Budget from All Sources	N/A	\$7,875.00
Total Budget	\$0.00	\$7,875.00
Total Obligated	\$0.00	\$0.00
Total Funds Drawdown	\$0.00	\$0.00
Program Funds Drawdown	\$0.00	\$0.00
Program Income Drawdown	\$0.00	\$0.00
Program Income Received	\$0.00	\$0.00
Total Funds Expended	\$0.00	\$0.00
Whitley County	\$0.00	\$0.00
Match Contributed	\$0.00	\$0.00

#### **Activity Description:**

local administration of an economic development project

#### **Location Description:**

Beumer Consulting PO Box 219 Farmland, IN 47340

#### **Activity Progress Narrative:**

Grant administration is ongoing.

### **Accomplishments Performance Measures**

No Accomplishments Performance Measures found.

### **Beneficiaries Performance Measures**



Activity Locations					
Address	City	County	State	Zip	Status / Accept
			Indiana	-	Not Validated / N
Other Funding Sources Budgete No Other Match Funding Sources F					
Other Funding Sources					Amount
No Other Funding Sources Found					
Total Other Funding Sources					



DR2-ED-09-211B Job Creation

#### Activitiy Category:

Econ. development or recovery activity that creates/retains jobs

**Project Number:** 

DR2-09-211

**Projected Start Date:** 

04/08/2011

Benefit Type: Direct ( Person )

# National Objective:

Low/Mod

obs	Planned	
	Project Title:	
	Whitley County	
	Projected End Date:	
	10/31/2013	
	Completed Activity Actual End Date	:
	Responsible Organization:	
	Whitley County	

Activity Status:

Overall	Apr 1 thru Jun 30, 2012	To Date
Total Projected Budget from All Sources	N/A	\$187,125.00
Total Budget	\$0.00	\$187,125.00
Total Obligated	\$0.00	\$0.00
Total Funds Drawdown	\$0.00	\$0.00
Program Funds Drawdown	\$0.00	\$0.00
Program Income Drawdown	\$0.00	\$0.00
Program Income Received	\$0.00	\$0.00
Total Funds Expended	\$0.00	\$0.00
Whitley County	\$0.00	\$0.00
Match Contributed	\$0.00	\$0.00

### **Activity Description:**

Fort Wayne Metals Research Products Corporation is a leading manufacturer of high-quality precision wire, strands and cables, and component assemblies for medical devices. Whitley County will use grant funds to assist the company to purchase furnaces, saws and water-jet cutters and test equipment as they expand their business to Whitley County. Fort Wayne Metals will create 30 jobs of which a minimum will be taken by low-to-moderate income persons.

#### **Location Description:**

Fort Wayne Metals Research Products Corporation Whitley County Indiana

#### **Activity Progress Narrative:**

The equipment has been ordered. Hiring has begun. Currently 10 new employees at this site.

### **Accomplishments Performance Measures**

#### No Accomplishments Performance Measures found.



No Beneficiaries Performance Measures found.

# **Activity Locations**

No Activity Locations found.

# **Other Funding Sources Budgeted - Detail**

No Other Match Funding Sources Found

## Other Funding Sources No Other Funding Sources Found Total Other Funding Sources



# DR2-ED-09-218A Administration

Activitiy Category:	Activity Status:		
Administration	Under Way		
Project Number:	Project Title:		
DR2-09-218	Evansville		
Projected Start Date:	Projected End Date:		
08/31/2011	03/31/2014		
Benefit Type:	Completed Activity Actual End Date:		
National Objective:	Responsible Organization:		
N/A	Evansville, City of		
Overall	Apr 1 thru Jun 30, 2012	To Date	
Overall Total Projected Budget from All Sources	<b>Apr 1 thru Jun 30, 2012</b> N/A	<b>To Date</b> \$8,000.00	
- · · · · · · ·			
Total Projected Budget from All Sources	N/A	\$8,000.00	
Total Projected Budget from All Sources Total Budget	N/A \$0.00	\$8,000.00 \$8,000.00	
Total Projected Budget from All Sources Total Budget Total Obligated	N/A \$0.00 \$0.00	\$8,000.00 \$8,000.00 \$8,000.00	
Total Projected Budget from All Sources Total Budget Total Obligated Total Funds Drawdown	N/A \$0.00 \$0.00 \$0.00	\$8,000.00 \$8,000.00 \$8,000.00 \$8,000.00	
Total Projected Budget from All Sources Total Budget Total Obligated Total Funds Drawdown Program Funds Drawdown	N/A \$0.00 \$0.00 \$0.00 \$0.00	\$8,000.00 \$8,000.00 \$8,000.00 \$8,000.00 \$8,000.00	
Total Projected Budget from All Sources Total Budget Total Obligated Total Funds Drawdown Program Funds Drawdown Program Income Drawdown	N/A \$0.00 \$0.00 \$0.00 \$0.00 \$0.00	\$8,000.00 \$8,000.00 \$8,000.00 \$8,000.00 \$8,000.00 \$0.00	
Total Projected Budget from All Sources Total Budget Total Obligated Total Funds Drawdown Program Funds Drawdown Program Income Drawdown Program Income Received	N/A \$0.00 \$0.00 \$0.00 \$0.00 \$0.00 \$0.00	\$8,000.00 \$8,000.00 \$8,000.00 \$8,000.00 \$8,000.00 \$0.00 \$0.00	

## **Activity Description:**

Local administration of a CDBG Disaster Recovery project

## **Location Description:**

One N.W. Martin Luther King Blvd., Room 302 Evansville, IN 47708

#### **Activity Progress Narrative:**

Grant administration is ongoing.

# **Accomplishments Performance Measures**

#### No Accomplishments Performance Measures found.

## **Beneficiaries Performance Measures**



Activity Locations					
Address	City	County	State	Zip	Status / Accept
			Indiana	-	Not Validated / N
Other Funding Sources Budgete No Other Match Funding Sources F					
Other Funding Sources					Amount
No Other Funding Sources Found					
Total Other Funding Sources					



DR2-ED-09-218B Job creation

**Activity Status:** 

**Projected End Date:** 

**Responsible Organization:** 

**Completed Activity Actual End Date:** 

Under Way Project Title:

Evansville

03/31/2014

Evansville, City of

#### Activitiy Category:

Econ. development or recovery activity that creates/retains jobs

**Project Number:** 

DR2-09-218

**Projected Start Date:** 

08/31/2011

Benefit Type: Direct ( Person )

#### National Objective: Low/Mod

**Overall** Apr 1 thru Jun 30, 2012 To Date **Total Projected Budget from All Sources** \$200,000.00 N/A **Total Budget** \$0.00 \$200,000.00 **Total Obligated** \$0.00 \$200,000.00 **Total Funds Drawdown** \$0.00 \$200,000.00 **Program Funds Drawdown** \$0.00 \$200,000.00 **Program Income Drawdown** \$0.00 \$0.00 **Program Income Received** \$0.00 \$0.00 **Total Funds Expended** \$0.00 \$200,000.00 \$0.00 \$200,000.00 Evansville, City of Match Contributed \$0.00 \$0.00

## **Activity Description:**

The City of Evansville will use grant funds to assist GBT (Global Trade Technology) to purchase equipment, retain one job and create 37. Grant funds will be used to purchase a 15&rsquo crane. The company is investing over \$3,000,000 in setting up production.

## **Location Description:**

5401 N. Hwy. 41 Evansville, IN 47711

## **Activity Progress Narrative:**

As of June 21, 2012 there are a total of 9 fte hires, 10 temps, 3 interns and 4 consultants.

## **Accomplishments Performance Measures**

No Accomplishments Performance Measures found.

## **Beneficiaries Performance Measures**



# **Other Funding Sources Budgeted - Detail**

# No Other Match Funding Sources Found

#### **Other Funding Sources**

No Other Funding Sources Found Total Other Funding Sources



Activitiy Category:	Activity Status:		
Administration	Completed		
Project Number:	Project Title:		
DR2-09-040	Brown County		
Projected Start Date:	Projected End Date:		
10/13/2009	04/30/2011		
Benefit Type:	Completed Activity Actual End Date:		
National Objective:	Responsible Organization:		
N/A	Brown County		
Overall	Apr 1 thru Jun 30, 2012	To Date	
Total Projected Budget from All Sources	N/A	\$15,500.00	
Total Budget	\$0.00	\$15,500.00	
Total Obligated	\$0.00	\$15,500.00	
Total Funds Drawdown	\$0.00	\$15,500.00	
Program Funds Drawdown	\$0.00	\$15,500.00	
Program Income Drawdown	\$0.00	\$0.00	
Program Income Received	\$0.00	\$0.00	
Total Funds Expended	\$0.00	\$15,500.00	
Brown County	\$0.00	\$15,500.00	
Match Contributed	\$0.00	\$0.00	

## **Activity Description:**

Local administration of a fire station project.

## **Location Description:**

PO Box 37 Nashville, Indiana 47448

#### **Activity Progress Narrative:**

Activity is complete and has been closed and monitored for compliance.

## **Accomplishments Performance Measures**

No Accomplishments Performance Measures found.

## **Beneficiaries Performance Measures**



# **Other Funding Sources Budgeted - Detail**

# No Other Match Funding Sources Found

#### **Other Funding Sources**

No Other Funding Sources Found Total Other Funding Sources



# DR2-ES-09-040B Construction of fire station

Activitiy Category:	Activity Status:		
Rehabilitation/reconstruction of public facilities	Completed		
Project Number:	Project Title:		
DR2-09-040	Brown County		
Projected Start Date:	Projected End Date:		
10/13/2009	04/30/2011		
Benefit Type:	Completed Activity Actual	End Date:	
Area()			
National Objective:	Responsible Organization:		
Low/Mod	Brown County		
Overall	Apr 1 thru Jun 30, 2012	To Date	
Total Projected Budget from All Sources	N/A	\$484,500.00	
Total Budget	\$0.00	\$484,500.00	
Total Obligated	\$0.00	\$484,500.00	
Total Funds Drawdown	\$0.00	\$484,500.00	
Program Funds Drawdown	\$0.00	\$484,500.00	
Program Income Drawdown	\$0.00	\$0.00	
Program Income Received	\$0.00	\$0.00	
Total Funds Expended	\$0.00	\$484,500.00	
Brown County	\$0.00	\$484,500.00	
Match Contributed	\$0.00	\$0.00	

## **Activity Description:**

construction of a fire station that was severly damaged by flooding in June 2008 (FEMA1766)

## **Location Description:**

Brown County - Jackson Township

## **Activity Progress Narrative:**

Activity is complete and has been closed and monitored for compliance.

# **Accomplishments Performance Measures**

	This Report Period	Cumulative Actual Total / Expected
	Total	Total
# of Public Facilities	0	0/1



No Beneficiaries Performance Measures found.

# **Activity Locations**

No Activity Locations found.

# **Other Funding Sources Budgeted - Detail**

No Other Match Funding Sources Found

## Other Funding Sources No Other Funding Sources Found Total Other Funding Sources



Activitiy Category:	Activity Status:		
Administration	Completed		
Project Number:	Project Title:		
DR2-09-127	New Carlisle		
Projected Start Date:	Projected End Date:		
08/16/2010	03/31/2013		
Benefit Type: ()	Completed Activity Actual End Date:		
National Objective:	Responsible Organization:		
N/A	New Carlisle		
Overall	Apr 1 thru Jun 30, 2012	To Date	
Total Projected Budget from All Sources	N/A	\$5,750.00	
Total Budget	\$0.00	\$5,750.00	
Total Obligated	\$0.00	\$5,750.00	
Total Funds Drawdown	\$0.00	\$5,750.00	
Program Funds Drawdown	\$0.00	\$5,750.00	
Program Income Drawdown	\$0.00	\$0.00	
Program Income Received	\$0.00	\$0.00	
Total Funds Expended	\$0.00	\$5,750.00	
New Carlisle	\$0.00	\$5,750.00	
Match Contributed	\$0.00	\$0.00	

## **Activity Description:**

local administration of a storm water pump station rehabilitation project

## **Location Description:**

PO Box 6 New Carlisle, Indiana

#### **Activity Progress Narrative:**

Activity is complete and has been closed and monitored for compliance.

## **Accomplishments Performance Measures**

No Accomplishments Performance Measures found.

## **Beneficiaries Performance Measures**



# **Other Funding Sources Budgeted - Detail**

# No Other Match Funding Sources Found

#### **Other Funding Sources**

No Other Funding Sources Found Total Other Funding Sources



DR2-FF-09-127B

stormwater

Rehabilitation/reconstruction of a public improvement

**Project Number:** 

DR2-09-127

**Projected Start Date:** 

08/16/2010

Benefit Type: Area ( )

#### National Objective: Low/Mod

Completed
Project Title:
New Carlisle
Projected End Date:
03/31/2013
Completed Activity Actual End Date:
Responsible Organization:
New Carlisle

**Activity Status:** 

Overall	Apr 1 thru Jun 30, 2012	To Date
Total Projected Budget from All Sources	N/A	\$88,000.00
Total Budget	\$0.00	\$88,000.00
Total Obligated	\$0.00	\$88,000.00
Total Funds Drawdown	\$0.00	\$88,000.00
Program Funds Drawdown	\$0.00	\$88,000.00
Program Income Drawdown	\$0.00	\$0.00
Program Income Received	\$0.00	\$0.00
Total Funds Expended	\$0.00	\$88,000.00
New Carlisle	\$0.00	\$88,000.00
Match Contributed	\$0.00	\$0.00

## **Activity Description:**

The Town of New Carlisle will use grant funds to replace the main pump station electrical panel. The purpose of the pumping station is to extract storm water from the viaduct to prevent the flooding of the viaduct on US Highway 20 and the eastern residential section of the Town. Without a functioning pumping station at the Town&rsquos viaduct, whenever there is a rain event a number of detrimental impacts occur including the flooding of basements and cutting off all access to the northeast side of Town.

## **Location Description:**

along US 20 and the eastern side of New Carlisle, Indiana

## **Activity Progress Narrative:**

Activity is complete and has been closed and monitored for compliance.

# **Accomplishments Performance Measures**

## No Accomplishments Performance Measures found.



No Beneficiaries Performance Measures found.

# **Activity Locations**

No Activity Locations found.

# **Other Funding Sources Budgeted - Detail**

No Other Match Funding Sources Found

## Other Funding Sources No Other Funding Sources Found Total Other Funding Sources



Activitiy Category:	Activity Status:		
Administration	Under Way		
Project Number:	Project Title:		
DR2-09-210	Speedway		
Projected Start Date:	Projected End Date:		
03/30/2011	10/31/2013		
Benefit Type: ()	Completed Activity Actual End Date:		
National Objective:	Responsible Organization:		
N/A	Speedway, Town of		
Overall	Apr 1 thru Jun 30, 2012	To Date	
Total Projected Budget from All Sources	N/A	\$145,000.00	
Total Budget	\$0.00	\$145,000.00	
Total Obligated	\$0.00	\$145,000.00	
Total Funds Drawdown	\$0.00	\$45,000.00	
Program Funds Drawdown	\$0.00	\$45,000.00	
Program Income Drawdown	\$0.00	\$0.00	
Program Income Received	\$0.00	\$0.00	
Total Funds Expended	\$0.00	\$45,000.00	
Speedway, Town of	\$0.00	\$45,000.00	
Match Contributed	\$0.00	\$0.00	

## **Activity Description:**

local administration of a storm sewer project

#### **Location Description:**

Kenna Consulting and Management Group 6321 S.East Street Indianapolis, 46227

#### **Activity Progress Narrative:**

Grantee did not submit the required quarterly report. The grantee is considered non-compliant by our office adn will be unable to make any draws until report is submitted.

## **Accomplishments Performance Measures**

No Accomplishments Performance Measures found.

## **Beneficiaries Performance Measures**



Activity Locations					
Address	City	County	State	Zip	Status / Accept
			Indiana	-	Not Validated / N
Other Funding Sources Budgete No Other Match Funding Sources F					
Other Funding Sources					Amount
No Other Funding Sources Found					
Total Other Funding Sources					



DR2-FF-09-210B

storm sewers

Activitiy Category:	Activity Status:		
Rehabilitation/reconstruction of a public improvement	Under Way		
Project Number:	Project Title:		
DR2-09-210	Speedway		
Projected Start Date:	Projected End Date:		
03/30/2011	10/31/2013		
Benefit Type:	Completed Activity Actual End Date:		
Area ( )			
National Objective:	Responsible Organization:		
Low/Mod	Speedway, Town of		
Overall	Apr 1 thru Jun 30, 2012	To Date	
Total Projected Budget from All Sources	N/A	\$5,555,000.00	
Total Budget	\$0.00	\$5,555,000.00	
Total Obligated	\$0.00	\$5,555,000.00	
Total Funds Drawdown	\$1,939,429.25	\$4,181,449.45	
Program Funds Drawdown	\$1,939,429.25	\$4,181,449.45	
Program Income Drawdown	\$0.00	\$0.00	
Program Income Received	\$0.00	\$0.00	
Total Funds Expended	\$1,939,429.25	\$4,181,449.45	
Speedway, Town of	\$1,939,429.25	\$4,181,449.45	
Match Contributed	\$0.00	\$0.00	

## **Activity Description:**

The project is the separation of a combined sewer which is needed because approximately 50 to 60 times a year the sewers are overwhelmed by incoming rainwater or melting snow that results in flooding in homes and businesses in the area. The Town is under an Agreed Order with the Indiana Department of Environmental Management and must correct the water quality issues by 2012. The Town of Speedway will use grant funds to install approximately 22,000 feet of storm sewer and new inlets and manholes. This will eliminate flooding in homes and businesses and contribute to the economic recovery of the disaster affected area.

#### **Location Description:**

Central downtown area between 10th Street and 16th Street and along the east and west sides of Main Street

## **Activity Progress Narrative:**

Grantee did not submit the required quarterly report. The grantee is considered non-compliant by our office adn will be unable to make any draws until report is submitted.

## **Accomplishments Performance Measures**

	This Report Period	Cumulative Actual Total / Expected
	Total	Total
Activity funds eligible for DREF (Ike	0	0/3610750



No Beneficiaries Performance Measures found.

# **Activity Locations**

No Activity Locations found.

# **Other Funding Sources Budgeted - Detail**

# No Other Match Funding Sources Found

Other Funding Sources No Other Funding Sources Found Total Other Funding Sources



Activitiy Category:	Activity Status:	
Administration	Planned	
Project Number:	Project Title:	
DR2-09-221	Indianapolis	
Projected Start Date:	Projected End Date:	
12/13/2011	07/31/2014	
Benefit Type:	Completed Activity Actual End Date:	
National Objective:	Responsible Organization:	
N/A	Indianapolis, City of	
Overall	Apr 1 thru Jun 30, 2012	To Date
Total Projected Budget from All Sources	N/A	\$124,000.00
Total Budget	\$0.00	\$124,000.00
Total Obligated	\$0.00	\$0.00
Total Funds Drawdown	\$0.00	\$0.00
Program Funds Drawdown	\$0.00	\$0.00
Program Income Drawdown	\$0.00	\$0.00
Program Income Received	\$0.00	\$0.00
Total Funds Expended	\$0.00	\$0.00
Indianapolis, City of	\$0.00	\$0.00
Match Contributed	\$0.00	\$0.00

## **Activity Description:**

Local administration of a storm drainage/streets project.

## **Location Description:**

2501 City-County Bldg. 200 E. Washington Street Indianapolis, IN 46204

## **Activity Progress Narrative:**

Grant administration is ongoing.

## **Accomplishments Performance Measures**

No Accomplishments Performance Measures found.

# **Beneficiaries Performance Measures**



Activity Locations					
Address	City	County	State	Zip	Status / Accept
			Indiana	-	Not Validated / N
Other Funding Sources Budgete No Other Match Funding Sources F					
Other Funding Sources					Amount
No Other Funding Sources Found					
Total Other Funding Sources					



Activitiy Category:	Activity Status:	
Rehabilitation/reconstruction of a public improvement	Planned	
Project Number:	Project Title:	
DR2-09-221	Indianapolis	
Projected Start Date:	Projected End Date:	
12/13/2011	07/31/2014	
<b>Benefit Type:</b> Area()	Completed Activity Actual I	End Date:
National Objective:	Responsible Organization:	
Low/Mod	Indianapolis, City of	
Overall	Apr 1 thru Jun 30, 2012	To Date
Total Projected Budget from All Sources	N/A	\$4,997,000.00
Total Budget	\$0.00	\$4,997,000.00
Total Obligated	\$0.00	\$0.00
Total Funds Drawdown	\$0.00	\$0.00
Program Funds Drawdown	\$0.00	\$0.00
Program Income Drawdown	\$0.00	\$0.00
Program Income Received	\$0.00	\$0.00
Total Funds Expended	\$0.00	\$0.00
Indianapolis, City of	\$0.00	\$0.00
Match Contributed	\$0.00	\$0.00

## **Activity Description:**

The City of Indianapolis will use grant funds to install a storm drainage system in a residential neighborhood that currently has none. Significant drainage problems in the project area include flooded basements and crawl spaces, standing water in yards, streets, parking areas and ditches. Hybrid ditches using swales and perforated pipe to guide the water into the ground and will include approximately 27,506 linear feet of pipe.

#### **Location Description:**

21st Street to the North, Tibbs Ave. to the east, 16th Street to the south and Luett Ave. to the west in the City of Indianapolis, IN Census tract 3407/Block groups 2 and 4

## **Activity Progress Narrative:**


Due to the Superbowl, all utility work is running behind schedule. A request to extend the completion date from July 31, 2013 to January 31, 2014 was submitted and approved. Release of funds was recently obtained.

## **Accomplishments Performance Measures**

#### No Accomplishments Performance Measures found.



Activity Locations					
Address	City	County	State	Zip	Status / Accept
			Indiana	-	Not Validated / N
Other Funding Sources Budg No Other Match Funding Source					
Other Funding Sources					Amount
No Other Funding Sources Found					
Total Other Funding Sources					





# DR2-SP-09-137A Administration

Activitiy Category:	Activity Status:	
Administration	Under Way	
Project Number:	Project Title:	
DR2-SP-09-137	Alexandria	
Projected Start Date:	Projected End Date:	
10/01/2010	04/30/2013	
Benefit Type:	Completed Activity Actual I	End Date:
National Objective:	Responsible Organization:	
N/A	Alexandria, City of	
Overall	Apr 1 thru Jun 30, 2012	To Date
Total Projected Budget from All Sources	N/A	\$16,000.00
Total Budget	\$0.00	\$16,000.00
Total Budget Total Obligated	\$0.00 \$0.00	\$16,000.00 \$16,000.00
-		
Total Obligated	\$0.00	\$16,000.00
Total Obligated Total Funds Drawdown	\$0.00 \$0.00	\$16,000.00 \$0.00
Total Obligated Total Funds Drawdown Program Funds Drawdown	\$0.00 \$0.00 \$0.00	\$16,000.00 \$0.00 \$0.00
Total Obligated Total Funds Drawdown Program Funds Drawdown Program Income Drawdown	\$0.00 \$0.00 \$0.00 \$0.00	\$16,000.00 \$0.00 \$0.00 \$0.00
Total Obligated Total Funds Drawdown Program Funds Drawdown Program Income Drawdown Program Income Received	\$0.00 \$0.00 \$0.00 \$0.00 \$0.00	\$16,000.00 \$0.00 \$0.00 \$0.00 \$0.00

## **Activity Description:**

local administration of drinking water project

## **Location Description:**

Madison County 16 E 9th Street, Room 100 Anderson, IN 46016

## **Activity Progress Narrative:**

Grant administration is ongoing.

# **Accomplishments Performance Measures**

No Accomplishments Performance Measures found.

# **Beneficiaries Performance Measures**



Activity Locations					
Address	City	County	State	Zip	Status / Accept
			Indiana	-	Not Validated / N
Other Funding Sources Budge No Other Match Funding Sources					
Other Funding Sources					Amount
No Other Funding Sources Found					
Total Other Funding Sources					



DR2-SP-09-137B

**Activity Status:** 

Under Way

Alexandria

04/30/2013

Alexandria, City of

**Project Title:** 

**Projected End Date:** 

**Responsible Organization:** 

**Completed Activity Actual End Date:** 

water system

#### Activitiy Category:

**Project Number:** 

DR2-SP-09-137

**Projected Start Date:** 

10/01/2010

Benefit Type: Area ( )

#### National Objective: Low/Mod

Overall	Apr 1 thru Jun 30, 2012	To Date
Total Projected Budget from All Sources	N/A	\$984,000.00
Total Budget	\$0.00	\$984,000.00
Total Obligated	\$0.00	\$984,000.00
Total Funds Drawdown	\$133,610.00	\$785,980.00
Program Funds Drawdown	\$133,610.00	\$785,980.00
Program Income Drawdown	\$0.00	\$0.00
Program Income Received	\$0.00	\$0.00
Total Funds Expended	\$133,610.00	\$785,980.00
Alexandria, City of	\$133,610.00	\$785,980.00
Match Contributed	\$0.00	\$0.00

## **Activity Description:**

The City of Alexandria will construct a new water tower to increase water capacity and water pressure. A new 500,000 gallon tower is planned that is a standard base tower with six pedestals. Construction will include on-site preparation, installation of the SCADA controls, the water line, painting the exterior and lining the interior of the tower. The water tower construction will contribute greatly to the long-term economic development of the Disaster Affected area.

## **Location Description:**

Alexandria, IN

## **Activity Progress Narrative:**

A final inspection meeting has been set for Tuesday, July 3rd at 10am.

# **Accomplishments Performance Measures**

	This Report Period	Cumulative Actual Total / Expected
	Total	Total
# of Public Facilities	0	0/1
# of Linear feet of Public Improvement	0	0/150



No Beneficiaries Performance Measures found.

# **Activity Locations**

No Activity Locations found.

# **Other Funding Sources Budgeted - Detail**

# No Other Match Funding Sources Found

Other Funding Sources No Other Funding Sources Found Total Other Funding Sources



DR2-SP-09-138A water facilities

**Activity Status:** 

**Projected End Date:** 

**Responsible Organization:** 

**Completed Activity Actual End Date:** 

Under Way Project Title:

Bainbridge

04/30/2013

Bainbridge

#### Activitiy Category:

Construction/reconstruction of water/sewer lines or systems

**Project Number:** 

DR2-SP-09-138

**Projected Start Date:** 

10/01/2010

Benefit Type: Area ( )

#### National Objective: Low/Mod

Overall	Apr 1 thru Jun 30, 2012	To Date
Total Projected Budget from All Sources	N/A	\$917,500.00
Total Budget	\$0.00	\$917,500.00
Total Obligated	\$0.00	\$917,500.00
Total Funds Drawdown	\$232,901.35	\$896,371.25
Program Funds Drawdown	\$232,901.35	\$896,371.25
Program Income Drawdown	\$0.00	\$0.00
Program Income Received	\$0.00	\$0.00
Total Funds Expended	\$232,901.35	\$896,371.25
Bainbridge	\$232,901.35	\$896,371.25
Match Contributed	\$0.00	\$0.00

## **Activity Description:**

The Town of Bainbridge will use grant funds to make improvements to the water system. The proposed water system improvements include the following: complete rehabilitation of the interior and exterior of the existing 150,000 gallon elevated storage tank, replacement of all 380 existing meters with new radio read meters and improvements at the water treatment plant including installation of a new filter, replacement of the media in the existing filters, replacement of the high service pumps, chlorination system, electrical and SCADA systems. The water improvements project will greatly contribute to the long-term economic development of the Disaster affected area.

## **Location Description:**

201 North Grant Avenue, Bainbridge IN

## **Activity Progress Narrative:**

The project is now completed, including the water treatment plant improvements, the rehab of existing water storage tank, and the new automated metering system.

## **Accomplishments Performance Measures**

	This Report Period	Cumulative Actual Total / Expected
	Total	Total
# of Public Facilities	0	0/1



No Beneficiaries Performance Measures found.

# **Activity Locations**

No Activity Locations found.

# **Other Funding Sources Budgeted - Detail**

# No Other Match Funding Sources Found

Other Funding Sources No Other Funding Sources Found Total Other Funding Sources



DR2-SP-09-139A Sewer Facilities

#### **Activitiy Category:**

#### Construction/reconstruction of water/sewer lines or systems

**Project Number:** 

DR2-SP-09-139

**Projected Start Date:** 

10/03/2010

Benefit Type: Area ( )

#### National Objective: Low/Mod

Activity Status: Under Way Project Title: Berne, City of Projected End Date: 04/30/2012 Completed Activity Actual End Date:

#### **Responsible Organization:**

Berne, City of

Overall	Apr 1 thru Jun 30, 2012	To Date
Total Projected Budget from All Sources	N/A	\$953,081.16
Total Budget	\$0.00	\$953,081.16
Total Obligated	(\$6,918.84)	\$953,081.16
Total Funds Drawdown	\$295,459.86	\$953,081.16
Program Funds Drawdown	\$295,459.86	\$953,081.16
Program Income Drawdown	\$0.00	\$0.00
Program Income Received	\$0.00	\$0.00
Total Funds Expended	\$295,459.86	\$953,081.16
Berne, City of	\$295,459.86	\$953,081.16
Match Contributed	\$0.00	\$0.00

## **Activity Description:**

The City of Berne will use grant funds to make sanitary and storm water sewer system improvements through the construction of newer sewer lines and the addition of new sewer lining, in order to replace the existing combined sewer in the two designated areas. The grant funding will also be used to rehabilitate an existing lift station by lining the walls with hydrogen sulfite resistant epoxy coating, as well as adding the necessary electrical couplings so that the station an operate on the city&rsquos portable generator in emergency situations. The improvements made to the sanitary and storm water sewer system are crucial to the long-term econimic recovery of the Disaster Affected Area.

#### **Location Description:**

Buckeye Street and Columbia, Berne, IN Franklin Street and Hendricks Street, Berne, IN US 27 and Jerome

#### **Activity Progress Narrative:**

Project is 100% complete. Final draw on 5/11/2012.

## **Accomplishments Performance Measures**

#### No Accomplishments Performance Measures found.



No Beneficiaries Performance Measures found.

# **Activity Locations**

No Activity Locations found.

# **Other Funding Sources Budgeted - Detail**

No Other Match Funding Sources Found

## Other Funding Sources No Other Funding Sources Found Total Other Funding Sources



Activitiy Category:	Activity Status:	
Administration	Under Way	
Project Number:	Project Title:	
DR2-SP-09-140	Bicknell, City of	
Projected Start Date:	Projected End Date:	
10/06/2010	04/30/2012	
Benefit Type: ()	Completed Activity Actual End Date:	
National Objective:	Responsible Organization:	
N/A	Bicknell, City of	
Overall	Apr 1 thru Jun 30, 2012	To Date
Total Projected Budget from All Sources	N/A	\$33,000.00
Total Budget	\$0.00	\$33,000.00
Total Obligated	\$0.00	\$33,000.00
Total Funds Drawdown	\$2,600.00	\$33,000.00
Program Funds Drawdown	\$2,600.00	\$33,000.00
Program Income Drawdown	\$0.00	\$0.00
Program Income Received	\$0.00	\$0.00
Total Funds Expended	\$2,600.00	\$33,000.00
Bicknell, City of	\$2,600.00	\$33,000.00

## **Activity Description:**

local administration of a water utility system improvement project

## **Location Description:**

Southern Indiana Development Commission PO Box 442 Loogootee, IN 47553

#### **Activity Progress Narrative:**

Grant administration is ongoing.

## **Accomplishments Performance Measures**

No Accomplishments Performance Measures found.

# **Beneficiaries Performance Measures**



# **Other Funding Sources Budgeted - Detail**

# No Other Match Funding Sources Found

#### **Other Funding Sources**

No Other Funding Sources Found Total Other Funding Sources



DR2-SP-09-140B water system improvements

Activitiy	Category:
-----------	-----------

#### Construction/reconstruction of water/sewer lines or systems

**Project Number:** 

DR2-SP-09-140

**Projected Start Date:** 

10/06/2010

Benefit Type: Area ( )

#### National Objective: Low/Mod

Activity Status:
Under Way
Project Title:
Bicknell, City of
Projected End Date:
04/30/2012
Completed Activity Actual End Date:

## **Responsible Organization:**

Bicknell, City of

Overall	Apr 1 thru Jun 30, 2012	To Date
Total Projected Budget from All Sources	N/A	\$967,000.00
Total Budget	\$0.00	\$967,000.00
Total Obligated	\$0.00	\$967,000.00
Total Funds Drawdown	\$26,750.62	\$965,396.11
Program Funds Drawdown	\$26,750.62	\$965,396.11
Program Income Drawdown	\$0.00	\$0.00
Program Income Received	\$0.00	\$0.00
Total Funds Expended	\$26,750.62	\$965,396.11
Bicknell, City of	\$26,750.62	\$965,396.11
Match Contributed	\$0.00	\$0.00

# **Activity Description:**

The City will use grant funds to make improvements to the drinking water system. The main 10&rdquo supply line will be replaced as it has deteriorated and has been repaired numerous times. At the conclusion of the project a total of 13,600 LF of new line will be installed. The drinking water system improvements are crucial to the long-term economic recovery of the Disaster Affected Area.

## **Location Description:**

John Street, Murlin Street, Second St., Cleveland St., alley between 2nd and 3rd, and along SR 67 in Bicknell Indiana.

## **Activity Progress Narrative:**

Construction is complete. Monitoring scheduled.

# **Accomplishments Performance Measures**

	This Report Period	Cumulative Actual Total / Expected
	Total	Total
# of Public Facilities	0	0/1
# of Linear feet of Public Improvement	0	0/13600



No Beneficiaries Performance Measures found.

# **Activity Locations**

No Activity Locations found.

# **Other Funding Sources Budgeted - Detail**

# No Other Match Funding Sources Found

Other Funding Sources No Other Funding Sources Found Total Other Funding Sources



Activitiy Category:	Activity Status:	
Administration	Under Way	
Project Number:	Project Title:	
DR2-SP-09-141	Bourbon	
Projected Start Date:	Projected End Date:	
10/12/2010	04/30/2012	
Benefit Type: ()	Completed Activity Actual End Date:	
National Objective:	Responsible Organization:	
N/A	Bourbon, Town of	
Overall	Apr 1 thru Jun 30, 2012	To Date
Overall Total Projected Budget from All Sources	<b>Apr 1 thru Jun 30, 2012</b> N/A	<b>To Date</b> \$24,000.00
	-	
Total Projected Budget from All Sources	N/A	\$24,000.00
Total Projected Budget from All Sources Total Budget	N/A \$0.00	\$24,000.00 \$24,000.00
Total Projected Budget from All Sources Total Budget Total Obligated	N/A \$0.00 \$0.00	\$24,000.00 \$24,000.00 \$24,000.00
Total Projected Budget from All Sources Total Budget Total Obligated Total Funds Drawdown	N/A \$0.00 \$0.00 \$0.00	\$24,000.00 \$24,000.00 \$24,000.00 \$24,000.00
Total Projected Budget from All Sources Total Budget Total Obligated Total Funds Drawdown Program Funds Drawdown	N/A \$0.00 \$0.00 \$0.00 \$0.00	\$24,000.00 \$24,000.00 \$24,000.00 \$24,000.00 \$24,000.00
Total Projected Budget from All Sources Total Budget Total Obligated Total Funds Drawdown Program Funds Drawdown Program Income Drawdown	N/A \$0.00 \$0.00 \$0.00 \$0.00 \$0.00	\$24,000.00 \$24,000.00 \$24,000.00 \$24,000.00 \$24,000.00 \$0.00
Total Projected Budget from All Sources Total Budget Total Obligated Total Funds Drawdown Program Funds Drawdown Program Income Drawdown Program Income Received	N/A \$0.00 \$0.00 \$0.00 \$0.00 \$0.00 \$0.00	\$24,000.00 \$24,000.00 \$24,000.00 \$24,000.00 \$24,000.00 \$0.00 \$0.00

## **Activity Description:**

local administration of a wasterwater improvement project

## **Location Description:**

Priority Project Resources, Inc. 531 Sycamore Trace Greensburg, IN 47240

## **Activity Progress Narrative:**

grant admin is ongoing

# **Accomplishments Performance Measures**

No Accomplishments Performance Measures found.

# **Beneficiaries Performance Measures**



Activity Locations					
Address	City	County	State	Zip	Status / Accept
			Indiana	-	Not Validated / N
Other Funding Sources Budge No Other Match Funding Sources					
Other Funding Sources					Amount
No Other Funding Sources Found					
Total Other Funding Sources					



DR2-SP-09-141B

wastewater system improvements

**Actual End Date:** 

**To Date** \$776,000.00 \$776,000.00 \$776,000.00 \$776,000.00 \$0.00 \$0.00

\$776,000.00

\$776,000.00

\$0.00

Activity Status:
Under Way
Project Title:
Bourbon
Projected End Date:
04/30/2012
Completed Activity Actual E
Responsible Organization:
Bourbon, Town of
Apr 1 thru Jun 30, 2012
N/A
\$0.00
\$0.00
\$63,967.00
\$63,967.00
\$0.00
\$0.00
\$63,967.00

Bourbon, Town of

#### **Match Contributed**

#### **Activity Description:**

The town will use grant funds to make improvements to the wastewater treatment system. During wet weather events the Ecker Avenue station, which collects 100% of the town&rsquos wastewater, does not work properly. The pump station will be entirely replaced at the current site. This will allow the community to meet IDEM requirements. These wastewater treatment system improvements are crucial to the long-term economic recovery of the disaster-affected area.

\$63,967.00

\$0.00

## **Location Description:**

Bourbon, Marshall County, Indiana at the southern point of the community at Ecker Avenue lift station

#### **Activity Progress Narrative:**

Project is complete. Waiting to release retainage.

## **Accomplishments Performance Measures**

	This Report Period	Cumulative Actual Total / Expected
	Total	Total
# of Public Facilities	0	0/1



No Beneficiaries Performance Measures found.

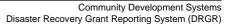
# **Activity Locations**

No Activity Locations found.

# **Other Funding Sources Budgeted - Detail**

No Other Match Funding Sources Found

Other Funding Sources No Other Funding Sources Found Total Other Funding Sources





DR2-SP-09-142A

Admin

# Grantee Activity Number: Activity Title:

**Activitiy Category: Activity Status:** Administration Completed **Project Number: Project Title:** DR2-SP-09-142 Brookston **Projected End Date: Projected Start Date:** 10/06/2010 04/30/2012 **Completed Activity Actual End Date: Benefit Type:** () National Objective: **Responsible Organization:** N/A Brookston, Town of **Overall** Apr 1 thru Jun 30, 2012 To Date **Total Projected Budget from All Sources** N/A \$25,500.00 **Total Budget** \$0.00 \$25,500.00 **Total Obligated** \$0.00 \$25,500.00 **Total Funds Drawdown** \$0.00 \$25,500.00 **Program Funds Drawdown** \$0.00 \$25,500.00 **Program Income Drawdown** \$0.00 \$0.00 **Program Income Received** \$0.00 \$0.00 \$25,500.00 **Total Funds Expended** \$0.00 Brookston, Town of \$0.00 \$25,500.00

\$0.00

Match Contributed

### **Activity Description:**

Admin

### **Location Description:**

VLP Grant Admins Lagoda, IN

#### **Activity Progress Narrative:**

Grant administration is ongoing.

### **Accomplishments Performance Measures**

### No Accomplishments Performance Measures found.

### **Beneficiaries Performance Measures**

No Beneficiaries Performance Measures found.

\$0.00



Activity Locations					
Address	City	County	State	Zip	Status / Accept
			Indiana	-	Not Validated / N
Other Funding Sources Budge No Other Match Funding Sources					
Other Funding Sources					Amount
No Other Funding Sources Found					
Total Other Funding Sources					



DR2-SP-09-142B Sewer Facilities

**Activity Status:** 

**Project Title:** 

**Projected End Date:** 

Brookston, Town of

**Responsible Organization:** 

**Completed Activity Actual End Date:** 

Completed

Brookston

04/30/2012

#### Activitiy Category:

**Project Number:** 

DR2-SP-09-142

**Projected Start Date:** 

10/06/2010

Benefit Type: Area ( )

#### National Objective: Low/Mod

Overall	Apr 1 thru Jun 30, 2012	To Date
Total Projected Budget from All Sources	N/A	\$730,780.33
Total Budget	\$0.00	\$730,780.33
Total Obligated	\$0.00	\$749,500.00
Total Funds Drawdown	\$0.00	\$730,780.33
Program Funds Drawdown	\$0.00	\$730,780.33
Program Income Drawdown	\$0.00	\$0.00
Program Income Received	\$0.00	\$0.00
Total Funds Expended	\$0.00	\$730,780.33
Brookston, Town of	\$0.00	\$730,780.33
Match Contributed	\$0.00	\$0.00

### **Activity Description:**

The Town of Brookston will use the grant funds to make infrastructure improvements to the town&rsquos sanitary sewer collections system through a sewer relining project. The plan includes slip-lining and relining existing sanitary lines, conducting point repairs of existing lines, rehabilitating manholes and conducting an assessment of existing lateral connection lines. These sanitary sewer collections system improvements are crucial to the long-term economic recovery of the Disaster Affected Area.

### **Location Description:**

Brookston, IN Ripley Street area

### **Activity Progress Narrative:**


Project monitored and final closeout documents submitted. Awaitting notification from OCRA that project closeout is complete.

### **Accomplishments Performance Measures**

### No Accomplishments Performance Measures found.



Activity Locations					
Address	City	County	State	Zip	Status / Accept
			Indiana	-	Not Validated / N
Other Funding Sources Budg	•				
Other Funding Sources					Amount
No Other Funding Sources Found					
Total Other Funding Sources					





Activitiy Category:	Activity Status:	
Administration	Under Way	
Project Number:	Project Title:	
DR2-SP-09-143	Camden	
Projected Start Date:	Projected End Date:	
10/08/2010	04/30/2012	
Benefit Type:	Completed Activity Actual I	End Date:
National Objective:	Responsible Organization:	
N/A	Camden, Town of	
Overall	Apr 1 thru Jun 30, 2012	To Date
Overall Total Projected Budget from All Sources	<b>Apr 1 thru Jun 30, 2012</b> N/A	<b>To Date</b> \$24,825.00
Total Projected Budget from All Sources	N/A	\$24,825.00
Total Projected Budget from All Sources Total Budget	N/A \$0.00	\$24,825.00 \$24,825.00
Total Projected Budget from All Sources Total Budget Total Obligated	N/A \$0.00 \$0.00	\$24,825.00 \$24,825.00 \$24,825.00
Total Projected Budget from All Sources Total Budget Total Obligated Total Funds Drawdown	N/A \$0.00 \$0.00 \$0.00	\$24,825.00 \$24,825.00 \$24,825.00 \$24,825.00
Total Projected Budget from All Sources Total Budget Total Obligated Total Funds Drawdown Program Funds Drawdown	N/A \$0.00 \$0.00 \$0.00 \$0.00	\$24,825.00 \$24,825.00 \$24,825.00 \$24,825.00 \$24,825.00
Total Projected Budget from All Sources Total Budget Total Obligated Total Funds Drawdown Program Funds Drawdown Program Income Drawdown	N/A \$0.00 \$0.00 \$0.00 \$0.00 \$0.00	\$24,825.00 \$24,825.00 \$24,825.00 \$24,825.00 \$24,825.00 \$24,825.00
Total Projected Budget from All Sources Total Budget Total Obligated Total Funds Drawdown Program Funds Drawdown Program Income Drawdown Program Income Received	N/A \$0.00 \$0.00 \$0.00 \$0.00 \$0.00 \$0.00	\$24,825.00 \$24,825.00 \$24,825.00 \$24,825.00 \$24,825.00 \$0.00 \$0.00

### **Activity Description:**

local administration of a water system rehabilitation project.

### **Location Description:**

VLP Grant Administration PO Box 308 Ladoga, Indiana 47954-0308

### **Activity Progress Narrative:**

Grant administration is ongoing.

### **Accomplishments Performance Measures**

No Accomplishments Performance Measures found.

### **Beneficiaries Performance Measures**



Activity Locations					
Address	City	County	State	Zip	Status / Accept
			Indiana	-	Not Validated / N
Other Funding Sources Budge No Other Match Funding Sources					
Other Funding Sources					Amount
No Other Funding Sources Found					
Total Other Funding Sources					



DR2-SP-09-143B water system rehabilitation

**Activity Status:** 

**Projected End Date:** 

**Responsible Organization:** 

**Completed Activity Actual End Date:** 

Under Way Project Title:

Camden

04/30/2012

Camden, Town of

Activitiy	Category:
-----------	-----------

Construction/reconstruction of water/sewer lines or systems

**Project Number:** 

DR2-SP-09-143

**Projected Start Date:** 

10/08/2010

Benefit Type: Area ( )

#### National Objective: Low/Mod

Overall	Apr 1 thru Jun 30, 2012	To Date
Total Projected Budget from All Sources	N/A	\$713,050.00
Total Budget	\$0.00	\$713,050.00
Total Obligated	\$0.00	\$713,050.00
Total Funds Drawdown	\$288,386.86	\$712,965.00
Program Funds Drawdown	\$288,386.86	\$712,965.00
Program Income Drawdown	\$0.00	\$0.00
Program Income Received	\$0.00	\$0.00
Total Funds Expended	\$288,386.86	\$712,965.00
Camden, Town of	\$288,386.86	\$712,965.00
Match Contributed	\$0.00	\$0.00

# **Activity Description:**

Most of the Town&rsquos water system has undergone major upgrades but the water mains have not. Breaks in the mains are becoming frequent and the majority of the water mains are 2&rdquo and 4&rdquo mains made of cast iron. These mains are not capable of handling the volume or pressure needed to handle the town&rsquos water needs and will be replaced. The Town will also replace six inoperable fire hydrants that are so aged that parts can no longer be found. These water system improvements are crucial to the long-term economic recovery of the Disaster Affected Area.

### **Location Description:**

various locations throughout the town of Camden Indiana

### **Activity Progress Narrative:**

Construction is complete. Closeout documents submitting, waiting on monitoring scheduling.

	This Report Period	Cumulative Actual Total / Expected
	Total	Total
# of Public Facilities	0	0/1
# of Linear feet of Public Improvement	0	0/8778



No Beneficiaries Performance Measures found.

# **Activity Locations**

No Activity Locations found.

# **Other Funding Sources Budgeted - Detail**

# No Other Match Funding Sources Found

Other Funding Sources No Other Funding Sources Found Total Other Funding Sources



DR2-SP-09-144A Sewer and Water Facilities

#### Activitiy Category:

Construction/reconstruction of water/sewer lines or systems

**Project Number:** 

DR2-SP-09-144

**Projected Start Date:** 

10/08/2010

Benefit Type: Area ( )

#### National Objective: Low/Mod

Activity Status: Under Way Project Title: Center Point Projected End Date: 04/30/2012 Completed Activity Actual End Date:

#### **Responsible Organization:**

Center Point, Town of

Overall	Apr 1 thru Jun 30, 2012	To Date
Total Projected Budget from All Sources	N/A	\$956,530.00
Total Budget	\$0.00	\$956,530.00
Total Obligated	\$0.00	\$956,530.00
Total Funds Drawdown	\$88,356.02	\$469,644.89
Program Funds Drawdown	\$88,356.02	\$469,644.89
Program Income Drawdown	\$0.00	\$0.00
Program Income Received	\$0.00	\$0.00
Total Funds Expended	\$88,356.02	\$469,644.89
Center Point, Town of	\$88,356.02	\$469,644.89
Match Contributed	\$0.00	\$0.00

### **Activity Description:**

The Town of Center Point is will make improvements to both its water and wastewater systems. The proposed wastewater improvements include: replacement of the existing main lift station with a new wet well structure, chart recorder, valve vault and controls, and new higher capacity pumps to eliminate overflows; replacement of the existing flow division structure at the treatment plant; replacement of the effluent structure at the lagoons; installation of a UV disinfection structure and other improvements. Water system improvements include: replacement of the existing booster station with and above ground booster station that will house two pumps, back-up power source, radio based controls and 5,280 LF of water main replacement. These wastewater and water system improvements are crucial to the long-term economic recovery of the Disaster Affected Area.

### **Location Description:**

vaious locations throughout Center Point

### **Activity Progress Narrative:**

Project 98% complete. Water system is full operational. The wastewater treatment is 95% comeplete- contractor is in the process of acquiring materials to complete final change orders, expected to be complete by July 2012.

	This Report Period	<b>Cumulative Actual Total / Expected</b>
	Total	Total
# of Public Facilities	0	0/2
# of Linear feet of Public Improvement	0	0/5280



# of Linear miles of Public	0	0/0
Activity funds eligible for DREF (Ike	0	0/0

# **Beneficiaries Performance Measures** No Beneficiaries Performance Measures found.

# **Activity Locations**

No Activity Locations found.

# Other Funding Sources Budgeted - Detail No Other Match Funding Sources Found

#### **Other Funding Sources**

No Other Funding Sources Found Total Other Funding Sources





DR2-SP-09-145A

Admin

# **Grantee Activity Number: Activity Title:**

**Activitiy Category: Activity Status:** Under Way Administration **Project Number: Project Title:** DR2-SP-09-145 Chalmers **Projected End Date: Projected Start Date:** 10/08/2010 04/30/2012 **Benefit Type: Completed Activity Actual End Date:** () National Objective: **Responsible Organization:** N/A Chalmers, Town of Apr 1 thru .lun 30 2012 **Overall** To Date

Overall	Apr 1 thru Jun 30, 2012	To Date
Total Projected Budget from All Sources	N/A	\$30,900.00
Total Budget	\$0.00	\$30,900.00
Total Obligated	\$0.00	\$30,900.00
Total Funds Drawdown	\$0.00	\$30,900.00
Program Funds Drawdown	\$0.00	\$30,900.00
Program Income Drawdown	\$0.00	\$0.00
Program Income Received	\$0.00	\$0.00
Total Funds Expended	\$0.00	\$28,400.00
Chalmers, Town of	\$0.00	\$28,400.00
Match Contributed	\$0.00	\$0.00

# **Activity Description:**

Admin

# **Location Description:**

**RP** Murphy and Assoc 1501 N Binkley Rd Larwill

# **Activity Progress Narrative:**

Grant administration is ongoing.

# **Accomplishments Performance Measures**

No Accomplishments Performance Measures found.

# **Beneficiaries Performance Measures**



Activity Locations					
Address	City	County	State	Zip	Status / Accept
			Indiana	-	Not Validated / N
Other Funding Sources Budgete No Other Match Funding Sources F					
Other Funding Sources					Amount
No Other Funding Sources Found					
Total Other Funding Sources					



DR2-SP-09-145B Water Faclities

**Activity Status:** 

Under Way

Chalmers

04/30/2012

**Project Title:** 

**Projected End Date:** 

Chalmers, Town of

**Responsible Organization:** 

**Completed Activity Actual End Date:** 

#### **Activitiy Category:**

Construction/reconstruction of water/sewer lines or systems

**Project Number:** 

DR2-SP-09-145

**Projected Start Date:** 

10/08/2010

Benefit Type: Area ( )

#### National Objective: Low/Mod

Overall	Apr 1 thru Jun 30, 2012	To Date
Total Projected Budget from All Sources	N/A	\$900,000.00
Total Budget	\$0.00	\$900,000.00
Total Obligated	\$0.00	\$900,000.00
Total Funds Drawdown	\$66,799.36	\$899,100.00
Program Funds Drawdown	\$66,799.36	\$899,100.00
Program Income Drawdown	\$0.00	\$0.00
Program Income Received	\$0.00	\$0.00
Total Funds Expended	\$64,299.36	\$899,100.00
Chalmers, Town of	\$64,299.36	\$899,100.00
Match Contributed	\$0.00	\$0.00

### **Activity Description:**

The Town of Chalmers will make multiple improvements to their water system to enhance the quality and volume of water available to residents. These improvements include: the replacement of high-service and well pumps; the rehabilitation well screens; the installation of a new concrete basin with an aerator and blower motor; new chemical additions; a filter plant enlargement; and water line work. These water system improvements are crucial to the long-term economic recovery of the Disaster Affected Area.

### **Location Description:**

Chalmers WTP

### **Activity Progress Narrative:**

Construction is ongoing; 2nd quarter \$930,000 drawn and received.

	This Report Period	Cumulative Actual Total / Expected
	Total	Total
# of Public Facilities	0	0/1
# of Linear feet of Public Improvement	0	0/0



No Beneficiaries Performance Measures found.

# **Activity Locations**

No Activity Locations found.

# **Other Funding Sources Budgeted - Detail**

# No Other Match Funding Sources Found

Other Funding Sources No Other Funding Sources Found Total Other Funding Sources



# DR2-SP-09-146A Admin

**Activity Status:** 

Under Way

04/30/2012

**Project Title:** 

**Clark County Commissioners Projected End Date:** 

**Responsible Organization:** 

**Clark County Commissioners** 

**Completed Activity Actual End Date:** 

# **Activitiy Category:** Administration **Project Number:** DR2-SP-09-146 **Projected Start Date:** 10/07/2010 **Benefit Type:**

# ()

National Objective:

# N/A

Overall	Apr 1 thru Jun 30, 2012	To Date
Total Projected Budget from All Sources	N/A	\$25,490.00
Total Budget	\$0.00	\$25,490.00
Total Obligated	\$0.00	\$25,490.00
Total Funds Drawdown	\$0.00	\$14,245.00
Program Funds Drawdown	\$0.00	\$14,245.00
Program Income Drawdown	\$0.00	\$0.00
Program Income Received	\$0.00	\$0.00
Total Funds Expended	\$0.00	\$14,245.00
Clark County Commissioners	\$0.00	\$14,245.00
Match Contributed	\$0.00	\$0.00

# **Activity Description:**

Admin

# **Location Description:**

River Hills Econimic Development District and Regional Planning Commission 300 Spring Street, Suite 2A Jeffersonville, IN

# **Activity Progress Narrative:**

Grantadministration is ongoing.

# **Accomplishments Performance Measures**

No Accomplishments Performance Measures found.

# **Beneficiaries Performance Measures**



Activity Locations					
Address	City	County	State	Zip	Status / Accept
			Indiana	-	Not Validated / N
Other Funding Sources Budge No Other Match Funding Sources					
Other Funding Sources					Amount
No Other Funding Sources Found					
Total Other Funding Sources					



DR2-SP-09-146B Sewer Facilities

#### Activitiy Category:

#### Construction/reconstruction of water/sewer lines or systems

**Project Number:** 

DR2-SP-09-146

**Projected Start Date:** 

10/07/2010

Benefit Type: Area ( )

#### National Objective: Low/Mod

Activity Status: Under Way Project Title: Clark County Commissioners Projected End Date: 04/30/2012 Completed Activity Actual End Date:

#### **Responsible Organization:**

**Clark County Commissioners** 

Overall	Apr 1 thru Jun 30, 2012	To Date
Total Projected Budget from All Sources	N/A	\$859,510.00
Total Budget	\$0.00	\$859,510.00
Total Obligated	\$0.00	\$859,510.00
Total Funds Drawdown	\$239,688.10	\$801,318.62
Program Funds Drawdown	\$239,688.10	\$801,318.62
Program Income Drawdown	\$0.00	\$0.00
Program Income Received	\$0.00	\$0.00
Total Funds Expended	\$239,688.10	\$801,318.62
Clark County Commissioners	\$239,688.10	\$801,318.62
Match Contributed	\$0.00	\$0.00

### **Activity Description:**

The unincorporated area of Underwood is very rural and relies heavily on septic systems for sanitation. Many of these systems are failing and the County will use grant funds to extend sewer system service to the area. The proposed project includes the installation of a gravity sanitary sewer system. The system will consist of sanitary sewer lines flowing to a main collection pump station that will pump the waste to a wastewater collection system. A total of approximately 7,280 LF of force main will be installed as a result of this project. The construction of a gravity sanitary sewer system is crucial to the long-term economic recovery of the Disaster Affected Area.

### **Location Description:**

Underwood Clark County, IN

### **Activity Progress Narrative:**

Certificate of substantial completion has been received for this project. The final draw request is being prepared, and the final pay application from the contrawctor has been received and approved by the engineer and the county.

	This Report Period	<b>Cumulative Actual Total / Expected</b>
	Total	Total
# of Public Facilities	0	0/1
# of Linear feet of Public Improvement	0	0/7280



No Beneficiaries Performance Measures found.

# **Activity Locations**

No Activity Locations found.

# **Other Funding Sources Budgeted - Detail**

# No Other Match Funding Sources Found

Other Funding Sources No Other Funding Sources Found Total Other Funding Sources



Activitiy Category:	Activity Status:		
Administration	Under Way		
Project Number:	Project Title:		
DR2-SP-09-148	Crawford County		
Projected Start Date:	Projected End Date:		
10/01/2010	04/30/2012		
Benefit Type: ()	Completed Activity Actual End Date:		
National Objective:	Responsible Organization:		
N/A	Crawford County		
Overall	Apr 1 thru Jun 30, 2012	To Date	
Total Projected Budget from All Sources	N/A	\$30,500.00	
Total Budget	\$0.00	\$30,500.00	
Total Obligated	\$0.00	\$30,500.00	
Total Funds Drawdown	\$0.00	\$19,000.00	
Program Funds Drawdown	\$0.00	\$19,000.00	
Program Income Drawdown	\$0.00	\$0.00	
Program Income Received	\$0.00	\$0.00	
		<b>.</b>	
Total Funds Expended	\$0.00	\$19,000.00	
Total Funds Expended Crawford County	\$0.00 \$0.00	\$19,000.00 \$19,000.00	

### **Activity Description:**

local administration of a drinking water improvement project.

### **Location Description:**

Indiana 15 Regional Planning Commission 221 E. First Street Ferdinand, IN 47532

### **Activity Progress Narrative:**

Grant administration is ongoing.

# **Accomplishments Performance Measures**

No Accomplishments Performance Measures found.

# **Beneficiaries Performance Measures**



Activity Locations					
Address	City	County	State	Zip	Status / Accept
			Indiana	-	Not Validated / N
Other Funding Sources Budgete No Other Match Funding Sources F					
Other Funding Sources					Amount
No Other Funding Sources Found					
Total Other Funding Sources					



DR2-SP-09-148B drinking water system improvements

**Activity Status:** 

Under Way

04/30/2012

**Project Title:** 

Crawford County

Crawford County

**Projected End Date:** 

**Responsible Organization:** 

**Completed Activity Actual End Date:** 

Activitiy	Category:
-----------	-----------

Construction/reconstruction of water/sewer lines or systems

**Project Number:** 

DR2-SP-09-148

**Projected Start Date:** 

10/01/2010

Benefit Type: Area ( )

#### National Objective: Low/Mod

Overall	Apr 1 thru Jun 30, 2012	To Date
Total Projected Budget from All Sources	N/A	\$858,000.00
Total Budget	\$0.00	\$858,000.00
Total Obligated	\$0.00	\$858,000.00
Total Funds Drawdown	\$88,563.70	\$672,568.84
Program Funds Drawdown	\$88,563.70	\$672,568.84
Program Income Drawdown	\$0.00	\$0.00
Program Income Received	\$0.00	\$0.00
Total Funds Expended	\$88,563.70	\$672,568.84
Crawford County	\$88,563.70	\$672,568.84
Match Contributed	\$0.00	\$0.00

# **Activity Description:**

Crawford County will use grant funds to make improvements to the drinking water system that serves the communities of Eckerty and the Town of English. Proposed improvements include the installation of a new 4&rdquo main, remove and dispose of an existing 15,000 gallon standpipe, replace the main in the slide areas with new restrained joint water main and installation of a new meter pit connection to the Town of English. These drinking water system improvements are crucial to the long-term economic recovery of the Disaster-Affected Area.

### **Location Description:**

Crawford County Indiana Golden Hollow Road, the communities of Eckerty and English, along SR64

### **Activity Progress Narrative:**

Activity is complete. Awaiting final draw.

	This Report Period	Cumulative Actual Total / Expected
	Total	Total
# of Public Facilities	0	0/1
# of Linear feet of Public Improvement	0	0/12000



No Beneficiaries Performance Measures found.

# **Activity Locations**

No Activity Locations found.

# **Other Funding Sources Budgeted - Detail**

# No Other Match Funding Sources Found

Other Funding Sources No Other Funding Sources Found Total Other Funding Sources



DR2-SP-09-148C Acquisition

**Activity Status:** 

Under Way

04/30/2013

**Project Title:** 

**Crawford County** 

**Projected End Date:** 

**Responsible Organization:** 

**Completed Activity Actual End Date:** 

#### Activitiy Category:

Acquisition - general **Project Number:** DR2-SP-09-148

Projected Start Date: 10/25/2010

Benefit Type: Area ( )

National Objective: Low/Mod

Low/Mod	Crawford County	
Overall	Apr 1 thru Jun 30, 2012	To Date
Total Projected Budget from All Sources	N/A	\$31,000.00
Total Budget	\$0.00	\$31,000.00
Total Obligated	\$0.00	\$0.00
Total Funds Drawdown	\$0.00	\$0.00
Program Funds Drawdown	\$0.00	\$0.00
Program Income Drawdown	\$0.00	\$0.00
Program Income Received	\$0.00	\$0.00
Total Funds Expended	\$0.00	\$0.00
Crawford County	\$0.00	\$0.00
Match Contributed	\$0.00	\$0.00

### **Activity Description:**

easments

### **Location Description:**

Crawford County

### **Activity Progress Narrative:**

Acquisition is complete.

	This Report Period	Cumulative Actual Total / Expected
	Total	Total
# of Properties	0	0/0
# of buildings (non-residential)	0	0/0
# of Parcels acquired by	0	0/0
# of Parcels acquired by admin	0	0/0
# of Parcels acquired voluntarily	0	0/0
Total acquisition compensation to	0	0/0



	/ Expected	e Actual Total / E	Cumulative		Report Period	This	
		Total			Total		
		0/0			0		# of Housing Units
						e Measures	Beneficiaries Performanc
	xpected	ctual Total / Expe	Cumulative Act		port Period	This Re	
Low/Mod%	Total	Mod	Low	Total	Mod	Low	
0	0/0	0/0	0/0	0	0	0	# of Permanent Jobs Created
	Total	Mod	Low		Mod	This Re Low	

Activity L	_ocations
------------	-----------

Address	City	County	State	Zip	Status / Accept
			Indiana	-	Not Validated / N

# Other Funding Sources Budgeted - Detail

# No Other Match Funding Sources Found

#### **Other Funding Sources**

No Other Funding Sources Found Total Other Funding Sources



DR2-SP-09-149A Wastewater improvement project

> Under Way **Project Title:**

04/30/2012

**Activity Status:** 

Culver, Town of

**Projected End Date:** 

**Completed Activity Actual End Date:** 

Activitiy	Category:
-----------	-----------

#### Construction/reconstruction of water/sewer lines or systems

**Project Number:** 

DR2-SP-09-149

**Projected Start Date:** 

10/12/2010

**Benefit Type:** Area ()

#### Nati Low/

National Objective:	Responsible Organization:	
Low/Mod	Culver, Town of	
Overall	Apr 1 thru Jun 30, 2012	To Date
Total Projected Budget from All Sources	N/A	\$994,000.00
Total Budget	\$0.00	\$994,000.00
Total Obligated	\$0.00	\$994,000.00
Total Funds Drawdown	\$62,826.16	\$994,000.00
Program Funds Drawdown	\$62,826.16	\$994,000.00
Program Income Drawdown	\$0.00	\$0.00
Program Income Received	\$0.00	\$0.00
Total Funds Expended	\$62,826.16	\$994,000.00
Culver, Town of	\$62,826.16	\$994,000.00
Match Contributed	\$0.00	\$0.00

# **Activity Description:**

The Town&rsquos wastewater treatment system is aging and deteriorating and it has been cited by IDEM for violations related to their overflow by-passing and residents are experiencing back ups. To alleviate the problems the Town will utilize funds to complete the following elements: slip line/replace 1,560 LF of sewer line: replace the entire headworks system at the treatment plant; rehabilitate the aerator unit; install a new treatment cleaning system, equalization tank and sludge drying system. These sewer system improvements are crucial to the economic recovery of the Disaster Affected Area.

# **Location Description:**

Lake Shore Drive, Plymouth Street, Vandalia Street and at the wastewater treatment plant in Culver, Indiana

### **Activity Progress Narrative:**

Construction is complete. Closeout documentation will be submitted within the upcoming month.

	This Report Period	Cumulative Actual Total / Expected
	Total	Total
# of Public Facilities	0	0/1
# of Linear feet of Public Improvement	0	0/1560



No Beneficiaries Performance Measures found.

# **Activity Locations**

No Activity Locations found.

# **Other Funding Sources Budgeted - Detail**

# No Other Match Funding Sources Found

Other Funding Sources No Other Funding Sources Found Total Other Funding Sources



Activitiy Category:	Activity Status:		
Administration	Under Way		
Project Number:	Project Title:		
DR2-SP-09-150	English, Town of		
Projected Start Date:	Projected End Date:		
10/01/2010	04/30/2012		
Benefit Type: ()	Completed Activity Actual End Date:		
National Objective:	Responsible Organization:		
N/A	English, Town of		
Overall	Apr 1 thru Jun 30, 2012	To Date	
Total Projected Budget from All Sources	N/A	\$26,000.00	
Total Projected Budget from All Sources Total Budget	•	\$26,000.00 \$26,000.00	
	N/A		
Total Budget	N/A \$0.00	\$26,000.00	
Total Budget Total Obligated	N/A \$0.00 \$0.00	\$26,000.00 \$26,000.00	
Total Budget Total Obligated Total Funds Drawdown	N/A \$0.00 \$0.00 \$7,000.00	\$26,000.00 \$26,000.00 \$26,000.00	
Total Budget Total Obligated Total Funds Drawdown Program Funds Drawdown	N/A \$0.00 \$0.00 \$7,000.00 \$7,000.00	\$26,000.00 \$26,000.00 \$26,000.00 \$26,000.00	
Total Budget Total Obligated Total Funds Drawdown Program Funds Drawdown Program Income Drawdown	N/A \$0.00 \$0.00 \$7,000.00 \$7,000.00 \$0.00	\$26,000.00 \$26,000.00 \$26,000.00 \$26,000.00 \$0.00	
Total Budget Total Obligated Total Funds Drawdown Program Funds Drawdown Program Income Drawdown Program Income Received	N/A \$0.00 \$0.00 \$7,000.00 \$7,000.00 \$0.00 \$0.00	\$26,000.00 \$26,000.00 \$26,000.00 \$26,000.00 \$0.00 \$0.00	

### **Activity Description:**

local administration of a drinking water project

### **Location Description:**

IN 15 Regional Planning commission 221 E. First St. Ferdinand, IN 47532

**Activity Progress Narrative:** 

### **Accomplishments Performance Measures**

No Accomplishments Performance Measures found.

### **Beneficiaries Performance Measures**



# **Other Funding Sources Budgeted - Detail**

# No Other Match Funding Sources Found

#### **Other Funding Sources**

No Other Funding Sources Found Total Other Funding Sources



DR2-SP-09-150B drinking water system improvements

A att it Ctatura

#### Activitiy Category:

#### Construction/reconstruction of water/sewer lines or systems

**Project Number:** 

DR2-SP-09-150

**Projected Start Date:** 

10/01/2010

#### Benefit Type: Area ( )

#### National Objective: Low/Mod

Activity Status:
Under Way
Project Title:
English, Town of
Projected End Date:

04/30/2012

#### **Completed Activity Actual End Date:**

#### **Responsible Organization:**

English, Town of

Overall	Apr 1 thru Jun 30, 2012	To Date
Total Projected Budget from All Sources	N/A	\$744,500.00
Total Budget	\$0.00	\$744,500.00
Total Obligated	\$0.00	\$744,500.00
Total Funds Drawdown	\$45,613.98	\$742,959.77
Program Funds Drawdown	\$45,613.98	\$742,959.77
Program Income Drawdown	\$0.00	\$0.00
Program Income Received	\$0.00	\$0.00
Total Funds Expended	\$45,613.98	\$742,959.77
English, Town of	\$45,613.98	\$742,959.77
Match Contributed	\$0.00	\$0.00

### **Activity Description:**

The Town of English will use the grant funds to make improvements to the water system. The project entails installing a new water monitoring control system, replacing individual service meters and meter pits, making improvements to the existing booster station, and installing a new fire booster station. This water system improvements water system is crucial to the long-term economic recovery of the Distaster-Affected Area.

### **Location Description:**

locations within the Town of English Indiana

### **Activity Progress Narrative:**

All work complete and final payments have beendisbursed. Will submit closeout forms in July.

	This Report Period	<b>Cumulative Actual Total / Expected</b>
	Total	Total
# of Public Facilities	0	0/1



No Beneficiaries Performance Measures found.

# **Activity Locations**

No Activity Locations found.

### **Other Funding Sources Budgeted - Detail**

No Other Match Funding Sources Found

Other Funding Sources No Other Funding Sources Found Total Other Funding Sources





DR2-SP-09-151A Sewer Facilities

**Activity Status:** 

Under Way

04/30/2012

Fowler, Town of

Fowler

**Project Title:** 

**Projected End Date:** 

**Responsible Organization:** 

**Completed Activity Actual End Date:** 

#### Activitiy Category:

Construction/reconstruction of water/sewer lines or systems

**Project Number:** 

DR2-SP-09-151

**Projected Start Date:** 

10/06/2010

Benefit Type: Area ( )

#### National Objective: Low/Mod

Overall	Apr 1 thru Jun 30, 2012	To Date
Total Projected Budget from All Sources	N/A	\$925,770.00
Total Budget	\$0.00	\$925,770.00
Total Obligated	\$0.00	\$925,770.00
Total Funds Drawdown	\$67,018.26	\$925,770.00
Program Funds Drawdown	\$67,018.26	\$925,770.00
Program Income Drawdown	\$0.00	\$0.00
Program Income Received	\$0.00	\$0.00
Total Funds Expended	\$67,018.26	\$925,770.00
Fowler, Town of	\$67,018.26	\$925,770.00
Match Contributed	\$0.00	\$0.00

### **Activity Description:**

The Fowler wastewater project proposes to make critical improvements to the town&rsquos wastewater system. The project includes the following improvements: sludge drying bed rehabilitation, interceptor sewer lining, oxidation ditch effluent piping upgrade, the addition of a chlorine contact tank recirculation pump station, oxidation ditch wind and heat enclosure over the oxidation ditch, and the construction of 1,250 LF of new sanitary sewer lines. These wastewater system improvements are crucial to the long-term economic recovery of the Distaster-Affected Area.

### **Location Description:**

Fowler, IN

### **Activity Progress Narrative:**

Project is currently under construction and is nearly 98% comeplte. Awaiting NIPSCO, a sole source providerm to complete work.

	This Report Period	Cumulative Actual Total / Expected
	Total	Total
# of Public Facilities	0	0/1
# of Linear feet of Public Improvement	0	0/1250



No Beneficiaries Performance Measures found.

# **Activity Locations**

No Activity Locations found.

# **Other Funding Sources Budgeted - Detail**

# No Other Match Funding Sources Found

Other Funding Sources No Other Funding Sources Found Total Other Funding Sources





Activitiy Category:	Activity Status:	
Administration	Under Way	
Project Number:	Project Title:	
DR2-SP-09-152	Gosport, Town of	
Projected Start Date:	Projected End Date:	
10/12/2010	04/30/2012	
Benefit Type: ()	Completed Activity Actual I	End Date:
National Objective:	Responsible Organization:	
N/A	Gosport, Town of	
Overall	Area 4 three here 20, 0040	To Date
Overall	Apr 1 thru Jun 30, 2012	To Date
Total Projected Budget from All Sources	Apr 1 thru Jun 30, 2012 N/A	\$32,849.00
•••••	•	
Total Projected Budget from All Sources	N/A	\$32,849.00
Total Projected Budget from All Sources Total Budget	N/A \$0.00	\$32,849.00 \$32,849.00
Total Projected Budget from All Sources Total Budget Total Obligated	N/A \$0.00 \$0.00	\$32,849.00 \$32,849.00 \$32,849.00
Total Projected Budget from All Sources Total Budget Total Obligated Total Funds Drawdown	N/A \$0.00 \$0.00 \$20,000.00	\$32,849.00 \$32,849.00 \$32,849.00 \$32,849.00
Total Projected Budget from All Sources Total Budget Total Obligated Total Funds Drawdown Program Funds Drawdown	N/A \$0.00 \$0.00 \$20,000.00 \$20,000.00	\$32,849.00 \$32,849.00 \$32,849.00 \$32,849.00 \$32,849.00
Total Projected Budget from All Sources Total Budget Total Obligated Total Funds Drawdown Program Funds Drawdown Program Income Drawdown	N/A \$0.00 \$0.00 \$20,000.00 \$20,000.00 \$0.00	\$32,849.00 \$32,849.00 \$32,849.00 \$32,849.00 \$32,849.00 \$32,849.00 \$0.00
Total Projected Budget from All Sources Total Budget Total Obligated Total Funds Drawdown Program Funds Drawdown Program Income Drawdown Program Income Received	N/A \$0.00 \$0.00 \$20,000.00 \$20,000.00 \$0.00 \$0.00	\$32,849.00 \$32,849.00 \$32,849.00 \$32,849.00 \$32,849.00 \$0.00 \$0.00

### **Activity Description:**

local administration of a drinking water system improvement project

### **Location Description:**

Kenna Consulting and Management Group 6321 S. East Street Indianapolis, IN 46227

#### **Activity Progress Narrative:**

Grant administration is ongoing.

### **Accomplishments Performance Measures**

No Accomplishments Performance Measures found.

# **Beneficiaries Performance Measures**



# **Other Funding Sources Budgeted - Detail**

# No Other Match Funding Sources Found

#### **Other Funding Sources**

No Other Funding Sources Found Total Other Funding Sources



DR2-SP-09-152B Drinking water improvements

**Activity Status:** 

Under Way

04/30/2012

**Project Title:** 

Gosport, Town of

Gosport, Town of

**Projected End Date:** 

**Responsible Organization:** 

**Completed Activity Actual End Date:** 

#### Activitiy Category:

Construction/reconstruction of water/sewer lines or systems

**Project Number:** 

DR2-SP-09-152

**Projected Start Date:** 

10/12/2010

Benefit Type: Area ( )

#### National Objective: Low/Mod

Overall	Apr 1 thru Jun 30, 2012	To Date
Total Projected Budget from All Sources	N/A	\$962,131.00
Total Budget	\$0.00	\$962,131.00
Total Obligated	\$0.00	\$962,131.00
Total Funds Drawdown	\$10,271.12	\$899,226.80
Program Funds Drawdown	\$10,271.12	\$899,226.80
Program Income Drawdown	\$0.00	\$0.00
Program Income Received	\$0.00	\$0.00
Total Funds Expended	\$10,271.12	\$899,226.80
Gosport, Town of	\$10,271.12	\$899,226.80
Match Contributed	\$0.00	\$0.00

### **Activity Description:**

The Town of Gosport will use grant funds to make improvements to their drinking water system. The project includes the installation of 8,920 LF of 6&rdquo water main; installation of 18 6: valves; 12 connections of various sizes; backflow prevention; site and street restoration; and demolition of existing water mains. These drinking water system improvements are crucial to the long-term economic recovery of the Distaster-Affected Area.

### **Location Description:**

various locations throughout the Town of Gosport

### **Activity Progress Narrative:**

A two month extension was granted due to construction delays. Construction is now complete.

	This Report Period	Cumulative Actual Total / Expected
	Total	Total
# of Public Facilities	0	0/1
# of Linear feet of Public Improvement	0	0/8920



No Beneficiaries Performance Measures found.

## **Activity Locations**

No Activity Locations found.

# **Other Funding Sources Budgeted - Detail**

## No Other Match Funding Sources Found

Other Funding Sources No Other Funding Sources Found Total Other Funding Sources



DR2-SP-09-153A Sewer Facilities

**Activity Status:** 

Under Way

04/30/2012

Town of Hope

Hope

**Project Title:** 

**Projected End Date:** 

**Responsible Organization:** 

**Completed Activity Actual End Date:** 

#### Activitiy Category:

**Project Number:** 

DR2-SP-09-153

**Projected Start Date:** 

10/04/2010

Benefit Type: Area ( )

#### National Objective: Low/Mod

Overall	Apr 1 thru Jun 30, 2012	To Date
Total Projected Budget from All Sources	N/A	\$706,900.00
Total Budget	\$0.00	\$706,900.00
Total Obligated	\$0.00	\$706,900.00
Total Funds Drawdown	\$74,610.49	\$706,900.00
Program Funds Drawdown	\$74,610.49	\$706,900.00
Program Income Drawdown	\$0.00	\$0.00
Program Income Received	\$0.00	\$0.00
Total Funds Expended	\$74,610.49	\$706,900.00
Town of Hope	\$74,610.49	\$706,900.00
Match Contributed	\$0.00	\$0.00

## **Activity Description:**

The town of Hope will use grant funds to make improvements to the town&rsquos wastewater system. This project includes replacing approximately 3,180 lineal feet of existing waste water piping and adding improvements to the Waste Water Treatment Plant. The scope is to provide a reduction of inflow/filtration and improve the Waster Water Treatment Plant to meet IDEM&rsquos permitting requirements. These wastewater system improvements are crucial to the long-term economic recovery of the Distaster-Affected Area.

## **Location Description:**

Hope, IN

## **Activity Progress Narrative:**

Construction is complete. Awaiting monitoring for financial and administrative closeout.

	This Report Period	Cumulative Actual Total / Expected
	Total	Total
# of Public Facilities	0	0/1
# of Linear feet of Public Improvement	0	0/3180



No Beneficiaries Performance Measures found.

## **Activity Locations**

No Activity Locations found.

# **Other Funding Sources Budgeted - Detail**

## No Other Match Funding Sources Found

Other Funding Sources No Other Funding Sources Found Total Other Funding Sources



DR2-SP-09-154A Water Facilities

**Activity Status:** 

Under Way

Hymera

04/30/2012

Hymera, Town of

**Project Title:** 

**Projected End Date:** 

**Responsible Organization:** 

**Completed Activity Actual End Date:** 

Activitiy Ca	tegory:
--------------	---------

**Project Number:** 

DR2-SP-09-154

**Projected Start Date:** 

10/08/2010

Benefit Type: Area ( )

#### National Objective: Low/Mod

Overall	Apr 1 thru Jun 30, 2012	To Date
Total Projected Budget from All Sources	N/A	\$1,000,000.00
Total Budget	\$0.00	\$1,000,000.00
Total Obligated	\$0.00	\$1,000,000.00
Total Funds Drawdown	\$14,288.05	\$673,071.80
Program Funds Drawdown	\$14,288.05	\$673,071.80
Program Income Drawdown	\$0.00	\$0.00
Program Income Received	\$0.00	\$0.00
Total Funds Expended	\$14,288.05	\$673,071.80
Hymera, Town of	\$14,288.05	\$673,071.80
Match Contributed	\$0.00	\$0.00

## **Activity Description:**

The Town of Hymera&rsquos water system is approximately 70 years old and over the last few years the community has struggled with leaking mains, main breaks and inoperable meters. The proposed project will entail the replacement of approximately 8,050 LF of 6&rdquo main and about 3,850 of 4&rdquo main lines (12,000 LF total), installation of approximately 100 new meters and the replacement of 14 new hydrants. These wastewater system improvements are crucial to the economic recovery of the Disaster-Affected Area.

## **Location Description:**

various locations throughout Hymera

## **Activity Progress Narrative:**

The project work is 100% complete and the project is entering stage 1 closeout.

	This Report Period	Cumulative Actual Total / Expected
	Total	Total
# of Public Facilities	0	0/1
# of Linear feet of Public Improvement	0	0/12000



No Beneficiaries Performance Measures found.

## **Activity Locations**

No Activity Locations found.

# **Other Funding Sources Budgeted - Detail**

## No Other Match Funding Sources Found

Other Funding Sources No Other Funding Sources Found Total Other Funding Sources



DR2-SP-09-155A Sewer Facilities

#### **Activitiy Category:**

Construction/reconstruction of water/sewer lines or systems

**Project Number:** 

DR2-SP-09-155

**Projected Start Date:** 

10/03/2010

Benefit Type: Area ( )

#### National Objective: Low/Mod

Under Way **Project Title:** Jeffersonville, City of **Projected End Date:** 04/30/2012 **Completed Activity Actual End Date:** Provide Activity Actual End Date:

## **Responsible Organization:**

Jeffersonville, City of

**Activity Status:** 

Overall	Apr 1 thru Jun 30, 2012	To Date
Total Projected Budget from All Sources	N/A	\$941,650.00
Total Budget	\$0.00	\$941,650.00
Total Obligated	\$0.00	\$941,650.00
Total Funds Drawdown	\$31,824.12	\$941,650.00
Program Funds Drawdown	\$31,824.12	\$941,650.00
Program Income Drawdown	\$0.00	\$0.00
Program Income Received	\$0.00	\$0.00
Total Funds Expended	\$31,824.12	\$941,650.00
Jeffersonville, City of	\$31,824.12	\$941,650.00
Match Contributed	\$0.00	\$0.00

## **Activity Description:**

The City of Jeffersonville will use grant funds to alleviate combined sewer overflows within the project area. A Consent Decree was signed in 2009 with the EPA and IDEM to correct overflow discharges. The proposed project includes the installation of 5,510 LF of storm sewer pipe (in order to alleviate the combined sewer system), lateral reinstatements, catch basins and surface restoration. These sewer system improvements are crucial to the long-term economic recovery of the Distaster-Affected Area.

## **Location Description:**

All in Jeffersonville, Indiana Indiana Avenue, from 9th Street to 7th Street Indiana Avenue to Michigan Street to the Alley behind Watt Street between 7th and 8th Streets to 10TH Street 10th Street, from the Allet behind Watt Street to the area between Walnut/Wall Streets from 10th Street to 9th Street 9th Street, from the area between Walnut/Wall Streets to Indiana Avenue

## **Activity Progress Narrative:**

Project is complete. Monitored on 7/5/2012. Awaiting administrative closeout.

# Accomplishments Performance Measures

This Report Period Total Cumulative Actual Total / Expected Total



# of Public Facilities	0	0/1
# of Linear feet of Public Improvement	0	0/5

# **Beneficiaries Performance Measures** No Beneficiaries Performance Measures found.

## **Activity Locations**

No Activity Locations found.

# Other Funding Sources Budgeted - Detail No Other Match Funding Sources Found

#### **Other Funding Sources**

No Other Funding Sources Found Total Other Funding Sources



DR2-SP-09-156A Water Facilities

**Activity Status:** 

Under Way

Kentland

04/30/2012

Kentland, Town of

**Project Title:** 

**Projected End Date:** 

**Responsible Organization:** 

**Completed Activity Actual End Date:** 

#### **Activitiy Category:**

Construction/reconstruction of water/sewer lines or systems

**Project Number:** 

DR2-SP-09-156

**Projected Start Date:** 

10/06/2010

**Benefit Type:** Area ()

National Objective: Low/Mod

Overall	Apr 1 thru Jun 30, 2012	To Date
Total Projected Budget from All Sources	N/A	\$704,000.00
Total Budget	\$0.00	\$704,000.00
Total Obligated	\$0.00	\$704,000.00
Total Funds Drawdown	\$50,985.77	\$630,125.77
Program Funds Drawdown	\$50,985.77	\$630,125.77
Program Income Drawdown	\$0.00	\$0.00
Program Income Received	\$0.00	\$0.00
Total Funds Expended	\$50,985.77	\$630,125.77
Kentland, Town of	\$50,985.77	\$630,125.77
Match Contributed	\$0.00	\$0.00

## **Activity Description:**

The Town of Kentland will use grant funds to construct a new 250,000 gallon elevated water storage tank. The new tank will increase the town&rsquos storage capacity by 100% and will allow for more economic development opportunities.

## **Location Description:**

Kentland, IN

## **Activity Progress Narrative:**

Construction is completed. Closeout has been initiated.

	This Report Period	Cumulative Actual Total / Expected
	Total	Total
# of Public Facilities	0	0/1
# of Linear feet of Public Improvement	0	0/0



No Beneficiaries Performance Measures found.

# **Activity Locations**

No Activity Locations found.

## **Other Funding Sources Budgeted - Detail**

No Other Match Funding Sources Found

## Other Funding Sources No Other Funding Sources Found Total Other Funding Sources



DR2-SP-09-157A

Admin

# Grantee Activity Number: Activity Title:

**Activitiy Category: Activity Status:** Administration Under Way **Project Number: Project Title:** DR2-SP-09-157 Kingman **Projected End Date: Projected Start Date:** 10/08/2010 04/20/2012 **Completed Activity Actual End Date: Benefit Type:** () National Objective: **Responsible Organization:** N/A Kingman, Town of **Overall** Apr 1 thru Jun 30, 2012 To Date **Total Projected Budget from All Sources** \$32,500.00 N/A **Total Budget** \$0.00 \$32,500.00 **Total Obligated** \$0.00 \$32,500.00 **Total Funds Drawdown** \$0.00 \$32,500.00 **Program Funds Drawdown** \$0.00 \$32,500.00 **Program Income Drawdown** \$0.00 \$0.00 **Program Income Received** \$0.00 \$0.00 **Total Funds Expended** \$0.00 \$32,500.00 Kingman, Town of \$0.00 \$32,500.00

\$0.00

# Activity Description:

**Match Contributed** 

Admin

## **Location Description:**

VLP Grant Administration PO Box 303 Lagoda, IN

## **Activity Progress Narrative:**

Grant administration is ongoing.

## **Accomplishments Performance Measures**

No Accomplishments Performance Measures found.

## **Beneficiaries Performance Measures**

#### No Beneficiaries Performance Measures found.

\$0.00



Activity Locations					
Address	City	County	State	Zip	Status / Accept
			Indiana	-	Not Validated / N
Other Funding Sources Budgete No Other Match Funding Sources F					
Other Funding Sources					Amount
No Other Funding Sources Found					
Total Other Funding Sources					



DR2-SP-09-157B Water Facilities

**Activity Status:** 

Under Way

Kingman

04/30/2012

Kingman, Town of

**Project Title:** 

**Projected End Date:** 

**Responsible Organization:** 

**Completed Activity Actual End Date:** 

#### **Activitiy Category:**

Construction/reconstruction of water/sewer lines or systems

**Project Number:** 

DR2-SP-09-157

**Projected Start Date:** 

10/08/2010

Benefit Type: Area ( )

#### National Objective: Low/Mod

Overall	Apr 1 thru Jun 30, 2012	To Date
Total Projected Budget from All Sources	N/A	\$967,500.00
Total Budget	\$0.00	\$967,500.00
Total Obligated	\$0.00	\$967,500.00
Total Funds Drawdown	\$48,320.00	\$967,500.00
Program Funds Drawdown	\$48,320.00	\$967,500.00
Program Income Drawdown	\$0.00	\$0.00
Program Income Received	\$0.00	\$0.00
Total Funds Expended	\$48,320.00	\$967,500.00
Kingman, Town of	\$48,320.00	\$967,500.00
Match Contributed	\$0.00	\$0.00

## **Activity Description:**

The Town of Kingman was placed under an agreed order by IDEM because the town drinking water filter plant cannot reduce the arsenic in the water supply to acceptable levels. The Town has tried a number of alternatives and has been unsuccessful. Grant funds will be used to build a new drinking water treatment plant to treat a variety of impurities. The construction of this new drinking water treatment plant is crucial to the long-term economic recovery of the Distaster-Affected Area.

## **Location Description:**

Kingman's WTP

## **Activity Progress Narrative:**

Construction on this project is complete. Initial closeout documents have been submitted and town is awaiting a monitoring date.

	This Report Period	Cumulative Actual Total / Expected
	Total	Total
# of Public Facilities	0	0/1
# of Linear feet of Public Improvement	0	0/0



No Beneficiaries Performance Measures found.

## **Activity Locations**

No Activity Locations found.

# **Other Funding Sources Budgeted - Detail**

## No Other Match Funding Sources Found

Other Funding Sources No Other Funding Sources Found Total Other Funding Sources



DR2-SP-09-158A

Admin

# Grantee Activity Number: Activity Title:

Activitiy Category:	Activity Status:		
	•		
Administration	Under Way		
Project Number:	Project Title:		
DR2-SP-09-158	Lagro		
Projected Start Date:	Projected End Date:		
10/04/2010	04/30/2012		
Benefit Type:	Completed Activity Actual End Date:		
()			
National Objective:	Responsible Organization:		
N/A	Lagro, Town of		
Overall	Apr 1 thru Jun 30, 2012	To Date	
Overall Total Projected Budget from All Sources	<b>Apr 1 thru Jun 30, 2012</b> N/A	<b>To Date</b> \$26,000.00	
Total Projected Budget from All Sources	N/A	\$26,000.00	
Total Projected Budget from All Sources Total Budget	N/A \$0.00	\$26,000.00 \$26,000.00	
Total Projected Budget from All Sources Total Budget Total Obligated	N/A \$0.00 \$0.00	\$26,000.00 \$26,000.00 \$26,000.00	
Total Projected Budget from All Sources Total Budget Total Obligated Total Funds Drawdown	N/A \$0.00 \$0.00 \$0.00	\$26,000.00 \$26,000.00 \$26,000.00 \$26,000.00	
Total Projected Budget from All Sources Total Budget Total Obligated Total Funds Drawdown Program Funds Drawdown	N/A \$0.00 \$0.00 \$0.00 \$0.00	\$26,000.00 \$26,000.00 \$26,000.00 \$26,000.00 \$26,000.00	
Total Projected Budget from All Sources Total Budget Total Obligated Total Funds Drawdown Program Funds Drawdown Program Income Drawdown	N/A \$0.00 \$0.00 \$0.00 \$0.00 \$0.00	\$26,000.00 \$26,000.00 \$26,000.00 \$26,000.00 \$26,000.00 \$0.00	
Total Projected Budget from All Sources Total Budget Total Obligated Total Funds Drawdown Program Funds Drawdown Program Income Drawdown Program Income Received	N/A \$0.00 \$0.00 \$0.00 \$0.00 \$0.00 \$0.00	\$26,000.00 \$26,000.00 \$26,000.00 \$26,000.00 \$26,000.00 \$0.00 \$0.00	

## **Activity Description:**

Admin

## **Location Description:**

grant admin Tina Henderson Mendenhall and Associates 113 East Main Street, PO Box 428, Arcadia, IN

## **Activity Progress Narrative:**

Grant administration is ongoing.

# **Accomplishments Performance Measures**

No Accomplishments Performance Measures found.

## **Beneficiaries Performance Measures**

## No Beneficiaries Performance Measures found.



Activity Locations					
Address	City	County	State	Zip	Status / Accept
			Indiana	-	Not Validated / N
Other Funding Sources Budgete No Other Match Funding Sources F					
Other Funding Sources					Amount
No Other Funding Sources Found					
Total Other Funding Sources					



DR2-SP-09-158B Sewer Facilities

**Activity Status:** 

Under Way

04/30/2012

Lagro, Town of

Lagro

**Project Title:** 

**Projected End Date:** 

**Responsible Organization:** 

**Completed Activity Actual End Date:** 

#### **Activitiy Category:**

**Project Number:** 

DR2-SP-09-158

**Projected Start Date:** 

10/04/2010

Benefit Type: Area ( )

#### National Objective: Low/Mod

Overall	Apr 1 thru Jun 30, 2012	To Date
Total Projected Budget from All Sources	N/A	\$744,500.00
Total Budget	\$0.00	\$744,500.00
Total Obligated	\$0.00	\$744,500.00
Total Funds Drawdown	\$204,917.50	\$744,500.00
Program Funds Drawdown	\$204,917.50	\$744,500.00
Program Income Drawdown	\$0.00	\$0.00
Program Income Received	\$0.00	\$0.00
Total Funds Expended	\$204,917.50	\$744,500.00
Lagro, Town of	\$204,917.50	\$744,500.00
Match Contributed	\$0.00	\$0.00

## **Activity Description:**

The Town of Lagro will use grant funds to make wastewater system improvements to their existing five-mile force main and to the lift station they share with the City of Wabash. The project will seek to address the chemical and health hazards presented by the existing system. Specific projects include cleaning a portion of the existing force main, replacing two lift station pumps, installing an intermediate pump station, installing additional lines, installing a chemical feed station, and installing clean-out structures. These wastewater system improvements are crucial to the long-term economic recovery of the Distaster-Affected Area.

## **Location Description:**

Old US 47 and Lagro's right of way street

## **Activity Progress Narrative:**

The Lagro Wastewater project is 100% complete. The closeout process is initiated.

	This Report Period	Cumulative Actual Total / Expected
	Total	Total
# of Public Facilities	0	0/1
# of Linear feet of Public Improvement	0	0/10560



No Beneficiaries Performance Measures found.

## **Activity Locations**

No Activity Locations found.

# **Other Funding Sources Budgeted - Detail**

## No Other Match Funding Sources Found

Other Funding Sources No Other Funding Sources Found Total Other Funding Sources



DR2-SP-09-159A drinking water system improvements

**Activity Status:** 

Under Way

04/30/2012

**Project Title:** 

Lakeville, Town of Projected End Date:

Lakeville, Town of

**Completed Activity Actual End Date:** 

**Responsible Organization:** 

Construction/reconstruction of water/sewer lines or systems

**Project Number:** 

DR2-SP-09-159

**Projected Start Date:** 

10/12/2010

Benefit Type: Area ( )

#### National Objective: Low/Mod

Overall	Apr 1 thru Jun 30, 2012	To Date
Total Projected Budget from All Sources	N/A	\$494,859.00
Total Budget	\$0.00	\$494,859.00
Total Obligated	\$0.00	\$494,859.00
Total Funds Drawdown	\$176,703.32	\$364,754.25
Program Funds Drawdown	\$176,703.32	\$364,754.25
Program Income Drawdown	\$0.00	\$0.00
Program Income Received	\$0.00	\$0.00
Total Funds Expended	\$176,703.32	\$364,754.25
Lakeville, Town of	\$176,703.32	\$364,754.25
Match Contributed	\$0.00	\$0.00

## **Activity Description:**

The Town of Lakeville will use grant funds to improve the water/drinking water systems through the construction of a new well and the installation of a filtration system. The proposed well will have a 300 GPM submersible pump and will be located in close proximity to the Town&rsquos other existing well. The filtration system designed for a maximum flow of 100 gallons per minute at 60 psi. These water system improvements are crucial to the long-term economic recovery of the Distaster-Affected Area.

## **Location Description:**

Lakeville, Indiana

## **Activity Progress Narrative:**

New equipment installed, but electronic control planel was not communicating well with the new filatration system: glitch in system. The problem is being worked on by software reps and full operation of the new well should be done without pushing up against the project completion deadline.

	This Report Period	Cumulative Actual Total / Expected
	Total	Total
# of Public Facilities	0	0/1



No Beneficiaries Performance Measures found.

## **Activity Locations**

No Activity Locations found.

# **Other Funding Sources Budgeted - Detail**

## No Other Match Funding Sources Found

Other Funding Sources No Other Funding Sources Found Total Other Funding Sources



Activitiy Category:
Administration
Project Number:
DR2-SP-09-160
Projected Start Date:
10/08/2010
Benefit Type: ()
National Objective:
N/A
Overall Total Projected Budget from All Sources
Total Budget

## Activity Status: Under Way

Project Title: Laurel Projected End Date: 04/30/2012

**Completed Activity Actual End Date:** 

## **Responsible Organization:**

Laurel, Town of

Overall	Apr 1 thru Jun 30, 2012	To Date
Total Projected Budget from All Sources	N/A	\$32,700.00
Total Budget	\$0.00	\$32,700.00
Total Obligated	\$0.00	\$32,700.00
Total Funds Drawdown	\$0.00	\$32,700.00
Program Funds Drawdown	\$0.00	\$32,700.00
Program Income Drawdown	\$0.00	\$0.00
Program Income Received	\$0.00	\$0.00
Total Funds Expended	\$0.00	\$32,700.00
Laurel, Town of	\$0.00	\$32,700.00
Match Contributed	\$0.00	\$0.00

## **Activity Description:**

Admin

## **Location Description:**

Southeastern IN Regional Planning Commission Versailles, IN

## **Activity Progress Narrative:**

Grant administration is ongoing.

## **Accomplishments Performance Measures**

## No Accomplishments Performance Measures found.

## **Beneficiaries Performance Measures**

No Beneficiaries Performance Measures found.



Activity Locations					
Address	City	County	State	Zip	Status / Accept
			Indiana	-	Not Validated / N
Other Funding Sources Budge No Other Match Funding Sources					
Other Funding Sources					Amount
No Other Funding Sources Found					
Total Other Funding Sources					



DR2-SP-09-160B Sewer Facilities

**Activity Status:** 

Under Way

04/30/2012

Laurel, Town of

Laurel

**Project Title:** 

**Projected End Date:** 

**Responsible Organization:** 

**Completed Activity Actual End Date:** 

#### **Activitiy Category:**

Construction/reconstruction of water/sewer lines or systems

**Project Number:** 

DR2-SP-09-160

**Projected Start Date:** 

10/08/2010

Benefit Type: Area ( )

#### National Objective: Low/Mod

Overall	Apr 1 thru Jun 30, 2012	To Date
Total Projected Budget from All Sources	N/A	\$959,500.00
Total Budget	\$0.00	\$959,500.00
Total Obligated	\$0.00	\$959,500.00
Total Funds Drawdown	\$31,787.79	\$958,588.10
Program Funds Drawdown	\$31,787.79	\$958,588.10
Program Income Drawdown	\$0.00	\$0.00
Program Income Received	\$0.00	\$0.00
Total Funds Expended	\$31,787.79	\$958,588.10
Laurel, Town of	\$31,787.79	\$958,588.10
Match Contributed	\$0.00	\$0.00

## **Activity Description:**

The Town of Laurel will use grant funds to complete upgrades and renovations to the wastewater treatment plant. The project includes constructing a new screening structure, a new flow spit, replacing existing coarse bubble diffuser system with a fine pore diffuser system, replacing of existing blowers with a new system, renovation and replacement of existing final clarifier, and addition of a new SCADA system. The rehabilitation and renovations to the wastewater treatment plant are crucial to the long-term economic recovery of the Distaster-Affected Area.

## **Location Description:**

Laurel WWTP

## **Activity Progress Narrative:**

Construction is complete. Awaiting monitoring.

	This Report Period	Cumulative Actual Total / Expected
	Total	Total
# of Public Facilities	0	0/1
# of Linear feet of Public Improvement	0	0/0



No Beneficiaries Performance Measures found.

## **Activity Locations**

No Activity Locations found.

# **Other Funding Sources Budgeted - Detail**

## No Other Match Funding Sources Found

Other Funding Sources No Other Funding Sources Found Total Other Funding Sources



Activitiy Category:	Activity Status:		
Administration	Under Way		
Project Number:	Project Title:		
DR2-SP-09-161	Lynnville, Town of		
Projected Start Date:	Projected End Date:		
10/12/2010	04/30/2012		
Benefit Type:	Completed Activity Actual End Date:		
National Objective:	Responsible Organization:		
N/A	Lynnville, Town of		
Overall	Apr 1 thru Jun 30, 2012	To Date	
Total Projected Budget from All Sources	N/A	\$33,000.00	
Total Budget	\$0.00	\$33,000.00	
Total Obligated	\$0.00	\$33,000.00	
Total Funds Drawdown	\$0.00	\$33,000.00	
Program Funds Drawdown	\$0.00	\$33,000.00	
Program Income Drawdown	\$0.00	\$0.00	
	ψ0.00	φ0.00	
Program Income Received	\$0.00	\$0.00	
-	·	-	
Program Income Received	\$0.00	\$0.00	

## **Activity Description:**

local administration of a water project

#### **Location Description:**

Economic Development Coalition of Southwest Indiana 318 Main St., Suite 400 Evansville, IN 47708

#### **Activity Progress Narrative:**

Grant administration is ongoing.

## **Accomplishments Performance Measures**

No Accomplishments Performance Measures found.

## **Beneficiaries Performance Measures**

#### No Beneficiaries Performance Measures found.



Activity Locations					
Address	City	County	State	Zip	Status / Accept
			Indiana	-	Not Validated / N
Other Funding Sources Budgete No Other Match Funding Sources F					
Other Funding Sources					Amount
No Other Funding Sources Found					
Total Other Funding Sources					



DR2-SP-09-161B Water system

**Activity Status:** 

Under Way

04/30/2012

**Project Title:** 

Lynnville, Town of Projected End Date:

Lynnville, Town of

**Completed Activity Actual End Date:** 

**Responsible Organization:** 

#### **Activitiy Category:**

Construction/reconstruction of water/sewer lines or systems

**Project Number:** 

DR2-SP-09-161

**Projected Start Date:** 

10/12/2010

Benefit Type: Area ( )

#### National Objective: Low/Mod

Overall	Apr 1 thru Jun 30, 2012	To Date
Total Projected Budget from All Sources	N/A	\$967,000.00
Total Budget	\$0.00	\$967,000.00
Total Obligated	\$0.00	\$967,000.00
Total Funds Drawdown	\$87,659.00	\$679,585.69
Program Funds Drawdown	\$87,659.00	\$679,585.69
Program Income Drawdown	\$0.00	\$0.00
Program Income Received	\$0.00	\$0.00
Total Funds Expended	\$87,659.00	\$679,585.69
Lynnville, Town of	\$87,659.00	\$679,585.69
Match Contributed	\$0.00	\$0.00

## **Activity Description:**

The Town of Lynnville will use grant funds to make improvements to their drinking water system through the construction of a new, 200,000 gallon elevated water storage tank. A new booster station will also be to increase water pressure to certain portions of the designated area. The project will also consist of replacing a portion of the existing 2-inch water main with a 4-inch water main. These drinking water system improvements are crucial to the long-term economic recovery of the Distaster-Affected Area.

## **Location Description:**

various locations in the Town of Lynnville, Indiana

## **Activity Progress Narrative:**

Project is nearly complete. Modification request to be submitted for deadline to use additional funding, On track to meet completion deadline.

	This Report Period	Cumulative Actual Total / Expected
	Total	Total
# of Public Facilities	0	0/1
# of Linear feet of Public Improvement	0	0/1500



No Beneficiaries Performance Measures found.

## **Activity Locations**

No Activity Locations found.

# **Other Funding Sources Budgeted - Detail**

## No Other Match Funding Sources Found

Other Funding Sources No Other Funding Sources Found Total Other Funding Sources



Activitiy Category:	Activity Status:		
Administration	Under Way		
Project Number:	Project Title:		
DR2-SP-09-162	Mitchell, Town of		
Projected Start Date:	Projected End Date:		
10/08/2010	04/30/2012		
Benefit Type:	Completed Activity Actual End Date:		
()			
National Objective:	Responsible Organization:		
N/A	Mitchell, City of		
Overall	Apr 1 thru Jun 30, 2012	To Date	
Overall Total Projected Budget from All Sources	<b>Apr 1 thru Jun 30, 2012</b> N/A	<b>To Date</b> \$33,000.00	
Total Projected Budget from All Sources	N/A	\$33,000.00	
Total Projected Budget from All Sources Total Budget	N/A \$0.00	\$33,000.00 \$33,000.00	
Total Projected Budget from All Sources Total Budget Total Obligated	N/A \$0.00 \$0.00	\$33,000.00 \$33,000.00 \$33,000.00	
Total Projected Budget from All Sources Total Budget Total Obligated Total Funds Drawdown	N/A \$0.00 \$0.00 \$2,000.00	\$33,000.00 \$33,000.00 \$33,000.00 \$33,000.00	
Total Projected Budget from All Sources Total Budget Total Obligated Total Funds Drawdown Program Funds Drawdown	N/A \$0.00 \$0.00 \$2,000.00 \$2,000.00	\$33,000.00 \$33,000.00 \$33,000.00 \$33,000.00 \$33,000.00	
Total Projected Budget from All Sources Total Budget Total Obligated Total Funds Drawdown Program Funds Drawdown Program Income Drawdown	N/A \$0.00 \$0.00 \$2,000.00 \$2,000.00 \$0.00	\$33,000.00 \$33,000.00 \$33,000.00 \$33,000.00 \$33,000.00 \$0.00	
Total Projected Budget from All Sources Total Budget Total Obligated Total Funds Drawdown Program Funds Drawdown Program Income Drawdown Program Income Received	N/A \$0.00 \$0.00 \$2,000.00 \$2,000.00 \$0.00 \$0.00	\$33,000.00 \$33,000.00 \$33,000.00 \$33,000.00 \$33,000.00 \$0.00 \$0.00	

## **Activity Description:**

local administration of a wastewater improvement project

## **Location Description:**

Administrative Resources Association 3200 Sycamore Court, 1-A Columbus, Indiana 47203

## **Activity Progress Narrative:**

Grant administration is ongoing.

## **Accomplishments Performance Measures**

No Accomplishments Performance Measures found.

## **Beneficiaries Performance Measures**

#### No Beneficiaries Performance Measures found.



# **Other Funding Sources Budgeted - Detail**

# No Other Match Funding Sources Found

#### **Other Funding Sources**

No Other Funding Sources Found Total Other Funding Sources



DR2-SP-09-162B wastewater improvements

#### Activitiy Category:

#### Construction/reconstruction of water/sewer lines or systems

**Project Number:** 

DR2-SP-09-162

**Projected Start Date:** 

10/08/2010

Benefit Type: Area ( )

#### National Objective: Low/Mod

Activity Status:
Under Way
Project Title:
Mitchell, Town of
Projected End Date:
04/30/2012
Completed Activity Actual End Date:

#### **Responsible Organization:**

Mitchell, City of

Overall	Apr 1 thru Jun 30, 2012	To Date
Total Projected Budget from All Sources	N/A	\$967,000.00
Total Budget	\$0.00	\$967,000.00
Total Obligated	(\$2,719.83)	\$964,280.17
Total Funds Drawdown	\$104,254.37	\$964,280.17
Program Funds Drawdown	\$104,254.37	\$964,280.17
Program Income Drawdown	\$0.00	\$0.00
Program Income Received	\$0.00	\$0.00
Total Funds Expended	\$104,254.37	\$964,280.17
Mitchell, City of	\$104,254.37	\$964,280.17
Match Contributed	\$0.00	\$0.00

## **Activity Description:**

The City of Mitchell will use the grant funds to make wastewater system improvements, specifically consisting of cleaning, televising, and relining of existing sewer lines using trenchless construction methods. These wastewater system improvements are necessary for the long-term economic recovery of the Distaster-Affected Area.

## **Location Description:**

various locations within the City of Mitchell

## **Activity Progress Narrative:**

All seven lift stations are complete. All underground work done. Facilities in service.

	This Report Period	Cumulative Actual Total / Expected
	Total	Total
# of Public Facilities	0	0/1
# of Linear feet of Public Improvement	0	0/15675



No Beneficiaries Performance Measures found.

## **Activity Locations**

No Activity Locations found.

## **Other Funding Sources Budgeted - Detail**

No Other Match Funding Sources Found

Other Funding Sources No Other Funding Sources Found Total Other Funding Sources



DR2-SP-09-163A Sewer Facilities

**Activity Status:** 

Under Way

Monticello

04/30/2012

Monticello, City of

**Project Title:** 

**Projected End Date:** 

**Responsible Organization:** 

**Completed Activity Actual End Date:** 

#### **Activitiy Category:**

Construction/reconstruction of water/sewer lines or systems

**Project Number:** 

DR2-SP-09-163

**Projected Start Date:** 

10/06/2010

Benefit Type: Area ( )

#### National Objective: Low/Mod

Overall	Apr 1 thru Jun 30, 2012	To Date
Total Projected Budget from All Sources	N/A	\$1,000,000.00
Total Budget	\$0.00	\$1,000,000.00
Total Obligated	\$0.00	\$1,000,000.00
Total Funds Drawdown	\$462,329.49	\$558,000.19
Program Funds Drawdown	\$462,329.49	\$558,000.19
Program Income Drawdown	\$0.00	\$0.00
Program Income Received	\$0.00	\$0.00
Total Funds Expended	\$462,329.49	\$558,000.19
Monticello, City of	\$462,329.49	\$558,000.19
Match Contributed	\$0.00	\$0.00

## **Activity Description:**

The City of Monticello will use the grant funds to make improvements to their wastewater system. The project includes replacing a lift station, the addition of a new submersible tank system, a new wet well, new pump, new controls, a new valve vault, and new enclosure for the controls. It also includes the construction of a new 450,000 gallon holding tank. These wastewater system improvements are crucial to the long-term economic recovery of the Distaster-Affected Area.

## **Location Description:**

Monticello, IN

## **Activity Progress Narrative:**

Seeding is complete. Closeout to be intiated in 3rd quarter of 2012.

	This Report Period	<b>Cumulative Actual Total / Expected</b>
	Total	Total
# of Public Facilities	0	0/1
# of Linear feet of Public Improvement	0	0/0
# of Linear miles of Public	0	0/0
Activity funds eligible for DREF (Ike	0	0/0



No Beneficiaries Performance Measures found.

## **Activity Locations**

No Activity Locations found.

# **Other Funding Sources Budgeted - Detail**

## No Other Match Funding Sources Found

Other Funding Sources No Other Funding Sources Found Total Other Funding Sources



# DR2-SP-09-164A Grant Administration

Activitiy Category:	Activity Status:	
Administration	Under Way	
Project Number:	Project Title:	
DR2-SP-09-164	New Richmond	
Projected Start Date:	Projected End Date:	
10/06/2010	04/30/2012	
Benefit Type: ()	Completed Activity Actual I	End Date:
National Objective:	Responsible Organization:	
N/A	New Richmond, Town of	
Overall	Apr 1 thru Jun 30, 2012	To Date
Overall Total Projected Budget from All Sources	<b>Apr 1 thru Jun 30, 2012</b> N/A	<b>To Date</b> \$3,000.00
Total Projected Budget from All Sources	N/A	\$3,000.00
Total Projected Budget from All Sources Total Budget	N/A \$0.00	\$3,000.00 \$3,000.00
Total Projected Budget from All Sources Total Budget Total Obligated	N/A \$0.00 \$0.00	\$3,000.00 \$3,000.00 \$3,000.00
Total Projected Budget from All Sources Total Budget Total Obligated Total Funds Drawdown	N/A \$0.00 \$0.00 \$3,000.00	\$3,000.00 \$3,000.00 \$3,000.00 \$3,000.00
Total Projected Budget from All Sources Total Budget Total Obligated Total Funds Drawdown Program Funds Drawdown	N/A \$0.00 \$0.00 \$3,000.00 \$3,000.00	\$3,000.00 \$3,000.00 \$3,000.00 \$3,000.00 \$3,000.00
Total Projected Budget from All Sources Total Budget Total Obligated Total Funds Drawdown Program Funds Drawdown Program Income Drawdown	N/A \$0.00 \$0.00 \$3,000.00 \$3,000.00 \$0.00	\$3,000.00 \$3,000.00 \$3,000.00 \$3,000.00 \$3,000.00 \$0.00
Total Projected Budget from All Sources Total Budget Total Obligated Total Funds Drawdown Program Funds Drawdown Program Income Drawdown Program Income Received	N/A \$0.00 \$0.00 \$3,000.00 \$3,000.00 \$0.00 \$0.00	\$3,000.00 \$3,000.00 \$3,000.00 \$3,000.00 \$3,000.00 \$0.00 \$0.00

## **Activity Description:**

admin

## **Location Description:**

Kenna Consulting and Management Group 6321 S. East St. Indianapolis, IN

## **Activity Progress Narrative:**

Grant administration is ongoing.

# **Accomplishments Performance Measures**

No Accomplishments Performance Measures found.

## **Beneficiaries Performance Measures**

#### No Beneficiaries Performance Measures found.



# **Other Funding Sources Budgeted - Detail**

# No Other Match Funding Sources Found

#### **Other Funding Sources**

No Other Funding Sources Found Total Other Funding Sources



DR2-SP-09-164B Water Facilities

#### **Activitiy Category:**

Construction/reconstruction of water/sewer lines or systems

**Project Number:** 

DR2-SP-09-164

**Projected Start Date:** 

10/06/2010

Benefit Type: Area ( )

#### National Objective: Low/Mod

Activity Status: Under Way Project Title: New Richmond Projected End Date: 04/30/2012 Completed Activity Actual End Date:

#### **Responsible Organization:**

New Richmond, Town of

Overall	Apr 1 thru Jun 30, 2012	To Date
Total Projected Budget from All Sources	N/A	\$952,610.00
Total Budget	\$0.00	\$952,610.00
Total Obligated	\$0.00	\$952,610.00
Total Funds Drawdown	\$131,770.41	\$952,610.00
Program Funds Drawdown	\$131,770.41	\$952,610.00
Program Income Drawdown	\$0.00	\$0.00
Program Income Received	\$0.00	\$0.00
Total Funds Expended	\$131,770.41	\$952,610.00
New Richmond, Town of	\$131,770.41	\$952,610.00
Match Contributed	\$0.00	\$0.00

## **Activity Description:**

The Town of New Richmond will use grant funds to make improvements to their water system. The project includes the installation of 10,370 LF of new 8&rdquo water main; valves and connections; 9 new fire hydrants; demolition of existing water mains; and site work and pavement restoration. These water system improvments are necessary to the long-term economic recovery of the Distaster-Affected Area.

## **Location Description:**

New Richmond, IN Washington and Wabash Streets Washington Streets and Harrison Streets Eastside of town

## **Activity Progress Narrative:**

Construction is complete. Awaiting monitoring.

	This Report Period	Cumulative Actual Total / Expected
	Total	Total
# of Public Facilities	0	0/1
# of Linear feet of Public Improvement	0	0/10370



No Beneficiaries Performance Measures found.

## **Activity Locations**

No Activity Locations found.

## **Other Funding Sources Budgeted - Detail**

## No Other Match Funding Sources Found

Other Funding Sources No Other Funding Sources Found Total Other Funding Sources



DR2-SP-09-165A

Admin

## Grantee Activity Number: Activity Title:

Activitiy Category:	Activity Status:	
Administration	Under Way	
Project Number:	Project Title:	
DR2-SP-09-165	North Vernon	
Projected Start Date:	Projected End Date:	
10/07/2010	04/30/2012	
Benefit Type: ()	Completed Activity Actual End Date:	
National Objective:	Responsible Organization:	
N/A	North Vernon, City of	
Overall	Apr 1 thru Jun 30, 2012	To Date
Total Projected Budget from All Sources	N/A	\$31,191.00
Total Budget	\$0.00	\$31,191.00
Total Budget Total Obligated	\$0.00 \$0.00	\$31,191.00 \$31,191.00
-	· · · ·	
Total Obligated	\$0.00	\$31,191.00
Total Obligated Total Funds Drawdown	\$0.00 \$2,091.00	\$31,191.00 \$31,191.00
Total Obligated Total Funds Drawdown Program Funds Drawdown	\$0.00 \$2,091.00 \$2,091.00	\$31,191.00 \$31,191.00 \$31,191.00
Total Obligated Total Funds Drawdown Program Funds Drawdown Program Income Drawdown	\$0.00 \$2,091.00 \$2,091.00 \$0.00	\$31,191.00 \$31,191.00 \$31,191.00 \$0.00

\$0.00

Match Contributed

#### **Activity Description:**

Admin

## **Location Description:**

Administrative Resources association 3200 Sycamore C, 1-A Columbus, IN

#### **Activity Progress Narrative:**

Grant administration is ongoing.

## **Accomplishments Performance Measures**

No Accomplishments Performance Measures found.

## **Beneficiaries Performance Measures**

#### No Beneficiaries Performance Measures found.

\$0.00



## **Other Funding Sources Budgeted - Detail**

## No Other Match Funding Sources Found

#### **Other Funding Sources**

No Other Funding Sources Found Total Other Funding Sources



DR2-SP-09-165B Sewer Facilities

#### **Activitiy Category:**

**Project Number:** 

DR2-SP-09-165

**Projected Start Date:** 

10/07/2010

Benefit Type: Area ( )

#### National Objective: Low/Mod

Activity Status: Under Way Project Title: North Vernon Projected End Date: 04/30/2012 Completed Activity Actual End Date:

#### **Responsible Organization:**

North Vernon, City of

Overall	Apr 1 thru Jun 30, 2012	To Date
Total Projected Budget from All Sources	N/A	\$908,513.00
Total Budget	\$0.00	\$908,513.00
Total Obligated	\$0.00	\$908,513.00
Total Funds Drawdown	\$141,042.09	\$900,035.59
Program Funds Drawdown	\$141,042.09	\$900,035.59
Program Income Drawdown	\$0.00	\$0.00
Program Income Received	\$0.00	\$0.00
Total Funds Expended	\$141,042.09	\$900,035.59
North Vernon, City of	\$141,042.09	\$900,035.59
Match Contributed	\$0.00	\$0.00

#### **Activity Description:**

The City of North Vernon will use grant funds to make wastewater system improvements. This project includes the replacement of an existing grit removal structure, screening equipment, and influent flow regulating device with newer devices. Additionally, the plans include the replacement of an existing manual influent sluice gate with an automatic flow regulator. These wastewater system improvements are necessary for the long-term economic recovery of the Disaster-Affected Area.

#### **Location Description:**

City of North Vernon, IN WWTP

#### **Activity Progress Narrative:**

Final draw received May 31st. The construction is complete and ready for monitoring.

	This Report Period	Cumulative Actual Total / Expected
	Total	Total
# of Public Facilities	0	0/1
# of Linear feet of Public Improvement	0	0/0



No Beneficiaries Performance Measures found.

## **Activity Locations**

No Activity Locations found.

## **Other Funding Sources Budgeted - Detail**

## No Other Match Funding Sources Found

Other Funding Sources No Other Funding Sources Found Total Other Funding Sources



DR2-SP-09-166A wastewater system upgrades

**Activity Status:** 

Under Way

04/30/2012

**Project Title:** 

Oldenburg, Town of

**Projected End Date:** 

**Completed Activity Actual End Date:** 

Activitiy	Category:
-----------	-----------

Construction/reconstruction of water/sewer lines or systems

**Project Number:** 

DR2-SP-09-166

**Projected Start Date:** 

10/08/2010

**Benefit Type:** Area ()

#### Nati Low/

National Objective: Low/Mod	Responsible Organization: Oldenburg, Town of	
Overall Total Projected Budget from All Sources	<b>Apr 1 thru Jun 30, 2012</b> N/A	<b>To Date</b> \$1,000,000.00
Total Budget	\$0.00	\$1,000,000.00
Total Obligated	\$0.00	\$1,000,000.00
Total Funds Drawdown	\$18,123.41	\$997,538.00
Program Funds Drawdown	\$18,123.41	\$997,538.00
Program Income Drawdown	\$0.00	\$0.00
Program Income Received	\$0.00	\$0.00
Total Funds Expended	\$18,123.41	\$997,538.00
Oldenburg, Town of	\$18,123.41	\$997,538.00
Match Contributed	\$0.00	\$0.00

## **Activity Description:**

The Town of Oldenburg will use grant funds to make improvements to their wastewater system. The project includes the installation equalization tank and pump station, the installation of a new secondary clarifier and other related improvements. These wastewater system improvements are necessary for the long-term economic recovery of the Disaster Affected Area.

## **Location Description:**

Town of Oldenburg, Indiana at the WWTP

## **Activity Progress Narrative:**

The project is under contract and construction is complete. Close-out monitoring scheduled for July.

	This Report Period	Cumulative Actual Total / Expected
	Total	Total
# of Public Facilities	0	0/1



No Beneficiaries Performance Measures found.

## **Activity Locations**

No Activity Locations found.

## **Other Funding Sources Budgeted - Detail**

No Other Match Funding Sources Found

#### Other Funding Sources No Other Funding Sources Found Total Other Funding Sources





DR2-SP-09-167A

Admin

Activitiy Category:	Activity Status:	
Administration	Under Way	
Project Number:	Project Title:	
-	-	
DR2-SP-09-167	Remington	
Projected Start Date:	Projected End Date:	
10/06/2010	04/30/2012	
Benefit Type:	Completed Activity Actual I	End Date:
()		
National Objective:	Responsible Organization:	
N/A	Remington, Town of	
Overall	Apr 1 thru Jun 30, 2012	To Date
Overall Total Projected Budget from All Sources	<b>Apr 1 thru Jun 30, 2012</b> N/A	<b>To Date</b> \$30,000.00
Total Projected Budget from All Sources	N/A	\$30,000.00
Total Projected Budget from All Sources Total Budget	N/A \$0.00	\$30,000.00 \$30,000.00
Total Projected Budget from All Sources Total Budget Total Obligated	N/A \$0.00 \$0.00	\$30,000.00 \$30,000.00 \$30,000.00
Total Projected Budget from All Sources Total Budget Total Obligated Total Funds Drawdown	N/A \$0.00 \$0.00 \$0.00	\$30,000.00 \$30,000.00 \$30,000.00 \$13,500.00
Total Projected Budget from All Sources Total Budget Total Obligated Total Funds Drawdown Program Funds Drawdown	N/A \$0.00 \$0.00 \$0.00 \$0.00	\$30,000.00 \$30,000.00 \$30,000.00 \$13,500.00 \$13,500.00
Total Projected Budget from All Sources Total Budget Total Obligated Total Funds Drawdown Program Funds Drawdown Program Income Drawdown	N/A \$0.00 \$0.00 \$0.00 \$0.00 \$0.00	\$30,000.00 \$30,000.00 \$13,500.00 \$13,500.00 \$0.00
Total Projected Budget from All Sources Total Budget Total Obligated Total Funds Drawdown Program Funds Drawdown Program Income Drawdown Program Income Received	N/A \$0.00 \$0.00 \$0.00 \$0.00 \$0.00 \$0.00	\$30,000.00 \$30,000.00 \$30,000.00 \$13,500.00 \$13,500.00 \$0.00 \$0.00

#### **Activity Description:**

Admin

## **Location Description:**

Kimberly Baker with KIRPC

115 E Fourth St., PO Box 127 Monon, IN

#### **Activity Progress Narrative:**

Grant administration is ongoing.


## **Accomplishments Performance Measures**

#### No Accomplishments Performance Measures found.



## No Beneficiaries Performance Measures found.

Activity Locations					
Address	City	County	State	Zip	Status / Accept
			Indiana	-	Not Validated / N
Other Funding Sources Budg	•				
Other Funding Sources					Amount
No Other Funding Sources Found					
Total Other Funding Sources					





DR2-SP-09-167B Sewer Facilities

**Activity Status:** 

**Projected End Date:** 

Remington, Town of

**Responsible Organization:** 

**Completed Activity Actual End Date:** 

Under Way Project Title:

Remington

04/30/2012

#### **Activitiy Category:**

Construction/reconstruction of water/sewer lines or systems

**Project Number:** 

DR2-SP-09-167

**Projected Start Date:** 

10/06/2010

Benefit Type: Area ( )

#### National Objective: Low/Mod

Overall	Apr 1 thru Jun 30, 2012	To Date
Total Projected Budget from All Sources	N/A	\$970,000.00
Total Budget	\$0.00	\$970,000.00
Total Obligated	\$0.00	\$970,000.00
Total Funds Drawdown	\$124,315.03	\$939,600.50
Program Funds Drawdown	\$124,315.03	\$939,600.50
Program Income Drawdown	\$0.00	\$0.00
Program Income Received	\$0.00	\$0.00
Total Funds Expended	\$124,315.03	\$939,600.50
Remington, Town of	\$124,315.03	\$939,600.50
Match Contributed	\$0.00	\$0.00

## **Activity Description:**

The Town of Remington will use grant funds to make improvements to the wastewater system infrastructure. The plan includes the installation of CIPP lining on 9,101 feet of sewer pipes. At the wastewater treatment plant, improvements include making splitter-box improvements, installing a hydraulic curtain, and improving some influent-flow-piping modifications. A new 10,000-gallon chlorine contact tank will be constructed as a part of the disinfection system. Improvements to the solids-handling system will include a new portable sludge pump, minor piping modifications, and new sludge-holding- tank surface mixer/aerator. A new pump will be installed at the main lift station. These wastewater system improvements are necessary for the long-term economic recovery of the Disaster Affected Area

#### **Location Description:**

Remington, IN

#### **Activity Progress Narrative:**

Construction is compelte. Closeout will be completed in 3rd quarter 2012.

	This Report Period	<b>Cumulative Actual Total / Expected</b>
	Total	Total
# of Public Facilities	0	0/1
# of Linear feet of Public Improvement	0	0/54100



No Beneficiaries Performance Measures found.

## **Activity Locations**

No Activity Locations found.

## **Other Funding Sources Budgeted - Detail**

## No Other Match Funding Sources Found

Other Funding Sources No Other Funding Sources Found Total Other Funding Sources



Activitiy Category:	Activity Status:	
Administration	Under Way	
Project Number:	Project Title:	
DR2-SP-09-168	Ridgeville, Town of	
Projected Start Date:	Projected End Date:	
10/08/2010	04/30/2012	
Benefit Type:	Completed Activity Actual I	End Date:
()		
National Objective:	Responsible Organization:	
N/A	Ridgeville, Town of	
Querry II	Area 4 (herea here 20, 2040)	To Data
Overall	Apr 1 thru Jun 30, 2012	To Date
Total Projected Budget from All Sources	N/A	\$32,000.00
Total Trojected Dudget nom An oburces		÷- ,
Total Budget	\$0.00	\$32,000.00
Total Budget	\$0.00	\$32,000.00
Total Budget Total Obligated	\$0.00 \$0.00	\$32,000.00 \$32,000.00
Total Budget Total Obligated Total Funds Drawdown	\$0.00 \$0.00 \$5,000.00	\$32,000.00 \$32,000.00 \$32,000.00
Total Budget Total Obligated Total Funds Drawdown Program Funds Drawdown	\$0.00 \$0.00 \$5,000.00 \$5,000.00	\$32,000.00 \$32,000.00 \$32,000.00 \$32,000.00
Total Budget Total Obligated Total Funds Drawdown Program Funds Drawdown Program Income Drawdown	\$0.00 \$0.00 \$5,000.00 \$5,000.00 \$0.00	\$32,000.00 \$32,000.00 \$32,000.00 \$32,000.00 \$0.00
Total Budget Total Obligated Total Funds Drawdown Program Funds Drawdown Program Income Drawdown Program Income Received	\$0.00 \$0.00 \$5,000.00 \$5,000.00 \$0.00 \$0.00	\$32,000.00 \$32,000.00 \$32,000.00 \$32,000.00 \$0.00 \$0.00

#### **Activity Description:**

local administration of a water improvement project

#### **Location Description:**

Kenna Consulting and Management Group 6321 S. East Street Indianapolis, IN 46227

#### **Activity Progress Narrative:**

Grant administration is ongoing.

## **Accomplishments Performance Measures**

No Accomplishments Performance Measures found.

## **Beneficiaries Performance Measures**

#### No Beneficiaries Performance Measures found.



## **Other Funding Sources Budgeted - Detail**

## No Other Match Funding Sources Found

#### **Other Funding Sources**

No Other Funding Sources Found Total Other Funding Sources





DR2-SP-09-168B drinking water improvements

**Activity Status:** 

Under Way

04/30/2012

**Project Title:** 

Ridgeville, Town of **Projected End Date:** 

**Completed Activity Actual End Date:** 

#### **Activitiy Category:**

#### Construction/reconstruction of water/sewer lines or systems

**Project Number:** 

DR2-SP-09-168

**Projected Start Date:** 

10/08/2010

#### **Benefit Type:** Area ()

#### National Low/Mod

National Objective:	Responsible Organization:		
Low/Mod	Ridgeville, Town of		
Overall	Apr 1 thru Jun 30, 2012	To Date	
Total Projected Budget from All Sources	N/A	\$934,775.00	
Total Budget	\$0.00	\$934,775.00	
Total Obligated	\$0.00	\$934,775.00	
Total Funds Drawdown	\$165,662.85	\$922,142.80	
Program Funds Drawdown	\$165,662.85	\$922,142.80	
Program Income Drawdown	\$0.00	\$0.00	
Program Income Received	\$0.00	\$0.00	
Total Funds Expended	\$165,662.85	\$922,142.80	
Ridgeville, Town of	\$165,662.85	\$922,142.80	
Match Contributed	\$0.00	\$0.00	

## **Activity Description:**

The Town of Ridgeville will use grant funds to make improvements to their water system. This project includes the installation of 3,300 LF of new 6&rdguo water main and 800 LF of 6&rdguo water main, 20 gate valves, 9 new fire hydrants, the construction of two new 150 gpm water wells, new 150 gpm water treatment plant, and surface restoration. These wastewater system improvements are necessary for the long-term economic recovery of the Disaster Affected Area

## **Location Description:**

various locations throughout the town of Ridgeville

#### **Activity Progress Narrative:**

Construction is complete. Closeout process has been initiated.

	This Report Period	Cumulative Actual Total / Expected
	Total	Total
# of Public Facilities	0	0/1
# of Linear feet of Public Improvement	0	0/4100



No Beneficiaries Performance Measures found.

## **Activity Locations**

No Activity Locations found.

## **Other Funding Sources Budgeted - Detail**

## No Other Match Funding Sources Found

Other Funding Sources No Other Funding Sources Found Total Other Funding Sources



DR2-SP-09-169A

Admin

## Grantee Activity Number: Activity Title:

Activitiy Category:	Activity Status:	
Administration	Under Way	
	,	
Project Number:	Project Title:	
DR2-SP-09-169	Salem	
Projected Start Date:	Projected End Date:	
10/07/2010	04/30/2012	
Benefit Type: ()	Completed Activity Actual I	End Date:
National Objective:	Responsible Organization:	
N/A	City of Salem	
Overall	Apr 1 thru Jun 30, 2012	To Date
Overall Total Projected Budget from All Sources		<b>To Date</b> \$33,000.00
	Apr 1 thru Jun 30, 2012	
Total Projected Budget from All Sources	<b>Apr 1 thru Jun 30, 2012</b> N/A	\$33,000.00
Total Projected Budget from All Sources Total Budget	<b>Apr 1 thru Jun 30, 2012</b> N/A \$0.00	\$33,000.00 \$33,000.00
Total Projected Budget from All Sources Total Budget Total Obligated	<b>Apr 1 thru Jun 30, 2012</b> N/A \$0.00 \$0.00	\$33,000.00 \$33,000.00 \$33,000.00
Total Projected Budget from All Sources Total Budget Total Obligated Total Funds Drawdown	<b>Apr 1 thru Jun 30, 2012</b> N/A \$0.00 \$0.00 \$0.00	\$33,000.00 \$33,000.00 \$33,000.00 \$31,000.00
Total Projected Budget from All Sources Total Budget Total Obligated Total Funds Drawdown Program Funds Drawdown	Apr 1 thru Jun 30, 2012 N/A \$0.00 \$0.00 \$0.00 \$0.00	\$33,000.00 \$33,000.00 \$33,000.00 \$31,000.00 \$31,000.00
Total Projected Budget from All Sources Total Budget Total Obligated Total Funds Drawdown Program Funds Drawdown Program Income Drawdown	Apr 1 thru Jun 30, 2012 N/A \$0.00 \$0.00 \$0.00 \$0.00 \$0.00 \$0.00	\$33,000.00 \$33,000.00 \$33,000.00 \$31,000.00 \$31,000.00 \$0.00

\$0.00

#### **Activity Description:**

**Match Contributed** 

Admin

#### **Location Description:**

Adminstrative Resources assoc 3200 Sycamore Ct, 1-A Columbus, IN

#### **Activity Progress Narrative:**

Grant administration is ongoing.

## **Accomplishments Performance Measures**

No Accomplishments Performance Measures found.

#### **Beneficiaries Performance Measures**

#### No Beneficiaries Performance Measures found.

\$0.00



Activity Locations					
Address	City	County	State	Zip	Status / Accept
			Indiana	-	Not Validated / N
Other Funding Sources Budge No Other Match Funding Sources					
Other Funding Sources					Amount
No Other Funding Sources Found					
Total Other Funding Sources					



DR2-SP-09-169B Water Facilities

**Activity Status:** 

Under Way

04/30/2012

City of Salem

Salem

**Project Title:** 

**Projected End Date:** 

**Responsible Organization:** 

**Completed Activity Actual End Date:** 

#### **Activitiy Category:**

Construction/reconstruction of water/sewer lines or systems

**Project Number:** 

DR2-SP-09-169

**Projected Start Date:** 

10/07/2010

Benefit Type: Area ( )

#### National Objective: Low/Mod

Overall	Apr 1 thru Jun 30, 2012	To Date
Total Projected Budget from All Sources	N/A	\$967,000.00
Total Budget	\$0.00	\$967,000.00
Total Obligated	\$0.00	\$967,000.00
Total Funds Drawdown	\$511,668.90	\$954,867.48
Program Funds Drawdown	\$511,668.90	\$954,867.48
Program Income Drawdown	\$0.00	\$0.00
Program Income Received	\$0.00	\$0.00
Total Funds Expended	\$511,668.90	\$954,867.48
City of Salem	\$511,668.90	\$954,867.48
Match Contributed	\$0.00	\$0.00

## **Activity Description:**

The City of Salem will use grant funds to make improvements to their water system. The project includes the construction of a presedimentation basin, the alteration of the chlorination and chemical feed system and lash mixer, the addition of two water pump generators, as well the construction of new chlorination and electrical rooms at the WTP. These improvements are necessary for the long term economic recovery of the City.

#### **Location Description:**

John Hay WTP Salem, IN

#### **Activity Progress Narrative:**

The clorination building is up and under roof. The pre-sedimentation basin has been constructed and most of the piping is complete.

	This Report Period	Cumulative Actual Total / Expected
	Total	Total
# of Public Facilities	0	0/1
# of Linear feet of Public Improvement	0	0/0



No Beneficiaries Performance Measures found.

## **Activity Locations**

No Activity Locations found.

## **Other Funding Sources Budgeted - Detail**

## No Other Match Funding Sources Found

Other Funding Sources No Other Funding Sources Found Total Other Funding Sources



## DR2-SP-09-170A Administration

Activitiy Category:	Activity Status:	
Administration	Under Way	
Project Number:	Project Title:	
DR2-09-170	Shoals	
Projected Start Date:	Projected End Date:	
10/04/2010	04/30/2012	
Benefit Type: ()	Completed Activity Actual I	End Date:
National Objective:	Responsible Organization:	
N/A	Shoals, Town of	
Overall	Apr 1 thru Jun 30, 2012	To Date
Overall Total Projected Budget from All Sources	<b>Apr 1 thru Jun 30, 2012</b> N/A	<b>To Date</b> \$32,730.00
	-	
Total Projected Budget from All Sources	N/A	\$32,730.00
Total Projected Budget from All Sources Total Budget	N/A \$0.00	\$32,730.00 \$32,730.00
Total Projected Budget from All Sources Total Budget Total Obligated	N/A \$0.00 \$0.00	\$32,730.00 \$32,730.00 \$32,730.00
Total Projected Budget from All Sources Total Budget Total Obligated Total Funds Drawdown	N/A \$0.00 \$0.00 \$1,000.00	\$32,730.00 \$32,730.00 \$32,730.00 \$30,957.00
Total Projected Budget from All Sources Total Budget Total Obligated Total Funds Drawdown Program Funds Drawdown	N/A \$0.00 \$0.00 \$1,000.00 \$1,000.00	\$32,730.00 \$32,730.00 \$32,730.00 \$30,957.00 \$30,957.00
Total Projected Budget from All Sources Total Budget Total Obligated Total Funds Drawdown Program Funds Drawdown Program Income Drawdown	N/A \$0.00 \$0.00 \$1,000.00 \$1,000.00 \$0.00	\$32,730.00 \$32,730.00 \$32,730.00 \$30,957.00 \$30,957.00 \$0.00
Total Projected Budget from All Sources Total Budget Total Obligated Total Funds Drawdown Program Funds Drawdown Program Income Drawdown Program Income Received	N/A \$0.00 \$0.00 \$1,000.00 \$1,000.00 \$0.00 \$0.00	\$32,730.00 \$32,730.00 \$32,730.00 \$30,957.00 \$30,957.00 \$0.00 \$0.00

## **Activity Description:**

Administration

#### **Location Description:**

Rhonda Rumble Southern Indiana Development Commission Loogootee

#### **Activity Progress Narrative:**

Grant administration is ongoing.

## **Accomplishments Performance Measures**

No Accomplishments Performance Measures found.

## **Beneficiaries Performance Measures**

#### No Beneficiaries Performance Measures found.



## **Other Funding Sources Budgeted - Detail**

## No Other Match Funding Sources Found

#### **Other Funding Sources**

No Other Funding Sources Found Total Other Funding Sources





DR2-SP-09-170B **Water Facilities** 

**Activity Status:** 

Under Way

04/30/2012

Shoals, Town of

Shoals

**Project Title:** 

**Projected End Date:** 

**Responsible Organization:** 

**Completed Activity Actual End Date:** 

#### **Activitiy Category:**

Construction/reconstruction of water/sewer lines or systems

**Project Number:** 

DR2-09-170

**Projected Start Date:** 

10/04/2010

**Benefit Type:** Area ()

National Objective: Low/Mod

# Overall

Overall	Apr 1 thru Jun 30, 2012	To Date
Total Projected Budget from All Sources	N/A	\$958,270.00
Total Budget	\$0.00	\$958,270.00
Total Obligated	\$0.00	\$958,270.00
Total Funds Drawdown	\$116,692.09	\$607,493.28
Program Funds Drawdown	\$116,692.09	\$607,493.28
Program Income Drawdown	\$0.00	\$0.00
Program Income Received	\$0.00	\$0.00
Total Funds Expended	\$116,692.09	\$607,493.28
Shoals, Town of	\$116,692.09	\$607,493.28
Match Contributed	\$0.00	\$0.00

## **Activity Description:**

The Town of Shoals will use grant funds to make water system improvements. Specifically, the project includes the rehabilitation and replacement of existing water distribution lines. These water system improvements are necessary for the long-term economic recovery of the Disaster Affected Area

#### **Location Description:**

Shoals, IN: Hwy 50 and Ironton Road near the school Poplar Street Hwy 50 on the West end of the system South Railroad St along Chicken Farm and Springhill Roads

#### **Activity Progress Narrative:**

Booster construction is finalizing. 85% complete.

## **Accomplishments Performance Measures**

#### No Accomplishments Performance Measures found.



No Beneficiaries Performance Measures found.

## **Activity Locations**

No Activity Locations found.

## **Other Funding Sources Budgeted - Detail**

No Other Match Funding Sources Found

#### Other Funding Sources No Other Funding Sources Found Total Other Funding Sources



## DR2-SP-09-171A Administration

Activitiy Category:	Activity Status:	
Administration	-	
	Under Way	
Project Number:	Project Title:	
DR2-SP-09-171	Sunman, Town of	
Projected Start Date:	Projected End Date:	
10/08/2010	04/30/2012	
Benefit Type:	Completed Activity Actual End Date:	
()		
National Objective:	Responsible Organization:	
N/A	Sunman, Town of	
Overall	Apr 1 thru Jun 30, 2012	To Date
Overall Total Projected Budget from All Sources	<b>Apr 1 thru Jun 30, 2012</b> N/A	<b>To Date</b> \$33,000.00
Total Projected Budget from All Sources	N/A	\$33,000.00
Total Projected Budget from All Sources Total Budget	N/A \$0.00	\$33,000.00 \$33,000.00
Total Projected Budget from All Sources Total Budget Total Obligated	N/A \$0.00 \$0.00	\$33,000.00 \$33,000.00 \$33,000.00
Total Projected Budget from All Sources Total Budget Total Obligated Total Funds Drawdown	N/A \$0.00 \$0.00 \$0.00	\$33,000.00 \$33,000.00 \$33,000.00 \$33,000.00
Total Projected Budget from All Sources Total Budget Total Obligated Total Funds Drawdown Program Funds Drawdown	N/A \$0.00 \$0.00 \$0.00 \$0.00	\$33,000.00 \$33,000.00 \$33,000.00 \$33,000.00 \$33,000.00
Total Projected Budget from All Sources Total Budget Total Obligated Total Funds Drawdown Program Funds Drawdown Program Income Drawdown	N/A \$0.00 \$0.00 \$0.00 \$0.00 \$0.00	\$33,000.00 \$33,000.00 \$33,000.00 \$33,000.00 \$33,000.00 \$0.00
Total Projected Budget from All Sources Total Budget Total Obligated Total Funds Drawdown Program Funds Drawdown Program Income Drawdown Program Income Received	N/A \$0.00 \$0.00 \$0.00 \$0.00 \$0.00 \$0.00	\$33,000.00 \$33,000.00 \$33,000.00 \$33,000.00 \$33,000.00 \$0.00 \$0.00

## **Activity Description:**

local administration of a wasterwater system improvement project.

#### **Location Description:**

Southeastern Indiana Regional planning Commission PO Box 765 Versailles, Indiana 47042

#### **Activity Progress Narrative:**

Grant administration is ongoing.

## **Accomplishments Performance Measures**

No Accomplishments Performance Measures found.

## **Beneficiaries Performance Measures**

#### No Beneficiaries Performance Measures found.



Activity Locations					
Address	City	County	State	Zip	Status / Accept
			Indiana	-	Not Validated / N
Other Funding Sources Budge No Other Match Funding Sources					
Other Funding Sources					Amount
No Other Funding Sources Found					
Total Other Funding Sources					



DR2-SP-09-171B wastewater improvements

#### Activitiy Category:

#### Construction/reconstruction of water/sewer lines or systems

**Project Number:** 

DR2-SP-09-171

Projected Start Date:

10/08/2010

Benefit Type: Area ( )

#### National Objective: Low/Mod

Under Way **Project Title:** Sunman, Town of **Projected End Date:** 04/30/2012 **Completed Activity Actual End Date:** 

#### **Responsible Organization:**

Sunman, Town of

**Activity Status:** 

Overall	Apr 1 thru Jun 30, 2012	To Date
Total Projected Budget from All Sources	N/A	\$699,959.90
Total Budget	\$0.00	\$699,959.90
Total Obligated	(\$267,040.10)	\$699,959.90
Total Funds Drawdown	\$3,259.99	\$699,959.90
Program Funds Drawdown	\$3,259.99	\$699,959.90
Program Income Drawdown	\$0.00	\$0.00
Program Income Received	\$0.00	\$0.00
Total Funds Expended	\$3,259.99	\$699,959.90
Sunman, Town of	\$3,259.99	\$699,959.90
Match Contributed	\$0.00	\$0.00

## **Activity Description:**

The Town of Sunman will use grants funds to make wastewater improvements. The project includes completing a sewer rehabilitation, the installation of manhole lids and riser reconstruction, rehabilitation 13,700 LF of lines, sewer point upgrades, bypass pumping, adjusting buried manholes to grade, and the installation of 25 lateral lines. These wastewater system improvements are necessary for the long-term economic recovery of the Disaster Affected Area

#### **Location Description:**

various locations throughout the town of Sunman

#### **Activity Progress Narrative:**

Project has been bid out and awarded. Construction is complete and closeout is scheduled for July.

	This Report Period	Cumulative Actual Total / Expected
	Total	Total
# of Public Facilities	0	0/1
# of Linear feet of Public Improvement	0	0/13700



No Beneficiaries Performance Measures found.

## **Activity Locations**

No Activity Locations found.

## **Other Funding Sources Budgeted - Detail**

## No Other Match Funding Sources Found

Other Funding Sources No Other Funding Sources Found Total Other Funding Sources



DR2-SP-09-172A water system improvements

**Activity Status:** 

Under Way

Union City

04/30/2012

\$0.00

**Project Title:** 

**Projected End Date:** 

Activitiy	Category:
-----------	-----------

Construction/reconstruction of water/sewer lines or systems

**Project Number:** 

DR2-SP-09-172

**Projected Start Date:** 

10/12/2010

Benefit Type: Area()	Completed Activity Actual End Date:	
National Objective:	Responsible Organization:	
Low/Mod	City of Union City	
Overall	Apr 1 thru Jun 30, 2012	To Date
Total Projected Budget from All Sources	N/A	\$836,000.00
Total Budget	\$0.00	\$836,000.00
Total Obligated	\$0.00	\$836,000.00
Total Funds Drawdown	\$22,175.49	\$836,000.00
Program Funds Drawdown	\$22,175.49	\$836,000.00
Program Income Drawdown	\$0.00	\$0.00
Program Income Received	\$0.00	\$0.00
Total Funds Expended	\$22,175.49	\$836,000.00
City of Union City	\$22,175.49	\$836,000.00

Match Contributed

#### **Activity Description:**

Constructed in 1935, the Union City water storage tank has structural and water quality problems and does not meet current safety standards. The City will use grant funds to construct a new storage tank that will meet safety standards, improve water quality and expand storage capacity. The old tank will be demolished as part of the project. The improved water quality and expanded storage capacity will contribute to the long-term economic recovery of the community.

#### **Location Description:**

Oak Street, Union City, Indiana

#### **Activity Progress Narrative:**

Construction is complete. Project has been monitoring and awaiting final closeout.

## **Accomplishments Performance Measures**

	This Report Period	Cumulative Actual Total / Expected
	Total	Total
# of Public Facilities	0	0/1

\$0.00



No Beneficiaries Performance Measures found.

## **Activity Locations**

No Activity Locations found.

## **Other Funding Sources Budgeted - Detail**

No Other Match Funding Sources Found

Other Funding Sources No Other Funding Sources Found Total Other Funding Sources





DR2-SP-09-173A

Admin

## **Grantee Activity Number: Activity Title:**

Activitiy Category:	Activity Status:	
Administration	Under Way	
Project Number:	Project Title:	
DR2-SP-09-173	Waynetown	
Projected Start Date:	Projected End Date:	
10/07/2010	04/30/2012	
Benefit Type: ()	Completed Activity Actual	End Date:
National Objective:	Responsible Organization:	
N/A	Waynetown, Town of	
Overall	Apr 1 thru Jun 30, 2012	To Date
Total Projected Budget from All Sources	N/A	\$31,500.00
Total Budget	\$0.00	\$31,500.00
Total Obligated	\$0.00	\$31,500.00
Total Funds Drawdown	\$0.00 \$31,500.00	

\$0.00

\$0.00

\$0.00

\$0.00

\$0.00

\$0.00

## **Activity Description:**

**Program Funds Drawdown Program Income Drawdown** 

Waynetown, Town of

**Program Income Received** 

**Total Funds Expended** 

**Match Contributed** 

Admin

#### **Location Description:**

**Tina Henderson** Mendenhall and Associates 113 E Main St Arcadia, IN

#### **Activity Progress Narrative:**

Grant administration is ongoing.

## **Accomplishments Performance Measures**

#### No Accomplishments Performance Measures found.

\$31,500.00

\$31,500.00

\$31,500.00

\$0.00

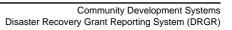
\$0.00

\$0.00



## No Beneficiaries Performance Measures found.

Activity Locations					
Address	City	County	State	Zip	Status / Accept
			Indiana	-	Not Validated / N
Other Funding Sources Budg No Other Match Funding Source					
Other Funding Sources					Amount
No Other Funding Sources Found					
Total Other Funding Sources					





DR2-SP-09-173B Sewer Facilities

**Activity Status:** 

Under Way

Waynetown

04/30/2012

**Project Title:** 

**Projected End Date:** 

Waynetown, Town of

**Responsible Organization:** 

**Completed Activity Actual End Date:** 

#### **Activitiy Category:**

#### Construction/reconstruction of water/sewer lines or systems

**Project Number:** 

DR2-SP-09-173

**Projected Start Date:** 

10/07/2010

Benefit Type: Area ( )

#### National Objective: Low/Mod

Overall	Apr 1 thru Jun 30, 2012	To Date
Total Projected Budget from All Sources	N/A	\$920,500.00
Total Budget	\$0.00	\$920,500.00
Total Obligated	\$0.00	\$920,500.00
Total Funds Drawdown	\$58,428.14	\$920,500.00
Program Funds Drawdown	\$58,428.14	\$920,500.00
Program Income Drawdown	\$0.00	\$0.00
Program Income Received	\$0.00	\$0.00
Total Funds Expended	\$58,428.14	\$920,500.00
Waynetown, Town of	\$58,428.14	\$920,500.00
Match Contributed	\$0.00	\$0.00

#### **Activity Description:**

Waynetown will make improvements to keep the Town&rsquos wastewater treatment system operating. Without immediate corrections to the wastewater treatment system, the Town is in danger of losing service for the majority of their residents and business district. The project includes 6,000 LF of cured-in-place pipe, replacement of broken or cracked pipe, and improvements to the wastewater treatment plant. These improvements will contribute to the long-term economic recovery of the community.

#### **Location Description:**

Waynetown, IN

#### **Activity Progress Narrative:**

The wastewater construction is complete. Waiting for administrative closeout.

	This Report Period	Cumulative Actual Total / Expected
	Total	Total
# of Public Facilities	0	0/1
# of Linear feet of Public Improvement	0	0/6000



No Beneficiaries Performance Measures found.

## **Activity Locations**

No Activity Locations found.

## **Other Funding Sources Budgeted - Detail**

## No Other Match Funding Sources Found

Other Funding Sources No Other Funding Sources Found Total Other Funding Sources



DR2-SP-09-174A

## Grantee Activity Number: Activity Title:

Admin

Activitiv Cotogony	Activity Statuce		
Activitiy Category:	Activity Status:		
Administration	Under Way		
Project Number:	Project Title:		
DR2-SP-09-174	Winslow		
Projected Start Date:	Projected End Date:		
10/04/2010	04/30/2012		
Benefit Type:	Completed Activity Actual I	End Date:	
()			
National Objective:	Responsible Organization:		
N/A	Winslow, Town of		
Overall	Apr 1 thru Jun 30, 2012	To Date	
Overall Total Projected Budget from All Sources	<b>Apr 1 thru Jun 30, 2012</b> N/A	<b>To Date</b> \$32,000.00	
Total Projected Budget from All Sources	N/A	\$32,000.00	
Total Projected Budget from All Sources Total Budget	N/A \$0.00	\$32,000.00 \$32,000.00	
Total Projected Budget from All Sources Total Budget Total Obligated	N/A \$0.00 \$0.00	\$32,000.00 \$32,000.00 \$32,000.00	
Total Projected Budget from All Sources Total Budget Total Obligated Total Funds Drawdown	N/A \$0.00 \$0.00 \$6,600.00	\$32,000.00 \$32,000.00 \$32,000.00 \$30,200.00	
Total Projected Budget from All Sources Total Budget Total Obligated Total Funds Drawdown Program Funds Drawdown	N/A \$0.00 \$0.00 \$6,600.00 \$6,600.00	\$32,000.00 \$32,000.00 \$32,000.00 \$30,200.00 \$30,200.00	
Total Projected Budget from All Sources Total Budget Total Obligated Total Funds Drawdown Program Funds Drawdown Program Income Drawdown	N/A \$0.00 \$0.00 \$6,600.00 \$6,600.00 \$0.00	\$32,000.00 \$32,000.00 \$32,000.00 \$30,200.00 \$30,200.00 \$0.00	
Total Projected Budget from All Sources Total Budget Total Obligated Total Funds Drawdown Program Funds Drawdown Program Income Drawdown Program Income Received	N/A \$0.00 \$0.00 \$6,600.00 \$6,600.00 \$0.00 \$0.00	\$32,000.00 \$32,000.00 \$32,000.00 \$30,200.00 \$30,200.00 \$0.00 \$0.00	

## **Activity Description:**

Admin

## **Location Description:**

Grant Admin Nathan Held Indiana 15 Regional Planning Commission 221 E First Street Ferdinand

#### **Activity Progress Narrative:**

Grant administration is ongoing.

## **Accomplishments Performance Measures**

#### No Accomplishments Performance Measures found.



No Beneficiaries Performance Measures found.

## **Activity Locations**

No Activity Locations found.

## **Other Funding Sources Budgeted - Detail**

No Other Match Funding Sources Found

#### Other Funding Sources No Other Funding Sources Found Total Other Funding Sources





DR2-SP-09-174B Water Facilities

**Activity Status:** 

Under Way

Winslow

04/30/2012

Winslow, Town of

**Project Title:** 

**Projected End Date:** 

**Responsible Organization:** 

**Completed Activity Actual End Date:** 

#### **Activitiy Category:**

Construction/reconstruction of water/sewer lines or systems

**Project Number:** 

DR2-SP-09-174

**Projected Start Date:** 

10/04/2010

Benefit Type: Area ( )

#### National Objective: Low/Mod

Overall	Apr 1 thru Jun 30, 2012	To Date
Total Projected Budget from All Sources	N/A	\$949,118.00
Total Budget	\$0.00	\$949,118.00
Total Obligated	\$0.00	\$949,118.00
Total Funds Drawdown	\$295,877.02	\$755,722.20
Program Funds Drawdown	\$295,877.02	\$755,722.20
Program Income Drawdown	\$0.00	\$0.00
Program Income Received	\$0.00	\$0.00
Total Funds Expended	\$295,877.02	\$755,722.20
Winslow, Town of	\$295,877.02	\$755,722.20
Match Contributed	\$0.00	\$0.00

#### **Activity Description:**

The Town of Winslow is under an Agreed Order with IDEM and must make improvements to the water distribution and treatment system. The proposed project will replace 70 valves on existing lines, install 8,782 LF of 6&rdquo and 4,452 LF of 8&rdquo pipe, replace 207 new service connections, install 25 new hydrant assemblies and the system will be looped to eliminate stagnant water and pressure issues. These improvements will contribute to the overall long-term economic recovery of the community.

#### **Location Description:**

Winslow, IN

#### **Activity Progress Narrative:**

83% completed. The remaining work consists mainly of peripheral installation, seeding and paving. Estimated completion July 2012.

	This Report Period	Cumulative Actual Total / Expected
	Total	Total
# of Public Facilities	0	0/1
# of Linear feet of Public Improvement	0	0/13234



No Beneficiaries Performance Measures found.

## **Activity Locations**

No Activity Locations found.

# **Other Funding Sources Budgeted - Detail**

## No Other Match Funding Sources Found

Other Funding Sources No Other Funding Sources Found Total Other Funding Sources Amount





DR2-SP-09-175A

# Grantee Activity Number: Activity Title:

Admin

Activitiy Category:	Activity Status:		
Administration	Under Way		
Project Number:	Project Title:		
DR2-SP-09-175	Wingate		
Projected Start Date:	Projected End Date:		
10/07/2010	04/30/2012		
Benefit Type: ()	Completed Activity Actual	End Date:	
National Objective:	Responsible Organization:		
N/A	Wingate, Town of		
Overall	Apr 1 thru Jun 30, 2012	To Date	
Total Projected Budget from All Sources	N/A	\$33,000.00	
Total Budget	\$0.00	\$33,000.00	
Total Obligated	\$0.00	\$33,000.00	
Total Funds Drawdown	\$4,500.00	\$33,000.00	
Program Funds Drawdown	\$4,500.00	\$33,000.00	
Program Income Drawdown	\$0.00	\$0.00	
Program Income Received	\$0.00	\$0.00	
Total Funds Expended	\$4,500.00	\$33,000.00	
Wingate, Town of	\$4,500.00	\$33,000.00	
Match Contributed	\$0.00	\$0.00	

## **Activity Description:**

Admin

## **Location Description:**

Sharon Negele with Beumer Consulting Farmland, IN

#### **Activity Progress Narrative:**

Grant administration is ongoing.

## **Accomplishments Performance Measures**

## No Accomplishments Performance Measures found.

#### **Beneficiaries Performance Measures**



# **Other Funding Sources Budgeted - Detail**

# No Other Match Funding Sources Found

#### **Other Funding Sources**

No Other Funding Sources Found Total Other Funding Sources Amount





**Activity Status:** 

Under Way

Wingate

04/30/2012

Wingate, Town of

**Project Title:** 

**Projected End Date:** 

**Responsible Organization:** 

**Completed Activity Actual End Date:** 

#### Activitiy Category:

#### Construction/reconstruction of water/sewer lines or systems

**Project Number:** 

DR2-SP-09-175

**Projected Start Date:** 

10/08/2010

#### Benefit Type: Area ( )

#### National Objective: Low/Mod

Overall	Apr 1 thru Jun 30, 2012	To Date
Total Projected Budget from All Sources	N/A	\$967,000.00
Total Budget	\$0.00	\$967,000.00
Total Obligated	\$0.00	\$967,000.00
Total Funds Drawdown	\$18,912.50	\$861,757.26
Program Funds Drawdown	\$18,912.50	\$861,757.26
Program Income Drawdown	\$0.00	\$0.00
Program Income Received	\$0.00	\$0.00
Total Funds Expended	\$18,912.50	\$861,757.26
Wingate, Town of	\$18,912.50	\$861,757.26
Match Contributed	\$0.00	\$0.00

## **Activity Description:**

The severe storms and flooding in the spring of 2008 caused tremendous stress on the aging water and wastewater systems. Failures at the lift stations resulted in backed up sewage in homes and businesses. The Town will use grant funds to make improvements to the water and wastewater systems. Improvements include: a new chemical storage building, new chlorination equipment and piping, chlorine contact tank shelter, replacement of lagoon aeration equipment, electrical and controls upgrades, replacement of discharge pipe, chemical room improvements, electrical upgrades, replacement of fire hydrants, replacement of gate valves and the existing main. These improvements will contribute to the long term economic recovery of the community.

## **Location Description:**

Wingate, IN Lift Stations East and West various locations throughout town

## **Activity Progress Narrative:**

Project is near completion. Waiting for resolution on a pump failure and expect the final claim to be presented within two weeks.

## **Accomplishments Performance Measures**

#### No Accomplishments Performance Measures found.



No Beneficiaries Performance Measures found.

## **Activity Locations**

No Activity Locations found.

## **Other Funding Sources Budgeted - Detail**

No Other Match Funding Sources Found

#### Other Funding Sources No Other Funding Sources Found Total Other Funding Sources

Amount





DR2-ST-09-008B Flood/Drainage

#### **Activitiy Category:**

#### Construction/reconstruction of water/sewer lines or systems

**Project Number:** 

DR2-09-008

#### **Projected Start Date:**

08/11/2009

#### Benefit Type: Area ( )

#### National Objective: Low/Mod

Activity Status: Completed Project Title: Brookston, Town of Projected End Date: 02/28/2011 Completed Activity Actual End Date:

#### **Responsible Organization:**

Brookston, Town of

Overall	Apr 1 thru Jun 30, 2012	To Date
Total Projected Budget from All Sources	N/A	\$608,513.73
Total Budget	\$0.00	\$608,513.73
Total Obligated	\$0.00	\$608,513.73
Total Funds Drawdown	\$0.00	\$608,513.73
Program Funds Drawdown	\$0.00	\$608,513.73
Program Income Drawdown	\$0.00	\$0.00
Program Income Received	\$0.00	\$0.00
Total Funds Expended	\$0.00	\$608,513.73
Brookston, Town of	\$0.00	\$608,513.73
Match Contributed	\$0.00	\$0.00

## **Activity Description:**

Storm Drainage project as a part of economic recovery

#### **Location Description:**

PO Box 238 Brookston, IN 47923

#### **Activity Progress Narrative:**

Project is complete.

## **Accomplishments Performance Measures**

#### No Accomplishments Performance Measures found.

## **Beneficiaries Performance Measures**



Activity Locations					
Address	City	County	State	Zip	Status / Accept
			Indiana	-	Not Validated / N
Other Funding Sources Budgete No Other Match Funding Sources F					
Other Funding Sources					Amount
No Other Funding Sources Found					
Total Other Funding Sources					



## DR2-ST-09-011A General Admin

Activitiy Category:	Activity Status:		
Administration	Completed		
Project Number:	Project Title:		
DR2-09-011	Farmersburg, Town of		
Projected Start Date:	Projected End Date:		
08/11/2009	02/28/2011		
Benefit Type: ()	Completed Activity Actual End Date:		
National Objective:	Responsible Organization:		
N/A	Farmersburg, Town of		
Overall	Apr 1 thru Jun 30, 2012	To Date	
Overall Total Projected Budget from All Sources	<b>Apr 1 thru Jun 30, 2012</b> N/A	<b>To Date</b> \$27,000.00	
Total Projected Budget from All Sources	N/A	\$27,000.00	
Total Projected Budget from All Sources Total Budget	N/A \$0.00	\$27,000.00 \$27,000.00	
Total Projected Budget from All Sources Total Budget Total Obligated	N/A \$0.00 \$0.00	\$27,000.00 \$27,000.00 \$27,000.00	
Total Projected Budget from All Sources Total Budget Total Obligated Total Funds Drawdown	N/A \$0.00 \$0.00 \$0.00	\$27,000.00 \$27,000.00 \$27,000.00 \$27,000.00	
Total Projected Budget from All Sources Total Budget Total Obligated Total Funds Drawdown Program Funds Drawdown	N/A \$0.00 \$0.00 \$0.00 \$0.00	\$27,000.00 \$27,000.00 \$27,000.00 \$27,000.00 \$27,000.00	
Total Projected Budget from All Sources Total Budget Total Obligated Total Funds Drawdown Program Funds Drawdown Program Income Drawdown	N/A \$0.00 \$0.00 \$0.00 \$0.00 \$0.00	\$27,000.00 \$27,000.00 \$27,000.00 \$27,000.00 \$27,000.00 \$0.00	
Total Projected Budget from All Sources Total Budget Total Obligated Total Funds Drawdown Program Funds Drawdown Program Income Drawdown Program Income Received	N/A \$0.00 \$0.00 \$0.00 \$0.00 \$0.00 \$0.00	\$27,000.00 \$27,000.00 \$27,000.00 \$27,000.00 \$27,000.00 \$0.00 \$0.00	

## **Activity Description:**

Local Admin

## **Location Description:**

307 W Hopewell Street Farmersburg, IN 47850

#### **Activity Progress Narrative:**

Activity is complete. Project monitored for compliance and closed.

## **Accomplishments Performance Measures**

No Accomplishments Performance Measures found.

## **Beneficiaries Performance Measures**



Activity Locations					
Address	City	County	State	Zip	Status / Accept
			Indiana	-	Not Validated / N
Other Funding Sources Budge No Other Match Funding Sources					
Other Funding Sources					Amount
No Other Funding Sources Found					
Total Other Funding Sources					



# DR2-ST-09-011B Flood/Drainage Facilities

# Activitiy Category:

## Rehabilitation/reconstruction of a public improvement

Project Number:

DR2-09-011

Projected Start Date: 08/11/2009

Benefit Type:

Area ()

#### National Objective: Low/Mod

Activity Status:
Completed
Project Title:
Farmersburg, Town of
Projected End Date:
02/28/2011
Completed Activity Actual End Date:

#### **Responsible Organization:**

Farmersburg, Town of

Overall Total Projected Budget from All Sources	<b>Apr 1 thru Jun 30, 2012</b> N/A	<b>To Date</b> \$973.000.00
Total Budget	\$0.00	\$973,000.00
Total Obligated	\$0.00	\$973,000.00
Total Funds Drawdown	\$0.00	\$973,000.00
Program Funds Drawdown	\$0.00	\$973,000.00
Program Income Drawdown	\$0.00	\$0.00
Program Income Received	\$0.00	\$0.00
Total Funds Expended	\$0.00	\$973,000.00
Farmersburg, Town of	\$0.00	\$973,000.00
Match Contributed	\$0.00	\$0.00

## **Activity Description:**

Storm Drainage as part of the overall economic recovery efforts.

## **Location Description:**

Multiple locations through out the town.

## **Activity Progress Narrative:**

Construction of the stormwater project is complete. The project was monitored for compliance and closed. All funds have been expended.

# **Accomplishments Performance Measures**

No Accomplishments Performance Measures found.

## **Beneficiaries Performance Measures**



Activity Locations					
Address	City	County	State	Zip	Status / Accept
			Indiana	-	Not Validated / N
Other Funding Sources Budge No Other Match Funding Sources					
Other Funding Sources					Amount
No Other Funding Sources Found					
Total Other Funding Sources					



## DR2-ST-09-023A General Admin

Activitiy Category:	Activity Status:		
Administration	Completed		
Project Number:	Project Title:		
DR2-09-023	Sandborn, Town of		
Projected Start Date:	Projected End Date:		
08/11/2009	02/28/2011		
Benefit Type: ()	Completed Activity Actual End Date:		
National Objective:	Responsible Organization:		
N/A	Sandborn, Town of		
Overall	Apr 1 thru Jun 30, 2012	To Date	
Overall Total Projected Budget from All Sources	<b>Apr 1 thru Jun 30, 2012</b> N/A	<b>To Date</b> \$27,500.00	
Total Projected Budget from All Sources	N/A	\$27,500.00	
Total Projected Budget from All Sources Total Budget	N/A \$0.00	\$27,500.00 \$27,500.00	
Total Projected Budget from All Sources Total Budget Total Obligated	N/A \$0.00 \$0.00	\$27,500.00 \$27,500.00 \$27,500.00	
Total Projected Budget from All Sources Total Budget Total Obligated Total Funds Drawdown	N/A \$0.00 \$0.00 \$0.00	\$27,500.00 \$27,500.00 \$27,500.00 \$27,500.00	
Total Projected Budget from All Sources Total Budget Total Obligated Total Funds Drawdown Program Funds Drawdown	N/A \$0.00 \$0.00 \$0.00 \$0.00	\$27,500.00 \$27,500.00 \$27,500.00 \$27,500.00 \$27,500.00	
Total Projected Budget from All Sources Total Budget Total Obligated Total Funds Drawdown Program Funds Drawdown Program Income Drawdown	N/A \$0.00 \$0.00 \$0.00 \$0.00 \$0.00	\$27,500.00 \$27,500.00 \$27,500.00 \$27,500.00 \$27,500.00 \$27,500.00	
Total Projected Budget from All Sources Total Budget Total Obligated Total Funds Drawdown Program Funds Drawdown Program Income Drawdown Program Income Received	N/A \$0.00 \$0.00 \$0.00 \$0.00 \$0.00 \$0.00	\$27,500.00 \$27,500.00 \$27,500.00 \$27,500.00 \$27,500.00 \$0.00 \$0.00	

## **Activity Description:**

Local Admin

#### **Location Description:**

PO Box 135 Sandborn, IN 47578

#### **Activity Progress Narrative:**

Grant administration is ongoing.

## **Accomplishments Performance Measures**

#### No Accomplishments Performance Measures found.

#### **Beneficiaries Performance Measures**



Activity Locations					
Address	City	County	State	Zip	Status / Accept
			Indiana	-	Not Validated / N
Other Funding Sources Budgete No Other Match Funding Sources F					
Other Funding Sources					Amount
No Other Funding Sources Found					
Total Other Funding Sources					



# DR2-ST-09-023B Flood/Drainage Facilities

#### Activitiy Category:

#### Construction/reconstruction of water/sewer lines or systems

**Project Number:** 

DR2-09-023

## **Projected Start Date:**

08/11/2009

#### Benefit Type: Area ( )

#### National Objective: Low/Mod

## Activity Status: Completed Project Title: Sandborn, Town of

## Projected End Date:

02/28/2011

#### **Completed Activity Actual End Date:**

#### **Responsible Organization:**

Sandborn, Town of

Overall	Apr 1 thru Jun 30, 2012	To Date
Total Projected Budget from All Sources	N/A	\$950,478.74
Total Budget	\$0.00	\$950,478.74
Total Obligated	\$0.00	\$950,478.74
Total Funds Drawdown	\$0.00	\$950,478.74
Program Funds Drawdown	\$0.00	\$950,478.74
Program Income Drawdown	\$0.00	\$0.00
Program Income Received	\$0.00	\$0.00
Total Funds Expended	\$0.00	\$950,478.74
Sandborn, Town of	\$0.00	\$950,478.74
Match Contributed	\$0.00	\$0.00

## **Activity Description:**

Storm drainage as part of overall economic recovery efforts.

## **Location Description:**

Throughout town of Sandborn

## **Activity Progress Narrative:**

Construction started in this quarter and continues without delay.

## **Accomplishments Performance Measures**

	This Report Period	Cumulative Actual Total / Expected
	Total	Total
Activity funds eligible for DREF (Ike	0	0/662515



## No Beneficiaries Performance Measures found.

Activity Locations					
Address	City	County	State	Zip	Status / Accept
			Indiana	-	Not Validated / N
Other Funding Sources Budg	•				
Other Funding Sources					Amount
No Other Funding Sources Found					
Total Other Funding Sources					

Community Development Systems Disaster Recovery Grant Reporting System (DRGR)



## DR2-ST-09-028A General Admin

Activitiy Category:	Activity Status:				
Administration	Completed				
Project Number:	: Project Title:				
DR2-09-028	Wabash, City of				
Projected Start Date:	Projected End Date:				
08/11/2009	02/28/2011				
Benefit Type:	Completed Activity Actual	End Date:			
()					
National Objective:	Responsible Organization:				
N/A	Wabash, City of				
Overall	Apr 1 thru Jun 30, 2012	To Date			
Total Projected Budget from All Sources	N/A	\$28,000.00			
Total Budget	\$0.00	\$28,000.00			
Total Obligated	\$0.00	\$28,000.00			
Total Funds Drawdown	\$0.00	\$28,000.00			
Program Funds Drawdown	\$0.00	\$28,000.00			
Program Income Drawdown	\$0.00	\$0.00			
Program Income Received	\$0.00	\$0.00			
Total Funds Expended	\$0.00	\$28,000.00			
	<b>4</b> 000				

## **Activity Description:**

Local Admin

## **Location Description:**

202 South Wabash St. Wabash, IN 46992

**Activity Progress Narrative:** 

## **Accomplishments Performance Measures**

No Accomplishments Performance Measures found.

## **Beneficiaries Performance Measures**



# **Other Funding Sources Budgeted - Detail**

# No Other Match Funding Sources Found

#### **Other Funding Sources**

No Other Funding Sources Found Total Other Funding Sources Amount





DR2-ST-09-094A Local Admin

**Activity Status:** 

Under Way

**Project Title:** 

**Brown County** 

02/28/2012

**Brown County** 

**Projected End Date:** 

**Completed Activity Actual End Date:** 

**Responsible Organization:** 

# Activitiy Category: Administration

Project Number: DR2-09-094 Projected Start Date: 07/08/2010

# Benefit Type:

National Objective: N/A

Overall	Apr 1 thru Jun 30, 2012	To Date
Total Projected Budget from All Sources	N/A	\$16,200.00
Total Budget	\$0.00	\$16,200.00
Total Obligated	\$0.00	\$16,200.00
Total Funds Drawdown	\$0.00	\$16,200.00
Program Funds Drawdown	\$0.00	\$16,200.00
Program Income Drawdown	\$0.00	\$0.00
Program Income Received	\$0.00	\$0.00
Total Funds Expended	\$0.00	\$16,200.00
Brown County	\$0.00	\$16,200.00
Match Contributed	\$0.00	\$0.00

## **Activity Description:**

Local Admin for application

## **Location Description:**

PO Box 37 Nashivlle IN 47448

## **Activity Progress Narrative:**

Grant administration is ongoing.

## **Accomplishments Performance Measures**

No Accomplishments Performance Measures found.

## **Beneficiaries Performance Measures**



Activity Locations					
Address	City	County	State	Zip	Status / Accept
			Indiana	-	Not Validated / N
Other Funding Sources Budge No Other Match Funding Sources					
Other Funding Sources					Amount
No Other Funding Sources Found					
Total Other Funding Sources					



DR2-ST-09-094B Storm Drainage

Activitiy Category:	Activity Status:	
Rehabilitation/reconstruction of a public improvement	Under Way	
Project Number:	Project Title:	
DR2-09-094	Brown County	
Projected Start Date:	Projected End Date:	
07/08/2010	02/28/2012	
Benefit Type: Area ( )	Completed Activity Actual I	End Date:
National Objective:	Responsible Organization:	
Low/Mod	Brown County	
Overall	Apr 1 thru Jun 30, 2012	To Date
Overall Total Projected Budget from All Sources	<b>Apr 1 thru Jun 30, 2012</b> N/A	<b>To Date</b> \$423,800.00
	•	
Total Projected Budget from All Sources	N/A	\$423,800.00
Total Projected Budget from All Sources Total Budget	N/A \$0.00	\$423,800.00 \$423,800.00
Total Projected Budget from All Sources Total Budget Total Obligated	N/A \$0.00 \$0.00	\$423,800.00 \$423,800.00 \$423,800.00
Total Projected Budget from All Sources Total Budget Total Obligated Total Funds Drawdown	N/A \$0.00 \$0.00 \$0.00	\$423,800.00 \$423,800.00 \$423,800.00 \$423,800.00
Total Projected Budget from All Sources Total Budget Total Obligated Total Funds Drawdown Program Funds Drawdown	N/A \$0.00 \$0.00 \$0.00 \$0.00	\$423,800.00 \$423,800.00 \$423,800.00 \$423,800.00 \$423,800.00
Total Projected Budget from All Sources Total Budget Total Obligated Total Funds Drawdown Program Funds Drawdown Program Income Drawdown	N/A \$0.00 \$0.00 \$0.00 \$0.00 \$0.00	\$423,800.00 \$423,800.00 \$423,800.00 \$423,800.00 \$423,800.00 \$0.00
Total Projected Budget from All Sources Total Budget Total Obligated Total Funds Drawdown Program Funds Drawdown Program Income Drawdown Program Income Received	N/A \$0.00 \$0.00 \$0.00 \$0.00 \$0.00 \$0.00	\$423,800.00 \$423,800.00 \$423,800.00 \$423,800.00 \$423,800.00 \$0.00 \$0.00

#### **Activity Description:**

Grant funds will be used to make improvements to the existing storm water system to alleviate flooding issues in the town. At total of 2,416 linear feet of storm sewer pipe will be installed and existing manholes and inlets will also be replaced.

#### **Location Description:**

Town of Helmsburg on West Main Street between First Street and Second Street, on Second Street between SR 45 and West Main Street, at the intersection of Norht Street and Second Street, north of SR45 and SR 6, and running forth from SR 45 along Yoder Lane.

#### **Activity Progress Narrative:**

Construction is complete. Closeout process initiated.

#### **Accomplishments Performance Measures**

	This Report Period	Cumulative Actual Total / Expected
	Total	Total
# of Linear feet of Public Improvement	0	0/2416
Activity funds eligible for DREF (Ike	0	0/233090



Activity Locations					
Address	City	County	State	Zip	Status / Accept
			Indiana	-	Not Validated / N
Other Funding Sources Budg No Other Match Funding Source					
Other Funding Sources					Amount
No Other Funding Sources Found					
Total Other Funding Sources					



DR2-ST-09-096A Local Admin

**Activity Status:** 

Under Way

**Project Title:** 

**Projected End Date:** 

**Responsible Organization:** 

**Completed Activity Actual End Date:** 

Town of Dale

02/28/2012

Town of Dale

## Activitiy Category: Administration Project Number: DR2-09-096 Projected Start Date: 07/08/2010 Benefit Type: ( )

National Objective: N/A

Overall	Apr 1 thru Jun 30, 2012	To Date
Total Projected Budget from All Sources	N/A	\$30,400.00
Total Budget	\$0.00	\$30,400.00
Total Obligated	\$0.00	\$30,400.00
Total Funds Drawdown	\$0.00	\$30,400.00
Program Funds Drawdown	\$0.00	\$30,400.00
Program Income Drawdown	\$0.00	\$0.00
Program Income Received	\$0.00	\$0.00
Total Funds Expended	\$0.00	\$30,400.00
Dale, Town of	\$0.00	\$30,400.00
Match Contributed	\$0.00	\$0.00

## **Activity Description:**

Local Admin

## **Location Description:**

PO Box 117 Dale IN 47523

#### **Activity Progress Narrative:**

Grant administration is ongoing.

## **Accomplishments Performance Measures**

No Accomplishments Performance Measures found.

## **Beneficiaries Performance Measures**



Activity Locations					
Address	City	County	State	Zip	Status / Accept
			Indiana	-	Not Validated / N
Other Funding Sources Budge No Other Match Funding Sources					
Other Funding Sources					Amount
No Other Funding Sources Found					
Total Other Funding Sources					



DR2-ST-09-096B Storm Drainage System

#### Activitiy Category:

#### Rehabilitation/reconstruction of a public improvement

Project Number:

DR2-09-096

**Projected Start Date:** 

07/08/2010

#### Benefit Type: Area ( )

#### National Objective: Low/Mod

Activity Status:
Under Way

Project Title: Town of Dale Projected End Date:

*-*02/28/2012

#### **Completed Activity Actual End Date:**

#### **Responsible Organization:**

Dale, Town of

Overall	Apr 1 thru Jun 30, 2012	To Date
Total Projected Budget from All Sources	N/A	\$885,600.00
Total Budget	\$0.00	\$885,600.00
Total Obligated Total Funds Drawdown	\$0.00 \$0.00	\$885,600.00 \$870,990.00
Program Funds Drawdown	\$0.00	\$870,990.00
Program Income Drawdown	\$0.00	\$0.00
Program Income Received	\$0.00	\$0.00
Total Funds Expended	\$0.00	\$870,990.00
Dale, Town of	\$0.00	\$870,990.00
Match Contributed	\$0.00	\$0.00

## **Activity Description:**

Grant funds will be used to make improvements to the existing storm water system to alleviate flooding issues in town. The project will include a total of 2,480 linear feet of sewer pipe and 26 inlets, 16 manholes, and 2 concrete headwall structures.

## **Location Description:**

Throughout the town.

## **Activity Progress Narrative:**

All facilities installed. Awaiting final drawdown for payment of retainage.

## **Accomplishments Performance Measures**

	This Report Period	Cumulative Actual Total / Expected
	Total	Total
# of Linear feet of Public Improvement	0	0/2480



## No Beneficiaries Performance Measures found.

Activity Locations					
Address	City	County	State	Zip	Status / Accept
			Indiana	-	Not Validated / N
Other Funding Sources Budg					
Other Funding Sources					Amount
No Other Funding Sources Found					
Total Other Funding Sources					

Community Development Systems Disaster Recovery Grant Reporting System (DRGR)



DR2-ST-09-097A Local Admin

Activitiy Category:	Activity Status:		
Administration	Under Way		
Project Number:	Project Title:		
DR2-09-097	Town of Decker		
Projected Start Date:	Projected End Date:		
07/08/2010	02/28/2012		
Benefit Type:	Completed Activity Actual End Date:		
National Objective:	Responsible Organization:		
N/A	Town of Decker		
Overall	Apr 1 thru Jun 30, 2012	To Date	
Overall Total Projected Budget from All Sources	<b>Apr 1 thru Jun 30, 2012</b> N/A	<b>To Date</b> \$33,000.00	
Total Projected Budget from All Sources	N/A	\$33,000.00	
Total Projected Budget from All Sources Total Budget	N/A \$0.00	\$33,000.00 \$33,000.00	
Total Projected Budget from All Sources Total Budget Total Obligated	N/A \$0.00 \$0.00	\$33,000.00 \$33,000.00 \$33,000.00	
Total Projected Budget from All Sources Total Budget Total Obligated Total Funds Drawdown	N/A \$0.00 \$0.00 \$0.00	\$33,000.00 \$33,000.00 \$33,000.00 \$33,000.00	
Total Projected Budget from All Sources Total Budget Total Obligated Total Funds Drawdown Program Funds Drawdown	N/A \$0.00 \$0.00 \$0.00 \$0.00	\$33,000.00 \$33,000.00 \$33,000.00 \$33,000.00 \$33,000.00	
Total Projected Budget from All Sources Total Budget Total Obligated Total Funds Drawdown Program Funds Drawdown Program Income Drawdown	N/A \$0.00 \$0.00 \$0.00 \$0.00 \$0.00	\$33,000.00 \$33,000.00 \$33,000.00 \$33,000.00 \$33,000.00 \$0.00	
Total Projected Budget from All Sources Total Budget Total Obligated Total Funds Drawdown Program Funds Drawdown Program Income Drawdown Program Income Received	N/A \$0.00 \$0.00 \$0.00 \$0.00 \$0.00 \$0.00 \$0.00	\$33,000.00 \$33,000.00 \$33,000.00 \$33,000.00 \$33,000.00 \$0.00 \$0.00	

#### **Activity Description:**

Local Admin

#### **Location Description:**

307 E Oak Street Decker, IN 47524

#### **Activity Progress Narrative:**

Grant administration is ongoing.

## **Accomplishments Performance Measures**

#### No Accomplishments Performance Measures found.

#### **Beneficiaries Performance Measures**



Activity Locations					
Address	City	County	State	Zip	Status / Accept
			Indiana	-	Not Validated / N
Other Funding Sources Budgeter No Other Match Funding Sources Fo					
Other Funding Sources					Amount
No Other Funding Sources Found					
Total Other Funding Sources					



Activitiy Category:	Activity Status:		
Rehabilitation/reconstruction of a public improvement	Under Way		
Project Number:	Project Title:		
DR2-09-097	Town of Decker		
Projected Start Date:	Projected End Date:		
07/08/2010	02/28/2012		
Benefit Type: Area ( )	Completed Activity Actual I	End Date:	
National Objective:	Responsible Organization:		
Low/Mod	Town of Decker		
Overall Total Projected Budget from All Sources	<b>Apr 1 thru Jun 30, 2012</b> N/A	<b>To Date</b> \$967,000.00	
Total Budget	\$0.00	\$967,000.00	
Total Obligated	\$0.00	\$967,000.00	
Total Funds Drawdown	\$43,807.00	\$966,972.08	
Program Funds Drawdown	\$43,807.00	\$966,972.08	
Program Income Drawdown	\$0.00	\$0.00	
Program Income Received	\$0.00	\$0.00	
Total Funds Expended	\$43,807.00	\$966,972.08	
Town of Decker	\$43,807.00	\$966,972.08	
Match Contributed	\$0.00	\$0.00	

#### **Activity Description:**

Grant funds will be used to make improvements to the existing storm water system to alleviate flooding issues in town. The project will include a total of 2,480 linear feet of sewer pipe and 26 inlets, 16 manholes, and 2 concrete headwall structures.

#### **Location Description:**

Oak Street, 1st Street, State Road 241, 2nd Street, Broadway Street and 4th Street, Broadway Street alon g3rd to Church Street, Broadway and Church street, and 3rd Street starting at Oak and ending behind post office.

#### **Activity Progress Narrative:**

Construction is complete. Awaiting monitoring.

#### **Accomplishments Performance Measures**

No Accomplishments Performance Measures found.

#### **Beneficiaries Performance Measures**



# **Other Funding Sources Budgeted - Detail**

# No Other Match Funding Sources Found

#### **Other Funding Sources**

No Other Funding Sources Found Total Other Funding Sources Amount



DR2-ST-09-098A Local Admin

## Activitiy Category: Administration Project Number: DR2-09-098 Projected Start Date: 07/08/2010 Benefit Type: () National Objective:

N/A

Activity Status: Under Way Project Title: Town of Fulton Projected End Date: 02/28/2012 Completed Activity Actual End Date:

#### **Responsible Organization:**

Town of Fulton

Overall	Apr 1 thru Jun 30, 2012	To Date
Total Projected Budget from All Sources	N/A	\$8,650.00
Total Budget	\$0.00	\$8,650.00
Total Obligated	\$0.00	\$8,650.00
Total Funds Drawdown	\$0.00	\$8,650.00
Program Funds Drawdown	\$0.00	\$8,650.00
Program Income Drawdown	\$0.00	\$0.00
Program Income Received	\$0.00	\$0.00
Total Funds Expended	\$0.00	\$8,650.00
Town of Fulton	\$0.00	\$8,650.00
Match Contributed	\$0.00	\$0.00

## **Activity Description:**

Local Admin

#### **Location Description:**

507 N. Street Road 25

#### **Activity Progress Narrative:**

grant admin is ongoing

## **Accomplishments Performance Measures**

No Accomplishments Performance Measures found.

## **Beneficiaries Performance Measures**



Activity Locations					
Address	City	County	State	Zip	Status / Accept
			Indiana	-	Not Validated / N
Other Funding Sources Budgeter No Other Match Funding Sources Fo					
Other Funding Sources					Amount
No Other Funding Sources Found					
Total Other Funding Sources					



DR2-ST-09-098B Storm Drainage System

#### Rehabilitation/reconstruction of a public improvement

Project Number:

DR2-09-098

**Projected Start Date:** 

07/08/2010

#### Benefit Type: Area ( )

#### National Objective: Low/Mod

Activity Status:	
Under Way	
Project Title:	

Town of Fulton
Projected End Date:

02/28/2012

#### **Completed Activity Actual End Date:**

#### **Responsible Organization:**

Town of Fulton

Overall	Apr 1 thru Jun 30, 2012	To Date
Total Projected Budget from All Sources	N/A	\$846,350.00
Total Budget	\$0.00	\$846,350.00
Total Obligated	\$0.00	\$846,350.00
Total Funds Drawdown	\$0.00	\$846,350.00
Program Funds Drawdown	\$0.00	\$846,350.00
Program Income Drawdown	\$0.00	\$0.00
Program Income Received	\$0.00	\$0.00
Total Funds Expended	\$0.00	\$846,350.00
Town of Fulton	\$0.00	\$846,350.00
Match Contributed	\$0.00	\$0.00

## **Activity Description:**

Grant funds will be used to make improvements to the existing storm water system to alleviate flooding issues in town. The project will include a total of 3,975 linear feet of storm sewer and 25 storm structures (inlets and manholes).

## **Location Description:**

Miller Street, Davis Street, Brown Street, Monroe Street, and Wright Street

## Activity Progress Narrative:

Construction is complete. Closeout forms submitted and waiting on administrative closeout.

# **Accomplishments Performance Measures**

	This Report Period	<b>Cumulative Actual Total / Expected</b>
	Total	Total
# of Linear feet of Public Improvement	0	0/3975



Activity Locations					
Address	City	County	State	Zip	Status / Accept
			Indiana	-	Not Validated / N
Other Funding Sources Budg	•				
Other Funding Sources					Amount
No Other Funding Sources Found					
Total Other Funding Sources					





Activitiy Category:
Administration
Project Number:
DR2-09-099
Projected Start Date:
07/08/2010
Benefit Type: ()
National Objective:
N/A

Activity Status: Completed Project Title: Town of Grandview Projected End Date: 02/28/2012 Completed Activity Actual End Date:

#### **Responsible Organization:**

Town of Grandview

Overall	Apr 1 thru Jun 30, 2012	To Date
Total Projected Budget from All Sources	N/A	\$28,900.00
Total Budget	\$0.00	\$28,900.00
Total Obligated	\$0.00	\$28,900.00
Total Funds Drawdown	\$0.00	\$28,900.00
Program Funds Drawdown	\$0.00	\$28,900.00
Program Income Drawdown	\$0.00	\$0.00
Program Income Received	\$0.00	\$0.00
Total Funds Expended	\$0.00	\$28,900.00
Town of Grandview	\$0.00	\$28,900.00
Match Contributed	\$0.00	\$0.00

#### **Activity Description:**

Local Admin

#### **Location Description:**

316 Main Street Grandview IN 47615

#### **Activity Progress Narrative:**

Grant administration is ongoing.

## **Accomplishments Performance Measures**

#### No Accomplishments Performance Measures found.

#### **Beneficiaries Performance Measures**



Activity Locations					
Address	City	County	State	Zip	Status / Accept
			Indiana	-	Not Validated / N
Other Funding Sources Budgeter No Other Match Funding Sources Fo					
Other Funding Sources					Amount
No Other Funding Sources Found					
Total Other Funding Sources					



DR2-ST-09-099B Storm Drainage System

Activitiy	Category:
-----------	-----------

#### Rehabilitation/reconstruction of a public improvement

Project Number:

DR2-09-099

**Projected Start Date:** 

07/08/2010

#### Benefit Type: Area ( )

#### National Objective: Low/Mod

Completed	
Project Title:	
Town of Grandview	
Projected End Date:	
02/28/2012	
<b>Completed Activity Actual End D</b>	ate:

#### **Responsible Organization:**

Town of Grandview

**Activity Status:** 

Overall	Apr 1 thru Jun 30, 2012	To Date
Total Projected Budget from All Sources	N/A	\$739,887.87
Total Budget	\$0.00	\$739,887.87
Total Obligated	(\$94,662.13)	\$739,887.87
Total Funds Drawdown	\$0.00	\$739,887.87
Program Funds Drawdown	\$0.00	\$739,887.87
Program Income Drawdown	\$0.00	\$0.00
Program Income Received	\$0.00	\$0.00
Total Funds Expended	\$0.00	\$739,887.87
Town of Grandview	\$0.00	\$739,887.87
Match Contributed	\$0.00	\$0.00

# Activity Description:

Grant funds will be used to make improvements to the existing storm water system to alleviate flooding issues in town. The project will include a total of 6,070 linear feet of improvements including the replacement of culverts.

## **Location Description:**

Finch Street, Ninth Sreet, Y intersectin of Main STreet and SR 66, West 8th St., East Street, Troy Road, Church Street near 11th Street, 4th Street and Locust, Grand Avenue and 4th Street, 3rd Street between Locust and Church Streets, 2nd Street near Sycamore Street, Goose Creek from 2nd Street through and beyond SR 66.

## **Activity Progress Narrative:**

Construction is compelte. Monitoring was conducted on May 12, 2012.

# **Accomplishments Performance Measures**

	This Report Period	Cumulative Actual Total / Expected
	Total	Total
# of Linear feet of Public Improvement	0	0/6070



No Beneficiaries Performance Measures found.

# **Activity Locations**

No Activity Locations found.

# **Other Funding Sources Budgeted - Detail**

No Other Match Funding Sources Found

## Other Funding Sources No Other Funding Sources Found Total Other Funding Sources



Activitiy Category:	Activity Status:		
Administration	Under Way		
Project Number:	Project Title:		
DR2-09-100	Town of Hamlet		
Projected Start Date:	Projected End Date:		
07/09/2010	02/28/2012		
Benefit Type: ()	Completed Activity Actual En	d Date:	
National Objective:	Responsible Organization:		
N/A	Town of Hamlet		
Overall	Apr 1 thru Jun 30, 2012	To Date	
Total Projected Budget from All Sources	N/A	\$4,100.0	
Total Budget	\$0.00	\$4,100.0	
Total Obligated	\$0.00	\$4,100.0	
Total Funds Drawdown	\$0.00	\$4,100.0	
Program Funds Drawdown	\$0.00	\$4,100.0	
Program Funds Drawdown Program Income Drawdown	\$0.00 \$0.00		
-		\$4,100.0	

Town of Hamlet

**Match Contributed** 

## **Activity Description:**

Local Admin

## **Location Description:**

PO Box 181 Hamlet, IN 46532

#### **Activity Progress Narrative:**

Grantee did not submit the required quarterly report. The grantee is considered non-compliant by our office adn will be unable to make any draws until report is submitted.

\$0.00

\$0.00

## **Accomplishments Performance Measures**

No Accomplishments Performance Measures found.

## **Beneficiaries Performance Measures**

No Beneficiaries Performance Measures found.

To Date \$4,100.00 \$4,100.00 \$4,100.00 \$4,100.00 \$4,100.00 \$0.00 \$0.00

\$4,100.00

\$4,100.00

\$0.00



Activity Locations					
Address	City	County	State	Zip	Status / Accept
			Indiana	-	Not Validated / N
Other Funding Sources Budgeter No Other Match Funding Sources Fo					
Other Funding Sources					Amount
No Other Funding Sources Found					
Total Other Funding Sources					



Activitiy Category:	Activity Status:		
Rehabilitation/reconstruction of a public improvement	Under Way		
Project Number:	Project Title:		
DR2-09-100	Town of Hamlet		
Projected Start Date:	Projected End Date:		
07/09/2010	02/28/2012		
Benefit Type: Area ( )	Completed Activity Actual I	End Date:	
National Objective:	Responsible Organization:		
Low/Mod	Town of Hamlet		
Overall Total Projected Budget from All Sources	<b>Apr 1 thru Jun 30, 2012</b> N/A	<b>To Date</b> \$865,900.00	
Total Budget	\$0.00	\$865,900.00	
Total Obligated	\$0.00	\$865,900.00	
Total Funds Drawdown	\$0.00	\$865,900.00	
Program Funds Drawdown	\$0.00	\$865,900.00	
Program Income Drawdown	\$0.00	\$0.00	
Program Income Received	\$0.00	\$0.00	
Total Funds Expended	\$0.00	\$865,900.00	
Town of Hamlet	\$0.00	\$865,900.00	
Match Contributed	\$0.00	\$0.00	

## **Activity Description:**

Grant funds will be used to make improvements to the existing storm water system to alleviate flooding issues in town. The project will include a total of 5,307 linear feet of storm sewer, 10 manholes, 13 manholes, and 53 box inlets.

#### **Location Description:**

Throughout the town of Hamlet

## **Activity Progress Narrative:**

Grantee did not submit the required quarterly report. The grantee is considered non-compliant by our office and will be unable to make any draws until report is submitted.

	This Report Period	Cumulative Actual Total / Expected
	Total	Total
# of Linear feet of Public Improvement	0	0/5307



Activity Locations					
Address	City	County	State	Zip	Status / Accept
			Indiana	-	Not Validated / N
Other Funding Sources Budg	•				
Other Funding Sources					Amount
No Other Funding Sources Found					
Total Other Funding Sources					





DR2-ST-09-101A Storm Drainage System

Activitiy Category:	Activity Status:		
Rehabilitation/reconstruction of a public improvement	Completed		
Project Number:	Project Title:		
DR2-09-101	Town of Hope		
Projected Start Date:	Projected End Date:		
07/09/2010	02/28/2012		
Benefit Type: Area()	Completed Activity Actual End Date:		
National Objective:	Responsible Organization:		
Low/Mod	Town of Hope		
Overall	Apr 1 thru Jun 30, 2012	To Date	
Total Projected Budget from All Sources	N/A	\$656,833.07	
Total Budget	(\$171,811.93)	\$656,833.07	
Total Obligated	\$0.00	\$656,833.07	
Total Funds Drawdown	\$0.00	\$656,833.07	
Program Funds Drawdown	\$0.00	\$656,833.07	
Program Income Drawdown	\$0.00	\$0.00	
Program Income Received	\$0.00	\$0.00	
Total Funds Expended	\$0.00	\$656,833.07	
Town of Hope	\$0.00	\$656,833.07	
Match Contributed	\$0.00	\$0.00	

## **Activity Description:**

Grant funds will be used to make improvements to the existing storm water system to alleviate flooding issues in town. The project will include a total of 4,540 linear feet of piping and 24 inlets.

#### **Location Description:**

SR 9 between South Street, Seminary Street, west of SR 9 and the Moravian Church, Maple and Seminary STreeets, Walnut adn Seminary Street, Mill and Race Streets, Locust and High STreets, Robbins Street and Seminary Street intersection Railroad Avenue from Aikens to Union STreets, Shaefer Drive

#### **Activity Progress Narrative:**

Activity complete, closed and monitored for compliance.

	This Report Period	Cumulative Actual Total / Expected
	Total	Total
# of Linear feet of Public Improvement	4540	4540/4540



No Beneficiaries Performance Measures found.

# **Activity Locations**

No Activity Locations found.

## **Other Funding Sources Budgeted - Detail**

No Other Match Funding Sources Found

Other Funding Sources No Other Funding Sources Found Total Other Funding Sources





DR2-ST-09-102A

# Local Admin

Activitiy Category:	Activity Status:		
Administration	Completed		
Project Number:	Project Title:		
DR2-09-102	Town of Largo		
Projected Start Date:	Projected End Date:		
07/09/2010	02/28/2012		
Benefit Type:	Completed Activity Actual End Date:		
()			
National Objective:	Responsible Organization:		
N/A	Town of Largo		
Overall	Apr 1 thru lup 30, 2012	To Date	
Overall Total Projected Budget from All Sources	<b>Apr 1 thru Jun 30, 2012</b> N/A	To Date \$12,000,00	
Total Projected Budget from All Sources	N/A	\$12,000.00	
Total Projected Budget from All Sources Total Budget	N/A \$0.00	\$12,000.00 \$12,000.00	
Total Projected Budget from All Sources Total Budget Total Obligated	N/A \$0.00 \$0.00	\$12,000.00 \$12,000.00 \$12,000.00	
Total Projected Budget from All Sources Total Budget Total Obligated Total Funds Drawdown	N/A \$0.00 \$0.00 \$0.00	\$12,000.00 \$12,000.00 \$12,000.00 \$12,000.00	
Total Projected Budget from All Sources Total Budget Total Obligated Total Funds Drawdown Program Funds Drawdown	N/A \$0.00 \$0.00 \$0.00 \$0.00	\$12,000.00 \$12,000.00 \$12,000.00 \$12,000.00 \$12,000.00	
Total Projected Budget from All Sources Total Budget Total Obligated Total Funds Drawdown Program Funds Drawdown Program Income Drawdown	N/A \$0.00 \$0.00 \$0.00 \$0.00 \$0.00	\$12,000.00 \$12,000.00 \$12,000.00 \$12,000.00 \$12,000.00 \$0.00	
Total Projected Budget from All Sources Total Budget Total Obligated Total Funds Drawdown Program Funds Drawdown Program Income Drawdown Program Income Received	N/A \$0.00 \$0.00 \$0.00 \$0.00 \$0.00 \$0.00	\$12,000.00 \$12,000.00 \$12,000.00 \$12,000.00 \$12,000.00 \$0.00 \$0.00	

## **Activity Description:**

Local Admin

## **Location Description:**

PO Box 305 Largo, IN 46941

#### **Activity Progress Narrative:**

Activity is complete and has been closed and monitored for compliance.

## **Accomplishments Performance Measures**

No Accomplishments Performance Measures found.

## **Beneficiaries Performance Measures**



# **Other Funding Sources Budgeted - Detail**

# No Other Match Funding Sources Found

#### **Other Funding Sources**

No Other Funding Sources Found Total Other Funding Sources





DR2-ST-09-102B Storm Drainage System

## Rehabilitation/reconstruction of a public improvement

Project Number:

DR2-09-102

**Projected Start Date:** 

07/09/2010

#### Benefit Type: Area ( )

#### National Objective: Low/Mod

Activity Status:	
Completed	
Project Title:	
Town of Largo	
Projected End Date:	
02/28/2012	
Completed Activity Ac	tual End Date:

Town of Largo

		<b>T D</b> (
Overall	Apr 1 thru Jun 30, 2012	To Date
Total Projected Budget from All Sources	N/A	\$275,746.91
Total Budget	(\$28,553.09)	\$275,746.91
Total Obligated	(\$28,553.09)	\$275,746.91
Total Funds Drawdown	\$0.00	\$275,746.91
Program Funds Drawdown	\$0.00	\$275,746.91
Program Income Drawdown	\$0.00	\$0.00
Program Income Received	\$0.00	\$0.00
Total Funds Expended	\$0.00	\$275,746.91
Town of Largo	\$0.00	\$275,746.91
Match Contributed	\$0.00	\$0.00
Town of Largo	\$0.00	\$275,746.91

# **Activity Description:**

Grant funds will be used to make improvements to the existing storm water system to alleviate flooding issues in town. The project will include a total of 1,955 linear feet of new storm pipe to replace existing inadequate system.

# **Location Description:**

Throughout town of Largo

## **Activity Progress Narrative:**

Activity is complete and has been closed and monitored for compliance.

	This Report Period	Cumulative Actual Total / Expected
	Total	Total
# of Linear feet of Public Improvement	1955	1955/1955



No Beneficiaries Performance Measures found.

# **Activity Locations**

No Activity Locations found.

# **Other Funding Sources Budgeted - Detail**

No Other Match Funding Sources Found

## Other Funding Sources No Other Funding Sources Found Total Other Funding Sources



DR2-ST-09-103A

# Local Admin

Activitiy Category:	Activity Status:		
Administration	Under Way		
Project Number:	Project Title:		
DR2-09-103	Town of LaPaz		
Projected Start Date:	Projected End Date:		
07/09/2010	02/28/2012		
Benefit Type:	Completed Activity Actual E	nd Date:	
()			
National Objective:	Responsible Organization:		
N/A	Town of LaPaz		
Overall	Apr 1 thru Jun 30, 2012	To Date	
Total Projected Budget from All Sources	N/A	\$12,150.00	
Total Budget	\$0.00	\$12,150.00	
Total Obligated	\$0.00	\$12,150.00	
Total Funds Drawdown	\$0.00	\$0.00	
Program Funds Drawdown	\$0.00	\$0.00	
Program Income Drawdown	\$0.00	\$0.00	
Program Income Received	\$0.00	\$0.00	
Total Funds Expended	\$0.00	\$0.00	
Town of LaPaz	\$0.00	\$0.00	

## **Activity Description:**

Local Admin

## **Location Description:**

PO Box 820LaPaz, IN 46573

#### **Activity Progress Narrative:**

Grant administration is ongoing.

# **Accomplishments Performance Measures**

No Accomplishments Performance Measures found.

# **Beneficiaries Performance Measures**



Activity Locations					
Address	City	County	State	Zip	Status / Accept
			Indiana	-	Not Validated / N
Other Funding Sources Budge No Other Match Funding Sources					
Other Funding Sources					Amount
No Other Funding Sources Found					
Total Other Funding Sources					



DR2-ST-09-103B Storm Drainage System

Activitiy Category:	Activity Status:		
Rehabilitation/reconstruction of a public improvement	Under Way		
Project Number:	Project Title:		
DR2-09-103	Town of LaPaz		
Projected Start Date:	Projected End Date:		
07/09/2010	02/28/2012		
Benefit Type: Area ( )	Completed Activity Actual Er	nd Date:	
National Objective:	Responsible Organization:		
Low/Mod	Town of LaPaz		
Overall	Apr 1 thru Jun 30, 2012	To Date	
Total Projected Budget from All Sources	N/A	\$960,621.00	
Total Budget	\$0.00	\$960,621.00	
Total Obligated	\$0.00	\$960,621.00	
Total Funds Drawdown	\$205,720.93	\$305,876.93	
Program Funds Drawdown	\$205,720.93	\$305,876.93	
Program Income Drawdown	\$0.00	\$0.00	
Program Income Received	\$0.00	\$0.00	
Total Funds Expended	\$205,720.93	\$305,876.93	
Town of LaPaz	\$205,720.93	\$305,876.93	
Match Contributed	\$0.00	\$0.00	

## **Activity Description:**

Grant funds will be used to make improvements to the existing storm water system to alleviate flooding issues in town. The project will include a total of 5,320 linear feet of new storm pipe, installation of curbs and gutters along the streets, catch basins, and manholes.

#### **Location Description:**

SW corner of the fire station property to the county regulated ditch on the east side of the Town Hall at West 1B Road and along Walnut Street from US 31 to the county regulated ditch at the west end of Wlanut Street.

#### **Activity Progress Narrative:**

Work has encountered major delay because of soil. A partial cave-in and resulting discussions on how to procede have taken place. Additional time will be needed to complete project, possible within 60 days.

	This Report Period	Cumulative Actual Total / Expected
	Total	Total
# of Linear feet of Public Improvement	0	0/5320
Activity funds eligible for DREF (Ike	0	0/576372



No Beneficiaries Performance Measures found.

# **Activity Locations**

No Activity Locations found.

# **Other Funding Sources Budgeted - Detail**

# No Other Match Funding Sources Found

Other Funding Sources No Other Funding Sources Found Total Other Funding Sources



DR2-ST-09-104A

# Local Admin

Activitiy Category:	Activity Status:		
Administration	Completed		
Project Number:	Project Title:		
DR2-09-104	Town of Laurel		
Projected Start Date:	Projected End Date:		
07/09/2010	02/28/2012		
Benefit Type:	Completed Activity Actual End Date:		
()			
National Objective:	Responsible Organization:		
N/A	Town of Laurel		
Overall	Apr 1 thru Jun 30, 2012	To Date	
Total Projected Budget from All Sources	N/A	\$32,700.00	
Total Budget	\$0.00	\$32,700.00	
Total Obligated	\$0.00	\$32,700.00	
Total Funds Drawdown	\$0.00	\$32,700.00	
Program Funds Drawdown	\$0.00	\$32,700.00	
Program Income Drawdown	\$0.00	\$0.00	
Program Income Received	\$0.00	\$0.00	
Total Funds Expended	\$0.00	\$32,700.00	
Town of Laurel	\$0.00	\$32,700.00	
Match Contributed	\$0.00	\$0.00	

## **Activity Description:**

Local Admin

## **Location Description:**

PO Box 232 Laurel IN 47024

# Activity Progress Narrative:

Project is complete and has been closed and monitored for compliance.

## **Accomplishments Performance Measures**

No Accomplishments Performance Measures found.

## **Beneficiaries Performance Measures**



# **Other Funding Sources Budgeted - Detail**

# No Other Match Funding Sources Found

#### **Other Funding Sources**

No Other Funding Sources Found Total Other Funding Sources



DR2-ST-09-104B Storm Drainage System

Activitiy	Category:
-----------	-----------

#### Rehabilitation/reconstruction of a public improvement

Project Number:

DR2-09-104

**Projected Start Date:** 

07/09/2010

#### Benefit Type: Area ( )

#### National Objective: Low/Mod

	, etataoi
Complet	ed
Project	t Title:
Town of	Laurel
Project	ted End Date:
02/28/20	012
Comple	eted Activity Actual End Date:

## Responsible Organization:

Town of Laurel

**Activity Status:** 

Overall	Apr 1 thru Jun 30, 2012	To Date
Total Projected Budget from All Sources	N/A	\$774,159.36
Total Budget	(\$183,140.64)	\$774,159.36
Total Obligated	(\$183,140.64)	\$774,159.36
Total Funds Drawdown	\$0.00	\$774,159.36
Program Funds Drawdown	\$0.00	\$774,159.36
Program Income Drawdown	\$0.00	\$0.00
Program Income Received	\$0.00	\$0.00
Total Funds Expended	\$0.00	\$774,159.36
Town of Laurel	\$0.00	\$774,159.36
Match Contributed	\$0.00	\$0.00

# **Activity Description:**

Grant funds will be used to make improvements to the existing storm water system to alleviate flooding issues in town. The project will include a total of 5,217 linear feet of catch basins, trapezoidal concrete channels and culverts, and storm sewer.

# **Location Description:**

Throughout town of Laurel

# Activity Progress Narrative:

Activity is complete. Project has been closed and monitored for compliance.

	This Report Period	Cumulative Actual Total / Expected
	Total	Total
# of Linear feet of Public Improvement	5217	5217/5217



No Beneficiaries Performance Measures found.

# **Activity Locations**

No Activity Locations found.

# **Other Funding Sources Budgeted - Detail**

No Other Match Funding Sources Found

## Other Funding Sources No Other Funding Sources Found Total Other Funding Sources



DR2-ST-09-105A Local Admin

# Activitiy Category: Administration Project Number: DR2-09-105 Projected Start Date: 07/09/2010 Benefit Type: ( ) National Objective: N/A

Activity Status: Under Way Project Title: Town of Marengo Projected End Date: 02/28/2012 Completed Activity Actual End Date:

#### **Responsible Organization:**

Town of Marengo

Overall	Apr 1 thru Jun 30, 2012	To Date
Total Projected Budget from All Sources	N/A	\$31,488.00
Total Budget	\$0.00	\$31,488.00
Total Obligated	\$0.00	\$31,488.00
Total Funds Drawdown	\$0.00	\$31,488.00
Program Funds Drawdown	\$0.00	\$31,488.00
Program Income Drawdown	\$0.00	\$0.00
Program Income Received	\$0.00	\$0.00
Total Funds Expended	\$0.00	\$31,488.00
Town of Marengo	\$0.00	\$31,488.00
Match Contributed	\$0.00	\$0.00

## **Activity Description:**

Local Admin

## **Location Description:**

PO Box 206 Marengo, IN 47140

## **Activity Progress Narrative:**

Grant administration is ongoing.

# **Accomplishments Performance Measures**

## No Accomplishments Performance Measures found.

## **Beneficiaries Performance Measures**



Activity Locations					
Address	City	County	State	Zip	Status / Accept
			Indiana	-	Not Validated / N
Other Funding Sources Budgeter No Other Match Funding Sources Fo					
Other Funding Sources					Amount
No Other Funding Sources Found					
Total Other Funding Sources					



DR2-ST-09-105B Storm Drainage System

Activitiy Category:	Activity Status:		
Rehabilitation/reconstruction of a public improvement	Under Way		
Project Number:	Project Title:		
DR2-09-105	Town of Marengo		
Projected Start Date:	Projected End Date:		
07/09/2010	02/28/2012		
Benefit Type: Area ( )	Completed Activity Actual I	End Date:	
National Objective:	Responsible Organization:		
Low/Mod	Town of Marengo		
Overall	Apr 1 thru Jun 30, 2012	To Date	
Total Projected Budget from All Sources	N/A	\$945,606.00	
Total Budget	\$0.00	\$945,606.00	
Total Obligated	\$0.00	\$945,606.00	
Total Funds Drawdown	\$193,590.83	\$912,583.16	
Program Funds Drawdown	\$193,590.83	\$912,583.16	
Program Income Drawdown	\$0.00	\$0.00	
Program Income Received	\$0.00	\$0.00	
Total Funds Expended	\$193,590.83	\$912,583.16	
Town of Marengo	\$193,590.83	\$912,583.16	
Match Contributed	\$0.00	\$0.00	

## **Activity Description:**

Grant funds will be used to make improvements to the existing storm water system to alleviate flooding issues in town. The project will include a total of 4,526 linear feet of storm drainage piping ranging in size from 12-36 inches in diameter and nearly 70 drainage structures.

#### **Location Description:**

South side of State Road 64, State Road 66 east along Union St., Jefferson St. from Sugar St. east side of Byrum St., Pleasant Avenue, First St., Park Avenue and Sugar St.

#### **Activity Progress Narrative:**

Project is complete. Closeout form 1 has been submitted.

	This Report Period	Cumulative Actual Total / Expected
	Total	Total
# of Linear feet of Public Improvement	0	0/4526
Activity funds eligible for DREF (Ike	0	0/472803



No Beneficiaries Performance Measures found.

# **Activity Locations**

No Activity Locations found.

# **Other Funding Sources Budgeted - Detail**

# No Other Match Funding Sources Found

Other Funding Sources No Other Funding Sources Found Total Other Funding Sources



DR2-ST-09-106A Storm Drainage System

Activitiy Category:
Rehabilitation/reconstruction of a public improvement
Project Number:
DR2-09-106
Projected Start Date:
07/09/2010
Benefit Type: Area()
National Objective:
Low/Mod
Overall
Total Projected Budget from All Sources
Total Budget
Total Obligated
Total Funds Drawdown
Program Funds Drawdown
Program Income Drawdown
Program Income Received
Total Funds Expended

**Activity Status:** Under Way **Project Title:** Town of Medaryville **Projected End Date:** 02/28/2012 **Completed Activity Actual End Date: Responsible Organization:** Town of Medaryville

rall	Apr 1 thru Jun 30, 2012	To Date
Projected Budget from All Sources	N/A	\$922,680.00
Budget	\$0.00	\$922,680.00
Obligated	\$0.00	\$922,680.00
Funds Drawdown	\$416,462.49	\$742,639.23
ogram Funds Drawdown	\$416,462.49	\$742,639.23
ogram Income Drawdown	\$0.00	\$0.00
ram Income Received	\$0.00	\$0.00
Funds Expended	\$416,462.49	\$742,639.23
Town of Medaryville	\$416,462.49	\$742,639.23
h Contributed	\$0.00	\$0.00

## **Activity Description:**

**Match Contributed** 

Grant funds will be used to make improvements to the existing storm water system to alleviate flooding issues in town. The project will include a total of 9,310 linear feet of storm sewer. Also, 40 manholes, 2outfall structures, 37 tons of HMA surface, 42 tons of HMA intermediate, 134 tons of stone based and 1,000 cubic yards of granular backfill will be included in project.

#### **Location Description:**

Throughout the town of Medaryville

## **Activity Progress Narrative:**

Project is complete. Closeout will be iniatied in 3rd quarter of 2012.

	This Report Period	Cumulative Actual Total / Expected
	Total	Total
# of Linear feet of Public Improvement	0	0/9310



No Beneficiaries Performance Measures found.

# **Activity Locations**

No Activity Locations found.

# **Other Funding Sources Budgeted - Detail**

No Other Match Funding Sources Found

## Other Funding Sources No Other Funding Sources Found Total Other Funding Sources





DR2-ST-09-107A

# Local Admin

Activitiy Category:	Activity Status:	
Administration	Completed	
Project Number:	Project Title:	
DR2-09-107	Town of Mentone	
Projected Start Date:	Projected End Date:	
07/09/2010	02/28/2012	
Benefit Type:	Completed Activity Actual End Date:	
()		
National Objective:	Responsible Organization:	
N/A	Town of Mentone	
Overall	Apr 1 thru Jun 30 2012	To Date
Overall Total Projected Budget from All Sources	<b>Apr 1 thru Jun 30, 2012</b> N/A	<b>To Date</b> \$3,000.00
Overall Total Projected Budget from All Sources Total Budget		<b>To Date</b> \$3,000.00 \$3,000.00
Total Projected Budget from All Sources	N/A	\$3,000.00
Total Projected Budget from All Sources Total Budget	N/A \$0.00	\$3,000.00 \$3,000.00
Total Projected Budget from All Sources Total Budget Total Obligated	N/A \$0.00 \$0.00	\$3,000.00 \$3,000.00 \$3,000.00
Total Projected Budget from All Sources Total Budget Total Obligated Total Funds Drawdown	N/A \$0.00 \$0.00 \$0.00	\$3,000.00 \$3,000.00 \$3,000.00 \$3,000.00
Total Projected Budget from All Sources Total Budget Total Obligated Total Funds Drawdown Program Funds Drawdown	N/A \$0.00 \$0.00 \$0.00 \$0.00	\$3,000.00 \$3,000.00 \$3,000.00 \$3,000.00 \$3,000.00
Total Projected Budget from All Sources Total Budget Total Obligated Total Funds Drawdown Program Funds Drawdown Program Income Drawdown	N/A \$0.00 \$0.00 \$0.00 \$0.00 \$0.00	\$3,000.00 \$3,000.00 \$3,000.00 \$3,000.00 \$3,000.00 \$0.00
Total Projected Budget from All Sources Total Budget Total Obligated Total Funds Drawdown Program Funds Drawdown Program Income Drawdown Program Income Received	N/A \$0.00 \$0.00 \$0.00 \$0.00 \$0.00 \$0.00 \$0.00	\$3,000.00 \$3,000.00 \$3,000.00 \$3,000.00 \$3,000.00 \$0.00 \$0.00

## **Activity Description:**

Local Admin

## **Location Description:**

PO Box 562

## **Activity Progress Narrative:**

Activity is complete and has been closed and monitored for compliance.

# **Accomplishments Performance Measures**

No Accomplishments Performance Measures found.

# **Beneficiaries Performance Measures**



# **Other Funding Sources Budgeted - Detail**

# No Other Match Funding Sources Found

#### **Other Funding Sources**

No Other Funding Sources Found Total Other Funding Sources



DR2-ST-09-107B Storm Drainage System

Activitiy Category:	Activity Status:	
Rehabilitation/reconstruction of a public improvement	Completed	
Project Number:	Project Title:	
DR2-09-107	Town of Mentone	
Projected Start Date:	Projected End Date:	
07/09/2010	02/28/2012	
Benefit Type: Area()	Completed Activity Actual Er	nd Date:
National Objective:	Responsible Organization:	
Low/Mod	Town of Mentone	
Overall Total Projected Budget from All Sources	<b>Apr 1 thru Jun 30, 2012</b> N/A	<b>To Date</b> \$997,000.00
Total Budget	\$0.00	\$997,000.00
Total Obligated Total Funds Drawdown	\$0.00 \$0.00	\$997,000.00 \$997,000.00
Program Funds Drawdown	\$0.00	\$997.000.00
Program Income Drawdown	\$0.00	\$0.00
Program Income Received	\$0.00	\$0.00
Total Funds Expended	\$0.00	\$997,000.00
Town of Mentone	\$0.00	\$997,000.00
Match Contributed	\$0.00	\$0.00

## **Activity Description:**

Grant funds will be used to make improvements to the existing storm water system to alleviate flooding issues in town. The project will include a total of 5,744 linear feet of sewer pipe, 16 manholes, and 31 inlet structures.

#### **Location Description:**

Maple and Morgan Streets, along Maple Street to Franklin Street, then south to Harrison Street, then west to Walnut Street, then south to Jackson St., then west to Oak Street, then south acorss the railroad right-of-way to Main Street, then west to Meredith Ditch.

#### **Activity Progress Narrative:**

Activity is complete and has been closed and monitored for compliance.

	This Report Period	Cumulative Actual Total / Expected
	Total	Total
# of Linear feet of Public Improvement	5744	5744/5744



No Beneficiaries Performance Measures found.

# **Activity Locations**

No Activity Locations found.

# **Other Funding Sources Budgeted - Detail**

No Other Match Funding Sources Found

## Other Funding Sources No Other Funding Sources Found Total Other Funding Sources





DR2-ST-09-108A Storm Drainage System

## Rehabilitation/reconstruction of a public improvement

Project Number:

DR2-09-108

**Projected Start Date:** 

07/09/2010

Benefit Type: Area ( )

#### National Objective: Low/Mod

Under Way
Project Title:
Town of Monon
Projected End Date:
02/28/2012

# **Completed Activity Actual End Date:**

## **Responsible Organization:**

Town of Monon

**Activity Status:** 

Overall	Apr 1 thru Jun 30, 2012	To Date
Total Projected Budget from All Sources	N/A	\$897,000.00
Total Budget	\$0.00	\$897,000.00
Total Obligated	\$0.00	\$897,000.00
Total Funds Drawdown	\$77,460.64	\$690,181.32
Program Funds Drawdown	\$77,460.64	\$690,181.32
Program Income Drawdown	\$0.00	\$0.00
Program Income Received	\$0.00	\$0.00
Total Funds Expended	\$77,460.64	\$690,181.32
Town of Monon	\$77,460.64	\$690,181.32
Match Contributed	\$0.00	\$0.00

# **Activity Description:**

Grant funds will be used to make improvements to the existing storm water system to alleviate flooding issues in town. The town was severely hit by the 2008 storms. The project will include a total of 3,550 linear feet of storm lines.

## **Location Description:**

Along McKillip Ditch that runs along the south edge of town.

# Activity Progress Narrative:

99% complete. Waiting on NIPSCO to complete electrical installation. Project will close in 3rd quarter.

	This Report Period Cumulative Actual Total / B	
	Total	Total
# of Linear feet of Public Improvement	0	0/3550



No Beneficiaries Performance Measures found.

# **Activity Locations**

No Activity Locations found.

# **Other Funding Sources Budgeted - Detail**

No Other Match Funding Sources Found

## Other Funding Sources No Other Funding Sources Found Total Other Funding Sources



DR2-ST-09-109A Storm Drainage System

## Rehabilitation/reconstruction of a public improvement

**Project Number:** 

DR2-09-109

**Projected Start Date:** 

07/09/2010

Benefit Type: Area ( )

#### National Objective: Low/Mod

Activity Status:
Under Way
Project Title:
Town of North Liberty
Projected End Date:
02/28/2012
Completed Activity Actual End Date:

## **Responsible Organization:**

Town of North Liberty

Overall	Apr 1 thru Jun 30, 2012	To Date
Total Projected Budget from All Sources	N/A	\$798,306.97
Total Budget	\$0.00	\$798,306.97
Total Obligated	\$0.00	\$975,450.00
Total Funds Drawdown	\$0.00	\$798,306.97
Program Funds Drawdown	\$0.00	\$798,306.97
Program Income Drawdown	\$0.00	\$0.00
Program Income Received	\$0.00	\$0.00
Total Funds Expended	\$0.00	\$798,306.97
Town of North Liberty	\$0.00	\$798,306.97
Match Contributed	\$0.00	\$0.00

## **Activity Description:**

Grant funds will be used to make improvements to the existing storm water system to alleviate flooding issues in town. A total of 11,750 linear feet of under drains, pipes, curbs and gutters will be replaced as well as 22 storms inlets and 12 manholes

## **Location Description:**

Maple Avenue from Main St. to SR 23 and on Liberty St. from Main Street to King Street.

## **Activity Progress Narrative:**

Construction is complete. Awaiting montoring.

	This Report Period	Cumulative Actual Total / Expected
	Total	Total
# of Linear feet of Public Improvement	0	0/11750



Activity Locations					
Address	City	County	State	Zip	Status / Accept
			Indiana	-	Not Validated / N
Other Funding Sources Budg					
Other Funding Sources					Amount
No Other Funding Sources Found					
Total Other Funding Sources					



DR2-ST-09-110A Storm Drainage System

Activitiy Category:
Rehabilitation/reconstruction of a public improvement
Project Number:
DR2-09-110
Projected Start Date:
07/12/2010
Benefit Type: Area()
National Objective:
Low/Mod
Overall
Overall Total Projected Budget from All Sources
Total Projected Budget from All Sources
Total Projected Budget from All Sources Total Budget
Total Projected Budget from All Sources Total Budget Total Obligated

```
Activity Status:
Under Way
Project Title:
City of North Vernon
Projected End Date:
02/28/2012
Completed Activity Actual End Date:
```

#### **Responsible Organization:**

North Vernon, City of

Overall	Apr 1 thru Jun 30, 2012	To Date
Total Projected Budget from All Sources	N/A	\$1,000,000.00
Total Budget	\$0.00	\$1,000,000.00
Total Obligated	\$0.00	\$1,000,000.00
Total Funds Drawdown	\$115,975.01	\$704,280.01
Program Funds Drawdown	\$115,975.01	\$704,280.01
Program Income Drawdown	\$0.00	\$0.00
Program Income Received	\$0.00	\$0.00
Total Funds Expended	\$115,975.01	\$704,280.01
North Vernon, City of	\$115,975.01	\$704,280.01
Match Contributed	\$0.00	\$0.00

## **Activity Description:**

Grant funds will be used to make improvements to the existing storm water system to alleviate flooding issues in the city. The project will include over 9,250 linear feet of storm sewer upgrades and rain gardens to Shull Park, College Street Lincoln Avenue and the city park

#### **Location Description:**

Shull Park, College Street, Lincoln Avenue, and City Park,

## **Activity Progress Narrative:**

Construction is compelte. All of the storm sewer upgrades have been installed. Awaiting monitoring.

	This Report Period	<b>Cumulative Actual Total / Expected</b>
	Total	Total
# of Linear feet of Public Improvement	0	0/9250



No Beneficiaries Performance Measures found.

# **Activity Locations**

No Activity Locations found.

# **Other Funding Sources Budgeted - Detail**

No Other Match Funding Sources Found

## Other Funding Sources No Other Funding Sources Found Total Other Funding Sources



DR2-ST-09-111A

# Local Admin

Activitiy Category:	Activity Status:	
Administration	Completed	
Project Number:	Project Title:	
DR2-09-111	Town of Osgood	
Projected Start Date:	Projected End Date:	
07/12/2010	02/28/2012	
Benefit Type:	Completed Activity Actual End Date:	
National Objective:	<b>Responsible Organization:</b>	
N/A	Town of Osgood	
Overall	Apr 1 thru Jun 30, 2012	To Date
Overall Total Projected Budget from All Sources	<b>Apr 1 thru Jun 30, 2012</b> N/A	<b>To Date</b> \$32,850.00
	•	
Total Projected Budget from All Sources	N/A	\$32,850.00
Total Projected Budget from All Sources Total Budget	N/A \$0.00	\$32,850.00 \$32,850.00
Total Projected Budget from All Sources Total Budget Total Obligated	N/A \$0.00 \$0.00	\$32,850.00 \$32,850.00 \$32,850.00
Total Projected Budget from All Sources Total Budget Total Obligated Total Funds Drawdown	N/A \$0.00 \$0.00 \$0.00	\$32,850.00 \$32,850.00 \$32,850.00 \$32,850.00
Total Projected Budget from All Sources Total Budget Total Obligated Total Funds Drawdown Program Funds Drawdown	N/A \$0.00 \$0.00 \$0.00 \$0.00	\$32,850.00 \$32,850.00 \$32,850.00 \$32,850.00 \$32,850.00
Total Projected Budget from All Sources Total Budget Total Obligated Total Funds Drawdown Program Funds Drawdown Program Income Drawdown	N/A \$0.00 \$0.00 \$0.00 \$0.00 \$0.00	\$32,850.00 \$32,850.00 \$32,850.00 \$32,850.00 \$32,850.00 \$0.00
Total Projected Budget from All Sources Total Budget Total Obligated Total Funds Drawdown Program Funds Drawdown Program Income Drawdown Program Income Received	N/A \$0.00 \$0.00 \$0.00 \$0.00 \$0.00 \$0.00 \$0.00	\$32,850.00 \$32,850.00 \$32,850.00 \$32,850.00 \$32,850.00 \$0.00 \$0.00

## **Activity Description:**

Local Admin

## **Location Description:**

147 West Ripley Street

## **Activity Progress Narrative:**

Activity is complete and has been closed and monitored for compliance.

# **Accomplishments Performance Measures**

No Accomplishments Performance Measures found.

# **Beneficiaries Performance Measures**



# **Other Funding Sources Budgeted - Detail**

# No Other Match Funding Sources Found

#### **Other Funding Sources**

No Other Funding Sources Found Total Other Funding Sources



DR2-ST-09-111B Storm Drainage System

Activitiy Category:	Activity Status:		
Rehabilitation/reconstruction of a public improvement	Completed		
Project Number:	Project Title:		
DR2-09-111	Town of Osgood		
Projected Start Date:	Projected End Date:		
02/12/2010	02/28/2012		
Benefit Type: Area ( )	Completed Activity Actual End Date:		
National Objective:	Responsible Organization:	1	
Low/Mod	Town of Osgood		
Overall	Apr 1 thru Jun 30, 2012	To Date	
Total Projected Budget from All Sources	N/A	\$544,20	
Total Budget	(\$417,943.68)	\$544,20	
Total Obligated	(\$417,943.68)	\$544,20	
Total Funds Drawdown	\$0.00	\$544,20	
Program Funds Drawdown	\$0.00	\$544,20	
Program Income Drawdown	\$0.00	\$0.00	

)sgood ru Jun 30, 2012 To Date \$544,206.32 \$544,206.32 6.68) .68) \$544,206.32 \$544,206.32 \$544,206.32 \$0.00 **Program Income Received** \$0.00 \$0.00 **Total Funds Expended** \$0.00 \$544,206.32 Town of Osgood \$0.00 \$544,206.32 **Match Contributed** \$0.00 \$0.00

### **Activity Description:**

Grant funds will be used to make improvements to the existing storm sewer system to alleviate flooding issues in the town. The project will include 4,429 linear feet of sewer infrastructure in six areas located in Osgood.

#### **Location Description:**

East side of Sycamore STreet North of Eckert STreet to Jefferson Street, Harlan Street adn Fairground Avenune, Columbia STreet, Sycamore Street northeast of West Beech STreet north ro ripley county fairgrounds, US 421 adn Wilson Street.

#### **Activity Progress Narrative:**

Activity is closed. Activity has been monitored for compliance.

	This Report Period	Cumulative Actual Total / Expected
	Total	Total
# of Linear feet of Public Improvement	4429	4429/4429



No Beneficiaries Performance Measures found.

# **Activity Locations**

No Activity Locations found.

## **Other Funding Sources Budgeted - Detail**

No Other Match Funding Sources Found

### Other Funding Sources No Other Funding Sources Found Total Other Funding Sources



DR2-ST-09-112A Storm Drainage System

Activitiy Category:	Activity Status:		
Rehabilitation/reconstruction of a public improvement	Completed		
Project Number:	Project Title:		
DR2-09-112	Town of Reynolds		
Projected Start Date:	Projected End Date:		
07/12/2010	02/28/2012		
Benefit Type: Area ( )	Completed Activity Actual End Date:		
National Objective:	<b>Responsible Organization:</b>		
Low/Mod	Reynolds, Town of		
Overall	Apr 1 thru Jun 30, 2012	To Date	
Total Projected Budget from All Sources	N/A	\$255,149.30	
Total Budget	(\$850.70)	\$255,149.30	
Total Obligated	(\$850.70)	\$255,149.30	
Total Funds Drawdown	\$0.00	\$255,149.30	
Program Funds Drawdown	\$0.00	\$255,149.30	
Program Income Drawdown	\$0.00	\$0.00	
Program Income Received	\$0.00	\$0.00	
Total Funds Expended	(\$146,512.75)	\$255,149.30	
Reynolds, Town of	(\$146,512.75)	\$255,149.30	
Match Contributed	\$0.00	\$0.00	

### **Activity Description:**

Grant funds will be used to make improvements to the existing storm sewer system to alleviate flooding issues in the town. The project will include a total of 1,700 linear feet of a single storm drainage pip that will run eat to west from the CSX railroad tracks, along Logan Street to the Kleyla Ditch.

#### **Location Description:**

US 24 to the south, the CSX rairoad track to the east. Logan STreet to the north, to Kleyla Ditch to the west.

#### **Activity Progress Narrative:**

	This Report Period	Cumulative Actual Total / Expected
	Total	Total
# of Linear feet of Public Improvement	0	0/1700



No Beneficiaries Performance Measures found.

# **Activity Locations**

No Activity Locations found.

## **Other Funding Sources Budgeted - Detail**

No Other Match Funding Sources Found

### Other Funding Sources No Other Funding Sources Found Total Other Funding Sources



DR2-ST-09-113A Storm Drainage System

Activitiy Category:	Activity Status:		
Rehabilitation/reconstruction of a public improvement	Under Way		
Project Number:	Project Title:		
DR2-09-113	City of Salem		
Projected Start Date:	Projected End Date:		
07/12/2010	02/28/2012		
Benefit Type: Area()	Completed Activity Actual E	nd Date:	
National Objective:	Responsible Organization:		
Low/Mod	City of Salem		
Overall Total Projected Budget from All Sources Total Budget Total Obligated Total Funds Drawdown Program Funds Drawdown Program Income Drawdown Program Income Received	Apr 1 thru Jun 30, 2012 N/A \$0.00 \$0.00 \$0.00 \$0.00 \$0.00 \$0.00	<b>To Date</b> \$990,606.00 \$990,606.00 \$990,606.00 \$946,622.78 \$946,622.78 \$0.00 \$0.00	
Total Funds Expended	\$0.00	\$946,622.78	
City of Salem	\$0.00	\$946,622.78	
Match Contributed	\$0.00	\$0.00	

### **Activity Description:**

Grant funds will be used to make improvements to the existing storm sewer system to alleviate flooding issues in the city. The project will include over 15,300 linear feet of storm sewer infrastructure to Wendy Lane, Grace and High Streets, Walnut and High Streets, Walnut Street west of Main Street, Market and Water Street area, and East of SR 60 area.

#### **Location Description:**

Grace and High Street, High and Walnut Streets, Walnut and Water Streets, Market and Water STreets to Brock Creek, both sides of State Highway 60, Wendy Lane prior to entrance on North Shelby Street.

#### **Activity Progress Narrative:**

The project is complete. All storm drainage lines have been installed.

	This Report Period	<b>Cumulative Actual Total / Expected</b>
	Total	Total
# of Linear feet of Public Improvement	0	0/15300



# No Beneficiaries Performance Measures found.

Activity Locations					
Address	City	County	State	Zip	Status / Accept
			Indiana	-	Not Validated / N
Other Funding Sources Budg					
Other Funding Sources					Amount
No Other Funding Sources Found					
Total Other Funding Sources					

Community Development Systems Disaster Recovery Grant Reporting System (DRGR)



DR2-ST-09-114A Local Admin

# Activitiy Category: Administration Project Number: DR2-09-114 Projected Start Date: 07/12/2010 Benefit Type: ( ) National Objective: N/A

### Activity Status: Under Way

**Project Title:** 

City of Scottsburg

Projected End Date:

02/28/2012

### **Completed Activity Actual End Date:**

### **Responsible Organization:**

City of Scottsburg

Overall	Apr 1 thru Jun 30, 2012	To Date
Total Projected Budget from All Sources	N/A	\$16,580.00
Total Budget	\$0.00	\$16,580.00
Total Obligated	\$0.00	\$16,580.00
Total Funds Drawdown	\$0.00	\$14,790.00
Program Funds Drawdown	\$0.00	\$14,790.00
Program Income Drawdown	\$0.00	\$0.00
Program Income Received	\$0.00	\$0.00
Total Funds Expended	\$0.00	\$14,790.00
City of Scottsburg	\$0.00	\$14,790.00
Match Contributed	\$0.00	\$0.00

## **Activity Description:**

Local Admin

# **Location Description:**

2 East McClain Avenue

## **Activity Progress Narrative:**

Grant administration is ongoing.

# **Accomplishments Performance Measures**

No Accomplishments Performance Measures found.

# **Beneficiaries Performance Measures**



Activity Locations					
Address	City	County	State	Zip	Status / Accept
			Indiana	-	Not Validated / N
Other Funding Sources Budgete No Other Match Funding Sources F					
Other Funding Sources					Amount
No Other Funding Sources Found					
Total Other Funding Sources					



DR2-ST-09-114B Storm Drainage System

#### Rehabilitation/reconstruction of a public improvement

**Project Number:** 

DR2-09-114

**Projected Start Date:** 

07/12/2010

Benefit Type: Area ( )

#### National Objective: Low/Mod

Activity Status:
Under Way
Project Title:
City of Scottsburg
Projected End Date:
02/28/2012
Completed Activity Actual End Date:

#### **Responsible Organization:**

City of Scottsburg

Overall	Apr 1 thru Jun 30, 2012	To Date
Total Projected Budget from All Sources	N/A	\$791,000.00
Total Budget	\$0.00	\$791,000.00
Total Obligated	\$0.00	\$791,000.00
Total Funds Drawdown	\$10,800.00	\$437,354.89
Program Funds Drawdown	\$10,800.00	\$437,354.89
Program Income Drawdown	\$0.00	\$0.00
Program Income Received	\$0.00	\$0.00
Total Funds Expended	\$10,800.00	\$437,354.89
City of Scottsburg	\$10,800.00	\$437,354.89
Match Contributed	\$0.00	\$0.00

# **Activity Description:**

Grant funds will be used to make improvements to the existing storm sewer system to alleviate flooding issues in the city. The project will include approximately 2,015 linear feet of storm drainage structures which will include a bridge removal and the widening of a channel, as well as concrete pipe culverts.

## **Location Description:**

5th Street, 2nd Street, and Main Street.

## **Activity Progress Narrative:**

Project is 75% complete. Construction continues and will be completed within the extended grant deadline of 9/30/12.

	This Report Period	<b>Cumulative Actual Total / Expected</b>
	Total	Total
# of Linear feet of Public Improvement	0	0/2015



No Beneficiaries Performance Measures found.

# **Activity Locations**

No Activity Locations found.

## **Other Funding Sources Budgeted - Detail**

No Other Match Funding Sources Found

### Other Funding Sources No Other Funding Sources Found Total Other Funding Sources



DR2-ST-09-115A Locla Admin

Activitiy Category:	Activity Status:	
Administration	Under Way	
Project Number:	Project Title:	
DR2-09-115	Town of Silver Lake	
Projected Start Date:	Projected End Date:	
07/12/2010	02/28/2012	
Benefit Type:	Completed Activity Actual End Date:	
()		
National Objective:	Responsible Organization:	
N/A	Town of Silver Lake	
Overall	Apr 1 thru Jun 30, 2012	To Date
Overall Total Projected Budget from All Sources	<b>Apr 1 thru Jun 30, 2012</b> N/A	<b>To Date</b> \$28,000.00
Total Projected Budget from All Sources	N/A	\$28,000.00
Total Projected Budget from All Sources Total Budget	N/A \$0.00	\$28,000.00 \$28,000.00
Total Projected Budget from All Sources Total Budget Total Obligated	N/A \$0.00 \$0.00	\$28,000.00 \$28,000.00 \$28,000.00
Total Projected Budget from All Sources Total Budget Total Obligated Total Funds Drawdown	N/A \$0.00 \$0.00 \$0.00	\$28,000.00 \$28,000.00 \$28,000.00 \$28,000.00
Total Projected Budget from All Sources Total Budget Total Obligated Total Funds Drawdown Program Funds Drawdown	N/A \$0.00 \$0.00 \$0.00 \$0.00	\$28,000.00 \$28,000.00 \$28,000.00 \$28,000.00 \$28,000.00
Total Projected Budget from All Sources Total Budget Total Obligated Total Funds Drawdown Program Funds Drawdown Program Income Drawdown	N/A \$0.00 \$0.00 \$0.00 \$0.00 \$0.00	\$28,000.00 \$28,000.00 \$28,000.00 \$28,000.00 \$28,000.00 \$0.00
Total Projected Budget from All Sources Total Budget Total Obligated Total Funds Drawdown Program Funds Drawdown Program Income Drawdown Program Income Received	N/A \$0.00 \$0.00 \$0.00 \$0.00 \$0.00 \$0.00	\$28,000.00 \$28,000.00 \$28,000.00 \$28,000.00 \$28,000.00 \$0.00 \$0.00

### **Activity Description:**

Local Admin

#### **Location Description:**

PO Box 159

#### **Activity Progress Narrative:**

Grant administration is ongoing.

## **Accomplishments Performance Measures**

No Accomplishments Performance Measures found.

## **Beneficiaries Performance Measures**



County	State	Zip	Status / Accept
	Indiana	-	Not Validated / N
			Amount
	County	· · · · · · · · · · · · · · · · · · ·	



DR2-ST-09-115B Storm Drainage System

Activitiy Category:	Activity Status:	
Rehabilitation/reconstruction of a public improvement	Under Way	
Project Number:	Project Title:	
DR2-09-115	Town of Silver Lake	
Projected Start Date:	Projected End Date:	
07/12/2010	02/28/2012	
Benefit Type: Area()	Completed Activity Actual E	End Date:
National Objective:	Responsible Organization:	
Low/Mod	Town of Silver Lake	
Overall Total Projected Budget from All Sources	<b>Apr 1 thru Jun 30, 2012</b> N/A	<b>To Date</b> \$967,000.00
Total Budget	\$0.00	\$967,000.00
Total Obligated Total Funds Drawdown	\$0.00 \$61,709.18	\$967,000.00 \$966,825.79
Program Funds Drawdown Program Income Drawdown	\$61,709.18 \$0.00	\$966,825.79 \$0.00
Program Income Received	\$0.00	\$0.00
Total Funds Expended	\$61,709.18	\$966,825.79
Town of Silver Lake	\$61,709.18	\$966,825.79
Match Contributed	\$0.00	\$0.00

### **Activity Description:**

Grant funds will be used to make improvements to the existing storm sewer system to alleviate flooding issues in the town. The project will include a total of 9,994 linear feet which will include replacement of water tiles, piping, and affected roadways and sidewalks.

#### **Location Description:**

Walnut and High Streets, Walnut and Jefferson Streets. SR 14 and 15, Dixie Street to north of Town.

#### **Activity Progress Narrative:**

Construction complete and project ready for closeout. 174.21 expected to be deobligated.

	This Report Period Cumulative Actual Total / Ex	
	Total	Total
# of Linear feet of Public Improvement	0	0/9994
Activity funds eligible for DREF (Ike	0	0/529100



No Beneficiaries Performance Measures found.

# **Activity Locations**

No Activity Locations found.

## **Other Funding Sources Budgeted - Detail**

No Other Match Funding Sources Found

Other Funding Sources No Other Funding Sources Found Total Other Funding Sources



**Activity Status:** 

**Projected End Date:** 

**Completed Activity Actual End Date:** 

**Responsible Organization:** 

Completed Project Title: Town of Spencer

02/28/2012

Town of Spencer

Activitiy Category:
Administration
Project Number:
DR2-09-116
Projected Start Date:
07/12/2010
Benefit Type:
National Objective:

National Objective: N/A

Overall	Apr 1 thru Jun 30, 2012	To Date
Total Projected Budget from All Sources	N/A	\$32,700.00
Total Budget	\$0.00	\$32,700.00
Total Obligated	\$0.00	\$32,700.00
Total Funds Drawdown	\$0.00	\$32,700.00
Program Funds Drawdown	\$0.00	\$32,700.00
Program Income Drawdown	\$0.00	\$0.00
Program Income Received	\$0.00	\$0.00
Total Funds Expended	\$0.00	\$32,700.00
Town of Spencer	\$0.00	\$32,700.00
Match Contributed	\$0.00	\$0.00

## **Activity Description:**

Local Admin

## **Location Description:**

90 N. West Street

## **Activity Progress Narrative:**

Activity is complete. Project has completed the close out process.

## **Accomplishments Performance Measures**

No Accomplishments Performance Measures found.

## **Beneficiaries Performance Measures**



# **Other Funding Sources Budgeted - Detail**

# No Other Match Funding Sources Found

#### **Other Funding Sources**

No Other Funding Sources Found Total Other Funding Sources



DR2-ST-09-116B Storm Drainage System

Activitiy	Category:
-----------	-----------

#### Rehabilitation/reconstruction of a public improvement

Project Number:

DR2-09-116

**Projected Start Date:** 

07/12/2010

Benefit Type: Area ( )

#### National Objective: Low/Mod

Activity Statu	s:
Completed	
Project Title:	
Town of Spence	er
Projected End	d Date:
02/28/2012	
Completed Ad	ctivity Actual End Date:

### **Responsible Organization:**

Town of Spencer

Overall	Apr 1 thru Jun 30, 2012	To Date
Total Projected Budget from All Sources	N/A	\$941,337.21
Total Budget	(\$17,662.79)	\$941,337.21
Total Obligated	\$0.00	\$941,337.21
Total Funds Drawdown	\$0.00	\$941,337.21
Program Funds Drawdown	\$0.00	\$941,337.21
Program Income Drawdown	\$0.00	\$0.00
Program Income Received	\$0.00	\$0.00
Total Funds Expended	\$0.00	\$941,337.21
Town of Spencer	\$0.00	\$941,337.21
Match Contributed	\$0.00	\$0.00

# **Activity Description:**

Grant funds will be used to make improvements to the existing storm sewer system to alleviate flooding issues in the town. The project will include approximately 3,390 linear feet of corrugated metal pipe.

# **Location Description:**

East Street from Hillside Avenue to Copper Street

# **Activity Progress Narrative:**

Construction is complete. Project closed.

	This Report Period	Cumulative Actual Total / Expected
	Total	Total
# of Linear feet of Public Improvement	3390	3390/3390



No Beneficiaries Performance Measures found.

# **Activity Locations**

No Activity Locations found.

## **Other Funding Sources Budgeted - Detail**

No Other Match Funding Sources Found

### Other Funding Sources No Other Funding Sources Found Total Other Funding Sources



DR2-ST-09-117A Storm Drainage System

Activitiy Category:
Rehabilitation/reconstruction of a public improvement
Project Number:
DR2-09-117
Projected Start Date:
07/12/2010
Benefit Type: Area()
National Objective:
Low/Mod
Overall

# Activity Status: Under Way Project Title: City of Union City Projected End Date: 02/28/2012 Completed Activity Actual End Date:

#### **Responsible Organization:**

City of Union City

Overall	Apr 1 thru Jun 30, 2012	To Date
Total Projected Budget from All Sources	N/A	\$780,600.06
Total Budget	\$0.00	\$780,600.06
Total Obligated	(\$125,519.94)	\$780,600.06
Total Funds Drawdown	\$0.00	\$780,600.06
Program Funds Drawdown	\$0.00	\$780,600.06
Program Income Drawdown	\$0.00	\$0.00
Program Income Received	\$0.00	\$0.00
Total Funds Expended	\$0.00	\$780,600.06
City of Union City	\$0.00	\$780,600.06
Match Contributed	\$0.00	\$0.00

### **Activity Description:**

Grant funds will be used to make improvements to the existing storm sewer system to alleviate flooding issues in the city. The project will include a total of 2,625 linear feet of new storm sewer pipe including manholes and inlets.

### **Location Description:**

Division Street to the east by Union Street to the north by Lynn Street and to the West by the Little Mississinewa River, and north of SR32 (Chestunut Street) to the south by Vine Street to the west of Plum Street and to the West by Walnut Street.

### **Activity Progress Narrative:**

Construction is complete. Closeout has been initiated.

	This Report Period	Cumulative Actual Total / Expected
	Total	Total
# of Linear feet of Public Improvement	0	0/2625



No Beneficiaries Performance Measures found.

# **Activity Locations**

No Activity Locations found.

## **Other Funding Sources Budgeted - Detail**

No Other Match Funding Sources Found

### Other Funding Sources No Other Funding Sources Found Total Other Funding Sources



DR2-ST-09-118A Local Admin

# Activitiy Category: Administration Project Number: DR2-09-118 Projected Start Date: 07/12/2010 Benefit Type: () National Objective: N/A

# Activity Status: Under Way Project Title: Town of Veedersburg Projected End Date: 02/28/2012 Completed Activity Actual End Date:

#### **Responsible Organization:**

Town of Veedersburg

Overall	Apr 1 thru Jun 30, 2012	To Date
Total Projected Budget from All Sources	N/A	\$24,000.00
Total Budget	\$0.00	\$24,000.00
Total Obligated	\$0.00	\$24,000.00
Total Funds Drawdown	\$3,000.00	\$24,000.00
Program Funds Drawdown	\$3,000.00	\$24,000.00
Program Income Drawdown	\$0.00	\$0.00
Program Income Received	\$0.00	\$0.00
Total Funds Expended	\$1,500.00	\$24,000.00
Town of Veedersburg	\$1,500.00	\$24,000.00
Match Contributed	\$0.00	\$0.00

## **Activity Description:**

Local Admin

## **Location Description:**

100 South Main Street

## **Activity Progress Narrative:**

Grant administration is ongoing.

## **Accomplishments Performance Measures**

No Accomplishments Performance Measures found.

## **Beneficiaries Performance Measures**



# **Other Funding Sources Budgeted - Detail**

# No Other Match Funding Sources Found

#### **Other Funding Sources**

No Other Funding Sources Found Total Other Funding Sources



DR2-ST-09-118B Storm Drainage System

Activitiy Category:	
Rehabilitation/reconstruction of a public improvement	
Project Number:	
DR2-09-118	
Projected Start Date:	
07/12/2010	
Benefit Type: Area ()	
National Objective:	
Low/Mod	
Qverall	
Total Projected Budget from All Sources	
Total Budget	
Total Obligated	
Total Funds Drawdown	
Program Funds Drawdown	
Program Income Drawdown	
Program Income Peceived	

Under Way **Project Title:** Town of Veedersburg **Projected End Date:** 02/28/2012 **Completed Activity Actual End Date:** 

#### **Responsible Organization:**

Town of Veedersburg

**Activity Status:** 

Overall	Apr 1 thru Jun 30, 2012	To Date
Total Projected Budget from All Sources	N/A	\$941,125.00
Total Budget	\$0.00	\$941,125.00
Total Obligated	(\$120,110.25)	\$821,014.75
Total Funds Drawdown	\$53,730.74	\$821,014.75
Program Funds Drawdown	\$53,730.74	\$821,014.75
Program Income Drawdown	\$0.00	\$0.00
Program Income Received	\$0.00	\$0.00
Total Funds Expended	\$55,230.74	\$821,014.75
Town of Veedersburg	\$55,230.74	\$821,014.75
Match Contributed	\$0.00	\$0.00

### **Activity Description:**

Grant funds will be used to make improvements to the existing storm sewer system to alleviate flooding issues in the town. The project will include a total of 7,675 linear feet of sewer pipe along West 5th & Newlin Street area, W. Harrison Street, a small area on Railroad Street, East of 8th Street and Sterling Avenue around 3rd and 5th Street.

#### **Location Description:**

West 5th Street and Newlin Street, W. Harrison St., Railroad Street east of 8th Street, and Sterling Avenue around 3rd and 5th Streets.

#### **Activity Progress Narrative:**

The project is complete and in intial stages of closeout process.

	This Report Period	Cumulative Actual Total / Expected
	Total	Total
# of Linear feet of Public Improvement	0	0/7675



No Beneficiaries Performance Measures found.

# **Activity Locations**

No Activity Locations found.

## **Other Funding Sources Budgeted - Detail**

No Other Match Funding Sources Found

### Other Funding Sources No Other Funding Sources Found Total Other Funding Sources



DR2-ST-09-119A Storm Drainage System

Activitiy Category:	Activity Status:		
Rehabilitation/reconstruction of a public improvement	Under Way		
Project Number:	Project Title:		
DR2-09-119	Town of Vevay		
Projected Start Date:	Projected End Date:		
04/12/2010	02/28/2012		
Benefit Type: Area ( )	Completed Activity Actual End Date:		
National Objective:	Responsible Organization:		
Low/Mod	Town of Vevay		
Overall Total Projected Budget from All Sources	<b>Apr 1 thru Jun 30, 2012</b> N/A	<b>To Date</b> \$1,000,000.00	
Total Budget Total Obligated	\$0.00 \$0.00	\$1,000,000.00 \$1,000,000.00	
Total Funds Drawdown	\$0.00	\$1,000,000.00	
Program Funds Drawdown	\$0.00	\$1,000,000.00	
Program Income Drawdown	\$0.00	\$0.00	
Program Income Received	\$0.00	\$0.00	
Total Funds Expended	\$0.00	\$1,000,000.00	
Town of Vevay	\$0.00	\$1,000,000.00	
Match Contributed	\$0.00	\$0.00	

### **Activity Description:**

Grant funds will be used to make improvements to the existing storm sewer system to alleviate flooding issues in the town. The project will include a total of 5,180 linear feet of a new storm system that will include a combination of ditches, culverts and storm sewers.

#### **Location Description:**

Pike and Liberty, Pearl and Main, Union and Main, Seminary Street, Randall Street, Vineyard and Plke, Tell and Market,

#### **Activity Progress Narrative:**

Construction is completed. Closeout monitoring conducted.

	This Report Period	<b>Cumulative Actual Total / Expected</b>
	Total	Total
# of Linear feet of Public Improvement	0	0/5180



Activity Locations					
Address	City	County	State	Zip	Status / Accept
			Indiana	-	Not Validated / N
Other Funding Sources Budg	•				
Other Funding Sources					Amount
No Other Funding Sources Found					
Total Other Funding Sources					



Activitiy Category:		
Administration		
Project Number:		
DR2-09-120		
Projected Start Date:		
07/12/2010		
Benefit Type: ()		
National Objective:		

N/A

Activity Status: Completed Project Title: Town of Waveland Projected End Date: 02/28/2012 Completed Activity Actual End Date:

#### **Responsible Organization:**

Town of Waveland

Overall	Apr 1 thru Jun 30, 2012	To Date
Total Projected Budget from All Sources	N/A	\$32,998.00
Total Budget	\$0.00	\$32,998.00
Total Obligated	\$0.00	\$32,998.00
Total Funds Drawdown	\$0.00	\$32,998.00
Program Funds Drawdown	\$0.00	\$32,998.00
Program Income Drawdown	\$0.00	\$0.00
Program Income Received	\$0.00	\$0.00
Total Funds Expended	\$0.00	\$32,998.00
Town of Waveland	\$0.00	\$32,998.00
Match Contributed	\$0.00	\$0.00

## **Activity Description:**

Local Admin

### **Location Description:**

108 Howard Street

### **Activity Progress Narrative:**

Activity is complet and has been closed and monitored for compliance.

## **Accomplishments Performance Measures**

No Accomplishments Performance Measures found.

### **Beneficiaries Performance Measures**



# **Other Funding Sources Budgeted - Detail**

# No Other Match Funding Sources Found

#### **Other Funding Sources**

No Other Funding Sources Found Total Other Funding Sources



DR2-ST-09-120B Storm Drainage System

#### Rehabilitation/reconstruction of a public improvement

Project Number:

DR2-09-120

**Projected Start Date:** 

07/12/2010

Benefit Type: Area ( )

#### National Objective: Low/Mod

Activity Status:
Completed
Project Title:
Town of Waveland
Projected End Date:
02/28/2012
Completed Activity Actual End Date:

### **Responsible Organization:**

Town of Waveland

Overall Total Projected Budget from All Sources	<b>Apr 1 thru Jun 30, 2012</b> N/A	<b>To Date</b> \$890,525.00
Total Budget	(\$76,410.00)	\$890,525.00
Total Obligated	(\$76,410.00)	\$890,525.00
Total Funds Drawdown	\$0.00	\$890,525.00
Program Funds Drawdown	\$0.00	\$890,525.00
Program Income Drawdown	\$0.00	\$0.00
Program Income Received	\$0.00	\$0.00
Total Funds Expended	\$0.00	\$890,525.00
Town of Waveland	\$0.00	\$890,525.00
Match Contributed	\$0.00	\$0.00

# **Activity Description:**

Grant funds will be used to make improvements to the existing storm sewer system to alleviate flooding issues in the town. The project will include 7,065 linear feet of storm sewer pipes and 70 manholes and inlets.

## **Location Description:**

Green Street, Ball Diamond, Mckinley and Howard Streets

# Activity Progress Narrative:

Activity is complete and has been closed and monitored for compliance.

	This Report Period	Cumulative Actual Total / Expected
	Total	Total
# of Linear feet of Public Improvement	7065	7065/7065



Activity Locations					
Address	City	County	State	Zip	Status / Accept
108 Howard Street	Waveland		Indiana	47989-	Not Validated / N
Other Funding Sources Bud No Other Match Funding Source	-				
Other Funding Sources					Amount
No Other Funding Sources Found					
Total Other Funding Sources					





DR2-ST-09-121A

# Local Admin

Activitiy Category:	Activity Status:	
Administration	Under Way	
Project Number:	Project Title:	
DR2-09-121	Town of Wolcott	
Projected Start Date:	Projected End Date:	
07/12/2010	02/28/2012	
Benefit Type:	Completed Activity Actual End Date:	
National Objective:	Responsible Organization:	
N/A	Town of Wolcott	
Overall	Apr 1 thru Jun 30, 2012	To Date
Overall Total Projected Budget from All Sources	<b>Apr 1 thru Jun 30, 2012</b> N/A	<b>To Date</b> \$26,475.00
- · · · · · · ·		
Total Projected Budget from All Sources	N/A	\$26,475.00
Total Projected Budget from All Sources Total Budget	N/A \$0.00	\$26,475.00 \$26,475.00
Total Projected Budget from All Sources Total Budget Total Obligated	N/A \$0.00 \$0.00	\$26,475.00 \$26,475.00 \$26,475.00
Total Projected Budget from All Sources Total Budget Total Obligated Total Funds Drawdown	N/A \$0.00 \$0.00 \$0.00	\$26,475.00 \$26,475.00 \$26,475.00 \$15,737.50
Total Projected Budget from All Sources Total Budget Total Obligated Total Funds Drawdown Program Funds Drawdown	N/A \$0.00 \$0.00 \$0.00 \$0.00	\$26,475.00 \$26,475.00 \$26,475.00 \$15,737.50 \$15,737.50
Total Projected Budget from All Sources Total Budget Total Obligated Total Funds Drawdown Program Funds Drawdown Program Income Drawdown	N/A \$0.00 \$0.00 \$0.00 \$0.00 \$0.00	\$26,475.00 \$26,475.00 \$15,737.50 \$15,737.50 \$0.00
Total Projected Budget from All Sources Total Budget Total Obligated Total Funds Drawdown Program Funds Drawdown Program Income Drawdown Program Income Received	N/A \$0.00 \$0.00 \$0.00 \$0.00 \$0.00 \$0.00	\$26,475.00 \$26,475.00 \$15,737.50 \$15,737.50 \$0.00 \$0.00

### **Activity Description:**

Local Administration of a storm water project

#### **Location Description:**

PO Box 38

### **Activity Progress Narrative:**

Grant administration is ongoing.

## **Accomplishments Performance Measures**

No Accomplishments Performance Measures found.

## **Beneficiaries Performance Measures**



Activity Locations					
Address	City	County	State	Zip	Status / Accept
			Indiana	-	Not Validated / N
Other Funding Sources Budgete No Other Match Funding Sources F					
Other Funding Sources					Amount
No Other Funding Sources Found					
Total Other Funding Sources					



DR2-ST-09-121B Storm Drainage System

Activitiy	Category:
-----------	-----------

### Rehabilitation/reconstruction of a public improvement

Project Number:

DR2-09-121

Projected Start Date:

07/12/2010

Benefit Type: Area ( )

#### National Objective: Low/Mod

5
Under Way
Project Title:
Town of Wolcott
Projected End Date:
02/28/2012
Completed Activity Actual End Date:

### **Responsible Organization:**

Town of Wolcott

**Activity Status:** 

Overall	Apr 1 thru Jun 30, 2012	To Date
Total Projected Budget from All Sources	N/A	\$922,820.00
Total Budget	\$0.00	\$922,820.00
Total Obligated	\$0.00	\$922,820.00
Total Funds Drawdown	\$24,281.47	\$846,719.97
Program Funds Drawdown	\$24,281.47	\$846,719.97
Program Income Drawdown	\$0.00	\$0.00
Program Income Received	\$0.00	\$0.00
Total Funds Expended	\$24,281.47	\$846,719.97
Town of Wolcott	\$24,281.47	\$846,719.97
Match Contributed	\$0.00	\$0.00

# **Activity Description:**

Grant funds will be used to make improvements to the existing storm sewer system to alleviate flooding issues in the town. The project will include a total of 6,990 linear feet of storm pipe, 55 catch basins and 19 manholes.

# **Location Description:**

The Northwest quadrant of town but also area east of US 24 as well as the downtown area.

# Activity Progress Narrative:

Project 95% complete. Substantial completion was achieve and is complete.

	This Report Period	Cumulative Actual Total / Expected
	Total	Total
# of Linear feet of Public Improvement	0	0/6990
Activity funds eligible for DREF (Ike	0	0/461410



No Beneficiaries Performance Measures found.

# **Activity Locations**

No Activity Locations found.

## **Other Funding Sources Budgeted - Detail**

No Other Match Funding Sources Found

### Other Funding Sources No Other Funding Sources Found Total Other Funding Sources



Activitiy Category:	Activity Status:	
Administration	nistration Under Way	
Project Number:	Project Title:	
DR2-09-184	Bourbon, Town of	
Projected Start Date:	Projected End Date:	
01/03/2011	07/31/2013	
Benefit Type:	Completed Activity Actual End Date:	
National Objective:	Responsible Organization:	
N/A	Bourbon, Town of	
Overall	Apr 1 thru Jun 30, 2012	To Date
Total Projected Budget from All Sources	N/A	\$33,000.00
Total Budget	\$0.00	\$33,000.00
Total Obligated	\$0.00	\$33,000.00
Total Funds Drawdown	\$15,000.00	\$33,000.00
Program Funds Drawdown	\$15,000.00	\$33,000.00
Program Income Drawdown	\$0.00	\$0.00
Program Income Received	\$0.00	\$0.00
Total Funds Expended	\$15,000.00	\$33,000.00
Bourbon, Town of	\$15,000.00	\$33,000.00
	ψ10,000.00	<i><b>v</b>vvvvvvvvvvvvv</i>

### **Activity Description:**

local administration of a storm water system improvement project

### **Location Description:**

R.P. Murphy & Associates 1501 N. Binkley Road Larwill, Indiana 46764

### **Activity Progress Narrative:**

Grant administration is ongoing.

## **Accomplishments Performance Measures**

No Accomplishments Performance Measures found.

## **Beneficiaries Performance Measures**



# **Other Funding Sources Budgeted - Detail**

# No Other Match Funding Sources Found

#### **Other Funding Sources**

No Other Funding Sources Found Total Other Funding Sources



DR2-ST-09-184B storm water improvements

Activitiy Category:	Activity Status:		
Rehabilitation/reconstruction of a public improvement	Under Way		
Project Number:	Project Title:		
DR2-09-184	Bourbon, Town of		
Projected Start Date:	Projected End Date:		
01/03/2011	07/31/2013		
Benefit Type: Area()	Completed Activity Actual En	d Date:	
National Objective:	Responsible Organization:		
Low/Mod	Bourbon, Town of		
Overall	Apr 1 thru Jun 30, 2012	To Date	
Total Projected Budget from All Sources	N/A	\$967,000.00	
Total Budget	\$0.00	\$967,000.00	
Total Obligated	\$0.00	\$967,000.00	
Total Funds Drawdown	\$788,690.67	\$925,109.42	
Program Funds Drawdown	\$788,690.67	\$925,109.42	
Program Income Drawdown	\$0.00	\$0.00	
Program Income Received	\$0.00	\$0.00	
Total Funds Expended	\$788,690.67	\$925,109.42	
Bourbon, Town of	\$788,690.67	\$925,109.42	
Match Contributed	\$0.00	\$0.00	

#### **Activity Description:**

Bourbon contains several areas within the city limits where the existing storm water is infrastructure is either inadequately sized or seriously aged and crumbling. As such the existing infrastructure does not adequately drain the streets and residential lots during large storm events resulting in water damage to homes and high water in the streets interfering with traffic. The project will replace 7,466 LF of undersized and deteriorating pipe, 43 manholes, pavement restoration and erosion control. The project will contribute to the overall recovery of this disaster affected community.

#### **Location Description:**

Thompson St. at Arnold St.; Jackson St.; South Thompson St., South Main St.

#### **Activity Progress Narrative:**

Final draw requested 6/15/12. No problems with project to date.

	This Report Period	Cumulative Actual Total / Expected
	Total	Total
# of Linear feet of Public Improvement	0	0/7466
Activity funds eligible for DREF (Ike	0	0/673400



No Beneficiaries Performance Measures found.

# **Activity Locations**

No Activity Locations found.

# **Other Funding Sources Budgeted - Detail**

# No Other Match Funding Sources Found

Other Funding Sources No Other Funding Sources Found Total Other Funding Sources



Activitiy Category:	Activity Status:		
Administration	Under Way		
Project Number:	Project Title:		
DR2-09-185	Chrisney, Town of		
Projected Start Date:	Projected End Date:		
01/03/2011	07/31/2013		
Benefit Type: ()	Completed Activity Actual End Date:		
National Objective:	Responsible Organization:		
N/A	Chrisney, Town of		
Overall	Apr 1 thru Jun 30, 2012	To Date	
Overall Total Projected Budget from All Sources	<b>Apr 1 thru Jun 30, 2012</b> N/A	<b>To Date</b> \$32,000.00	
Total Projected Budget from All Sources	N/A	\$32,000.00	
Total Projected Budget from All Sources Total Budget	N/A \$0.00	\$32,000.00 \$32,000.00	
Total Projected Budget from All Sources Total Budget Total Obligated	N/A \$0.00 \$0.00	\$32,000.00 \$32,000.00 \$32,000.00	
Total Projected Budget from All Sources Total Budget Total Obligated Total Funds Drawdown	N/A \$0.00 \$0.00 \$14,000.00	\$32,000.00 \$32,000.00 \$32,000.00 \$32,000.00	
Total Projected Budget from All Sources Total Budget Total Obligated Total Funds Drawdown Program Funds Drawdown	N/A \$0.00 \$0.00 \$14,000.00 \$14,000.00	\$32,000.00 \$32,000.00 \$32,000.00 \$32,000.00 \$32,000.00	
Total Projected Budget from All Sources Total Budget Total Obligated Total Funds Drawdown Program Funds Drawdown Program Income Drawdown	N/A \$0.00 \$0.00 \$14,000.00 \$14,000.00 \$0.00	\$32,000.00 \$32,000.00 \$32,000.00 \$32,000.00 \$32,000.00 \$0.00	
Total Projected Budget from All Sources Total Budget Total Obligated Total Funds Drawdown Program Funds Drawdown Program Income Drawdown Program Income Received	N/A \$0.00 \$0.00 \$14,000.00 \$14,000.00 \$0.00 \$0.00	\$32,000.00 \$32,000.00 \$32,000.00 \$32,000.00 \$32,000.00 \$0.00 \$0.00	

#### **Activity Description:**

local administration of a stormwater improvement project

#### **Location Description:**

IN 15 Regional Planning Commission 221 E. First Street Ferdinand, IN 47532

#### **Activity Progress Narrative:**

Grant administration is ongoing.

## **Accomplishments Performance Measures**

No Accomplishments Performance Measures found.

# **Beneficiaries Performance Measures**



# **Other Funding Sources Budgeted - Detail**

# No Other Match Funding Sources Found

#### **Other Funding Sources**

No Other Funding Sources Found Total Other Funding Sources



DR2-ST-09-185B stormwater improvements

Activitiy Category:	Activity Status:		
Rehabilitation/reconstruction of a public improvement	Under Way		
Project Number:	Project Title:		
DR2-09-185	Chrisney, Town of		
Projected Start Date:	Projected End Date:		
01/03/2011	07/31/2013		
Benefit Type: Area()	Completed Activity Actual En	d Date:	
National Objective:	Responsible Organization:		
Low/Mod	Chrisney, Town of		
Overall	Apr 1 thru Jun 30, 2012	To Date	
Overall Total Projected Budget from All Sources	<b>Apr 1 thru Jun 30, 2012</b> N/A	<b>To Date</b> \$951,500.00	
Total Projected Budget from All Sources	N/A	\$951,500.00	
Total Projected Budget from All Sources Total Budget	N/A \$0.00	\$951,500.00 \$951,500.00	
Total Projected Budget from All Sources Total Budget Total Obligated	N/A \$0.00 \$0.00	\$951,500.00 \$951,500.00 \$951,500.00	
Total Projected Budget from All Sources Total Budget Total Obligated Total Funds Drawdown	N/A \$0.00 \$0.00 \$158,426.24	\$951,500.00 \$951,500.00 \$951,500.00 \$833,484.09	
Total Projected Budget from All Sources Total Budget Total Obligated Total Funds Drawdown Program Funds Drawdown	N/A \$0.00 \$0.00 \$158,426.24 \$158,426.24	\$951,500.00 \$951,500.00 \$951,500.00 \$833,484.09 \$833,484.09	
Total Projected Budget from All Sources Total Budget Total Obligated Total Funds Drawdown Program Funds Drawdown Program Income Drawdown	N/A \$0.00 \$158,426.24 \$158,426.24 \$0.00	\$951,500.00 \$951,500.00 \$951,500.00 \$833,484.09 \$833,484.09 \$0.00	

#### **Activity Description:**

Match Contributed

The storm water project will correct serious drainage problems throughout the Town of Chrisney. The existing system is a collection of ditches, swales, culverts and miscellaneous piping and structures which do not tie together to effectively drain the Town resulting in the flooding of homes, businesses and streets. The project will include installation of 3,500 LF of storm drainage piping, 24 manholes, 41 storm inlets, surface replacement (sidewalks and streets) and re-grading the main drainage ditch. The project will contribute to the overall recovery of this disaster affected community.

\$0.00

#### **Location Description:**

East of Church St. on Spring St. to the intersection of College St.; East of Church St. to College St.; Spring St. to the main ditch South of Town; along High St.; along Chestnut St.; along Chrisney Road.

#### **Activity Progress Narrative:**

Construction is complete. Final invoices are pending approval.

## **Accomplishments Performance Measures**

	This Report Period	Cumulative Actual Total / Expected
	Total	Total
# of Linear feet of Public Improvement	0	0/3500
Activity funds eligible for DREF (Ike	0	0/567900

\$0.00



No Beneficiaries Performance Measures found.

# **Activity Locations**

No Activity Locations found.

# **Other Funding Sources Budgeted - Detail**

# No Other Match Funding Sources Found

Other Funding Sources No Other Funding Sources Found Total Other Funding Sources



Activitiy Category:	Activity Status:			
Administration	Under Way			
Project Number:	Project Title:	Project Title:		
DR2-09-186	Dubois County	-		
Projected Start Date:	Projected End Date:	Projected End Date:		
12/30/2010	07/31/2013			
Benefit Type:	Completed Activity Actual End Date:			
National Objective:	Responsible Organization:			
N/A	Dubois County			
Overall	Apr 1 thru Jun 30, 2012	To Date		
Overall Total Projected Budget from All Sources	<b>Apr 1 thru Jun 30, 2012</b> N/A	<b>To Date</b> \$33,000.00		
	-			
Total Projected Budget from All Sources	N/A	\$33,000.00		
Total Projected Budget from All Sources Total Budget	N/A \$0.00	\$33,000.00 \$33,000.00		
Total Projected Budget from All Sources Total Budget Total Obligated	N/A \$0.00 \$0.00	\$33,000.00 \$33,000.00 \$33,000.00		
Total Projected Budget from All Sources Total Budget Total Obligated Total Funds Drawdown	N/A \$0.00 \$0.00 \$0.00	\$33,000.00 \$33,000.00 \$33,000.00 \$20,500.00		
Total Projected Budget from All Sources Total Budget Total Obligated Total Funds Drawdown Program Funds Drawdown	N/A \$0.00 \$0.00 \$0.00 \$0.00	\$33,000.00 \$33,000.00 \$33,000.00 \$20,500.00 \$20,500.00		
Total Projected Budget from All Sources Total Budget Total Obligated Total Funds Drawdown Program Funds Drawdown Program Income Drawdown	N/A \$0.00 \$0.00 \$0.00 \$0.00 \$0.00	\$33,000.00 \$33,000.00 \$20,500.00 \$20,500.00 \$20,500.00 \$0.00		
Total Projected Budget from All Sources Total Budget Total Obligated Total Funds Drawdown Program Funds Drawdown Program Income Drawdown Program Income Received	N/A \$0.00 \$0.00 \$0.00 \$0.00 \$0.00 \$0.00	\$33,000.00 \$33,000.00 \$20,500.00 \$20,500.00 \$0.00 \$0.00		

#### **Activity Description:**

Local administration of a stormwater project.

#### **Location Description:**

IN 15 Regional Planning Commission 221 E. First Street Ferdinand, IN 47532

#### **Activity Progress Narrative:**

Grant administration is ongoing.

## **Accomplishments Performance Measures**

No Accomplishments Performance Measures found.

## **Beneficiaries Performance Measures**



Activity Locations					
Address	City	County	State	Zip	Status / Accept
			Indiana	-	Not Validated / N
Other Funding Sources Budge No Other Match Funding Sources					
Other Funding Sources					Amount
No Other Funding Sources Found					
Total Other Funding Sources					



DR2-ST-09-186B

**Activity Status:** 

Under Way Project Title:

**Dubois County** 

07/31/2013

**Dubois County** 

**Projected End Date:** 

**Responsible Organization:** 

**Completed Activity Actual End Date:** 

stormwater

Activitiy C	Category:
-------------	-----------

Rehabilitation/reconstruction of a public improvement

Project Number:

DR2-09-186

**Projected Start Date:** 

12/30/2010

Benefit Type: Area ( )

#### National Objective: Low/Mod

Overall	Apr 1 thru Jun 30, 2012	To Date
Total Projected Budget from All Sources	N/A	\$967,000.00
Total Budget	\$0.00	\$967,000.00
Total Obligated	\$0.00	\$967,000.00
Total Funds Drawdown	\$0.00	\$842,399.50
Program Funds Drawdown	\$0.00	\$842,399.50
Program Income Drawdown	\$0.00	\$0.00
Program Income Received	\$0.00	\$0.00
Total Funds Expended	\$0.00	\$842,399.50
Dubois County	\$0.00	\$842,399.50
Match Contributed	\$0.00	\$0.00

## **Activity Description:**

The unincorporated town of Dubois does not have a full storm water drainage system and what does exist is a collection of private culverts, county drainage tiles and open ditches. Some of the components date back to the 1840&rsquos and consists of old concrete and brick tiles without bells. The current system is ineffective and results in flooding of homes, yards and streets. The proposed project will consist of 18,515 LF of improvements, replacement of inlets and manholes and sidewalks and curbs will be replaced. This project will contribute to the overall economic recovery of this disaster affected community.

## **Location Description:**

Throughout the unincorporated town of Dubois, Indiana in Dubois County

## **Activity Progress Narrative:**

The project is at substantial completion, with final retainage release expected in July. All interviews comepleted, final punch list items completed.

	This Report Period	Cumulative Actual Total / Expected
	Total	Total
# of Linear feet of Public Improvement	0	0/18515
Activity funds eligible for DREF (Ike	0	0/625300



Activity Locations					
Address	City	County	State	Zip	Status / Accept
			Indiana	-	Not Validated / N
Other Funding Sources Budgete No Other Match Funding Sources F					
Other Funding Sources					Amount
No Other Funding Sources Found					
Total Other Funding Sources					



storm water system improvements

Activitiy Category:	Activity Status:		
Rehabilitation/reconstruction of a public improvement	Under Way		
Project Number:	Project Title:		
DR2-09-187	Fulton County		
Projected Start Date:	Projected End Date:		
01/04/2011	07/31/2013		
Benefit Type:	Completed Activity Actual Er	nd Date:	
Area()			
National Objective:	Responsible Organization:		
Low/Mod	Fulton County		
Overall	Ame 4 three live 20, 2042	To Data	
Overall	Apr 1 thru Jun 30, 2012	To Date	
Total Projected Budget from All Sources	N/A	\$888,600.00	
Total Budget	\$0.00	\$888,600.00	
Total Obligated	\$0.00	\$888,600.00	
Total Funds Drawdown	\$468,878.66	\$803,620.07	
Program Funds Drawdown	\$468,878.66	\$803,620.07	
Program Income Drawdown	\$0.00	\$0.00	
Program Income Received	\$0.00	\$0.00	
Total Funds Expended	\$468,878.66	\$803,620.07	
Fulton County	\$468,878.66	\$803,620.07	
Match Contributed	\$0.00	\$0.00	

## **Activity Description:**

The County will use grant funds to make improvements to the storm drainage system in and around the Town of Akron. Residents have experienced flooding of their homes and damage to furnace units, water heaters, sump pumps and driveways and the community is unable to further develop much of the available land in and around the town due to standing water. The project will consist of the replacement of 11,250 LF of undersized and degraded pipe, installation of erosion control measures and the complete excavation of the entire Sears/Leininger drain. The project will contribute to the overall recovery of this disaster affected community.

#### **Location Description:**

Sears/Leininger Drainage Basin in Fulton County Indiana in Akron, Indiana

## **Activity Progress Narrative:**

Construction is complete. Closeout documentation will be submitted in August 2012.

	This Report Period	Cumulative Actual Total / Expected
	Total	Total
# of Linear feet of Public Improvement	0	0/11250
Activity funds eligible for DREF (Ike	0	0/533160



No Beneficiaries Performance Measures found.

# **Activity Locations**

No Activity Locations found.

# **Other Funding Sources Budgeted - Detail**

# No Other Match Funding Sources Found

Other Funding Sources No Other Funding Sources Found Total Other Funding Sources



DR2-ST-09-188A storm drainage system

Activitiy Category:
Rehabilitation/reconstruction of a public improvement
Project Number:

DR2-09-188

Projected Start Date: 12/30/2010

Benefit Type: Area ( )

National Objective: Low/Mod

# Activity Status: Under Way Project Title: Kentland, Town of

Projected End Date:

07/31/2013

**Completed Activity Actual End Date:** 

### **Responsible Organization:**

Kentland, Town of

Overall	Apr 1 thru Jun 30, 2012	To Date
Total Projected Budget from All Sources	N/A	\$974,430.00
Total Budget	\$0.00	\$974,430.00
Total Obligated	\$974,430.00	\$974,430.00
Total Funds Drawdown	\$115,958.90	\$115,958.90
Program Funds Drawdown	\$115,958.90	\$115,958.90
Program Income Drawdown	\$0.00	\$0.00
Program Income Received	\$0.00	\$0.00
Total Funds Expended	\$115,958.90	\$115,958.90
Kentland, Town of	\$115,958.90	\$115,958.90
Match Contributed	\$0.00	\$0.00

# **Activity Description:**

The Town of Kentland will use grant funds to make improvements to the storm water drainage system. The work will include the installation of gravity storm sewers in various locations in the town and will discharge into existing drainage ditches. During rain events homes are flooded, streets and sidewalks are inundated as well as manholes and valve boxes. The project will alleviate much of the flooding in the most severely affected areas and will contribute to the overall recovery of this disaster affected community.

## **Location Description:**

various locations in the Town of Kentland in Newton County, Indiana Kent Ditch; W. Allen St. & Oak Lane; West Industrial Park to US 24; 2nd St. from E. Allen St. to Owen St.; Iroquois Dr. from 1st St. to Kent Ditch; and W. 1500 from Kent Ditch to Town Park

# Activity Progress Narrative:

Construction is underway and appox 60% complete. Anticipate needing an extension.

	This Report Period	Cumulative Actual Total / Expected
	Total	Total
# of Linear feet of Public Improvement	0	0/16585
Activity funds eligible for DREF (Ike	0	0/633379



No Beneficiaries Performance Measures found.

# **Activity Locations**

No Activity Locations found.

# **Other Funding Sources Budgeted - Detail**

# No Other Match Funding Sources Found

Other Funding Sources No Other Funding Sources Found Total Other Funding Sources



Activitiy Category:	Activity Status:	
Rehabilitation/reconstruction of a public improvement	Under Way	
Project Number:	Project Title:	
DR2-09-189	Knox, City of	
Projected Start Date:	Projected End Date:	
01/03/2011	07/31/2013	
Benefit Type:	Completed Activity Actual End Date:	
Area ( )		
National Objective:	Responsible Organization:	
Low/Mod	Knox, City of	
Overall	Apr 1 thru Jun 30, 2012	To Date
Total Projected Budget from All Sources	N/A	\$837,095.00
Total Budget	\$0.00	\$837,095.00
Total Obligated	\$0.00	\$837,095.00
Total Funds Drawdown	\$340,109.93	\$819,109.77
Program Funds Drawdown	\$340,109.93	\$819,109.77
Program Income Drawdown	\$0.00	\$0.00
Program Income Received	\$0.00	\$0.00
Total Funds Expended	\$340,109.93	\$819,109.77
Knox, City of	\$340,109.93	\$819,109.77
Match Contributed	\$0.00	\$0.00

#### **Activity Description:**

The City of Knox will use grant funds for a storm water drainage project. The project will construct new storm sewer improvements in four locations in the city. The project will construct 1.200 lf of 12&rsquo storm sewer, 875 lf of 15&rsquo storm sewer, 1,500 lf of 18&rsquo storm sewer, and 1,200 lf of 24&rsquo storm sewer. The total amount of storm sewers being installed is 4,710 lf. Also included in the project are 12 48&rsquo manholes, 60 box inlets, and 1,920 lf of pipe inlets, pavement restoration, permanent seeding, dewatering, and other items. This project will contribute to the overall recovery of this disaster affected community.

#### **Location Description:**

John Street east of Heaton Street and Portland Street just south of the railroad tracks, East Street & New York in Knox City, Indiana

#### **Activity Progress Narrative:**

Construction is complete. Closeout to be initiated in 3rd quarter.

	This Report Period	Cumulative Actual Total / Expected
	Total	Total
# of Linear feet of Public Improvement	0	0/4710
Activity funds eligible for DREF (Ike	0	0/585966



No Beneficiaries Performance Measures found.

# **Activity Locations**

No Activity Locations found.

# **Other Funding Sources Budgeted - Detail**

# No Other Match Funding Sources Found

Other Funding Sources No Other Funding Sources Found Total Other Funding Sources



DR2-ST-09-190A storm water system constuction

Under Way

07/31/2011

Ladoga

**Project Title:** 

**Projected End Date:** 

**Completed Activity Actual End Date:** 

**Activity Status:** 

Construction/reconstruction of water/sewer lines or systems

**Project Number:** 

DR2-09-190

**Projected Start Date:** 

01/04/2010

**Benefit Type:** Area ()

#### Natio Low/N

National Objective: Low/Mod	<b>Responsible Organization:</b> Ladoga, Town of	
Overall	Apr 1 thru Jun 30, 2012	To Date
Total Projected Budget from All Sources	N/A	\$677,500.00
Total Budget	\$0.00	\$677,500.00
Total Obligated	\$0.00	\$677,500.00
Total Funds Drawdown	\$0.00	\$206,881.89
Program Funds Drawdown	\$0.00	\$206,881.89
Program Income Drawdown	\$0.00	\$0.00
Program Income Received	\$0.00	\$0.00
Total Funds Expended	\$0.00	\$206,881.89
Ladoga, Town of	\$0.00	\$206,881.89
Match Contributed	\$0.00	\$0.00

## **Activity Description:**

The Town of Ladoga will use grant funds to make storm water system improvements. The improvements include rehabilitating all existing collection lines and catch basins by repairing, replacing or extending them.

## **Location Description:**

All in Ladoga, IN: Taylor St.; Washington St.; Elm ST.; Downtown Business District; College/Cherry/Sycamore Streets

#### **Activity Progress Narrative:**

Construction is complete except for some clean-up work, which is expected to be completed bythe end of July. Retainage not released yet.

	This Report Period	Cumulative Actual Total / Expected
	Total	Total
# of Public Facilities	0	0/1
# of Linear feet of Public Improvement	0	0/4100
Activity funds eligible for DREF (Ike	0	0/440375



	This Report Period	Cumulative Actual Total / Expected
	Total	Total
# of Housing Units	0	0/0

Activity Locations	City	County	State Indiana	Zip	Status / Accept Not Validated / N
Other Funding Sources Budgeted No Other Match Funding Sources Fou					
Other Funding Sources No Other Funding Sources Found Total Other Funding Sources					Amount



Activitiy Category:	Activity Status:		
Administration	Under Way	Under Way	
Project Number:	Project Title:		
DR2-09-191	Medora, Town of		
Projected Start Date:	Projected End Date:	Projected End Date:	
01/04/2011	07/31/2013	07/31/2013	
Benefit Type:	Completed Activity Actual End Date:		
National Objective:	Responsible Organization:		
N/A	Medora, Town of	Medora, Town of	
Overall	Apr 1 thru Jun 30, 2012	To Date	
Total Projected Budget from All Sources	N/A	\$24,750.00	
Total Budget	\$0.00	\$24,750.00	
Total Obligated	\$0.00	\$24,750.00	
Total Funds Drawdown	\$0.00	\$24,750.00	
Program Funds Drawdown	\$0.00	\$24,750.00	
Program Income Drawdown	\$0.00	\$0.00	
Program Income Received	\$0.00	\$0.00	
Total Funds Expended	\$0.00	\$24,750.00	
	ψ0.00	+= .,	
Medora, Town of	\$0.00	\$24,750.00	

#### **Activity Description:**

local administration of a storm water drainage system improvment project

#### **Location Description:**

Priority Project Resources 531 Sycamore Trace Greensburg, IN 47240

#### **Activity Progress Narrative:**

Grant administration is ongoing.

## **Accomplishments Performance Measures**

No Accomplishments Performance Measures found.

# **Beneficiaries Performance Measures**



Activity Locations					
Address	City	County	State	Zip	Status / Accept
			Indiana	-	Not Validated / N
Other Funding Sources Budgete No Other Match Funding Sources F					
Other Funding Sources					Amount
No Other Funding Sources Found					
Total Other Funding Sources					



DR2-ST-09-191B storm water drainage project

### Activitiy Category:

Rehabilitation/reconstruction of a public improvement

Project Number:

DR2-09-191

**Projected Start Date:** 

01/04/2011

Benefit Type: Area ( )

#### National Objective: Low/Mod

Activity Status:
Under Way
Project Title:
Medora, Town of
Projected End Date:
07/31/2013
Completed Activity Actual End Date:

#### **Responsible Organization:**

Medora, Town of

Overall	Apr 1 thru Jun 30, 2012	To Date
Total Projected Budget from All Sources	N/A	\$700,250.00
Total Budget	\$0.00	\$700,250.00
Total Obligated	\$0.00	\$700,250.00
Total Funds Drawdown	\$6,417.50	\$671,330.62
Program Funds Drawdown	\$6,417.50	\$671,330.62
Program Income Drawdown	\$0.00	\$0.00
Program Income Received	\$0.00	\$0.00
Total Funds Expended	\$6,417.50	\$671,330.62
Medora, Town of	\$6,417.50	\$671,330.62
Match Contributed	\$0.00	\$0.00

## **Activity Description:**

The Town of Medora will use grant funds to make improvements to the storm drainage system. All of the open roadside ditches on every street throughout the town will be re-graded to eliminate soil erosion build up that has filled in over the last 45 years. The project will entail the excavation of over 13,000 LF of ditch work ranging in depths of 2&rsquo to 8&rsquo and the installation of 360 culverts under each drive and road crossing. These improvements will contribute to the overall recovery of this disaster affected community.

## **Location Description:**

ditches on every street in the town of Medora in Jackson County, Indiana

## **Activity Progress Narrative:**

Work on project is 98% complete. Anticipated to have all work completed by July 2012.

	This Report Period	Cumulative Actual Total / Expected
	Total	Total
# of Linear feet of Public Improvement	0	0/13000
Activity funds eligible for DREF (Ike	0	0/420150



No Beneficiaries Performance Measures found.

# **Activity Locations**

No Activity Locations found.

# **Other Funding Sources Budgeted - Detail**

# No Other Match Funding Sources Found

Other Funding Sources No Other Funding Sources Found Total Other Funding Sources





storm water system improvements

Activitiy Category:	Activity Status:	
Rehabilitation/reconstruction of a public improvement	Under Way	
Project Number:	Project Title:	
DR2-09-192	Morocco, Town of	
Projected Start Date:	Projected End Date:	
01/04/2011	07/31/2013	
Benefit Type: Area()	Completed Activity Actual Er	nd Date:
National Objective:	Responsible Organization:	
Low/Mod	Morocco, Town of	
Overall	Apr 1 thru Jun 30, 2012	To Date
Total Projected Budget from All Sources	N/A	\$661,000.00
Total Budget	\$0.00	\$661,000.00
Total Obligated	\$0.00	\$661,000.00
Total Funds Drawdown	\$0.00	\$661,000.00
Program Funds Drawdown	\$0.00	\$661,000.00
Program Income Drawdown	\$0.00	\$0.00
Program Income Received	\$0.00	\$0.00
Total Funds Expended	\$0.00	\$661,000.00
Morocco, Town of	\$0.00	\$661,000.00
Match Contributed	\$0.00	\$0.00

#### **Activity Description:**

The Town of Morocco will use grant funds to make storm water drainage improvements. The town will construct 2,634 lf of 34&rsquox53&rdquo elliptical RCP storm sewer, 352 lf of 42&rdquo-diameter RCP storm sewer, 138 lf of 24&rsquo-diameter RCP storm sewer and, un US-41, 264 LF OF CASTING PIPE. Additionally, the town till add new manholes and will remove 250 lf of existing storm sewer. This project will contribute to the overall recovery of this disaster affected community.

#### **Location Description:**

Eastern part of town that runs northward from East Beaver St. to US-41 and then northeasterly until it outfalls at the Deardurff Ditch, Kessler Ditch

#### **Activity Progress Narrative:**

Construction is complete. Project closeout has been initiated.

	This Report Period	Cumulative Actual Total / Expected
	Total	Total
# of Linear feet of Public Improvement	0	0/3118
Activity funds eligible for DREF (Ike	0	0/330500



Activity Locations					
Address	City	County	State	Zip	Status / Accept
			Indiana	-	Not Validated / N
Other Funding Sources Budgete No Other Match Funding Sources F					
Other Funding Sources					Amount
No Other Funding Sources Found					
Total Other Funding Sources					



DR2-ST-09-193A stormwater improvements

Activitiy Category:
Rehabilitation/reconstruction of a public improvement
Project Number:
DR2-09-193
Projected Start Date:
01/03/2011
Benefit Type: Area ( )
National Objective:
Low/Mod
Overall
Total Projected Budget from All Sources
Total Budget
Total Obligated
Total Funds Drawdown
Program Funds Drawdown

Activity Status: Under Way Project Title: North Judson, Town of Projected End Date: 07/30/2013 Completed Activity Actual End Date:

#### **Responsible Organization:**

North Judson, Town of

Overall	Apr 1 thru Jun 30, 2012	To Date
Total Projected Budget from All Sources	N/A	\$711,217.98
Total Budget	\$0.00	\$711,217.98
Total Obligated	\$0.00	\$736,553.00
Total Funds Drawdown	\$0.00	\$711,217.98
Program Funds Drawdown	\$0.00	\$711,217.98
Program Income Drawdown	\$0.00	\$0.00
Program Income Received	\$0.00	\$0.00
Total Funds Expended	\$0.00	\$711,217.98
North Judson, Town of	\$0.00	\$711,217.98
Match Contributed	\$0.00	\$0.00

#### **Activity Description:**

The Town of North Judson will use grant funds to make improvements to the storm water drainage system. The project will install 2,790 lf of RCP storm sewer and 1945 lf of HDPE sewer over two stretches of roadway. The improvements will eliminate flooding in the project areas and damages to homes and property. The project will contribute to the overall recovery of this flood affected community.

#### **Location Description:**

northward from Leslie Street up IN-39 to the intersection with IN-10 and Main Street; then northeastward along Main St. to Keller Avenue; eastward one block on State St. then southward one-half block on Walnut St. and westward one block to High St.; under the alley between State and Weninger Streets; southward along IN-39 from Third St.

#### **Activity Progress Narrative:**

Closeout was initaited and will be completed this qaurter. Monitoring was completed and required a modification.

	This Report Period	Cumulative Actual Total / Expected
	Total	Total
# of Linear feet of Public Improvement	0	0/29846
Activity funds eligible for DREF (Ike	0	0/552415



Activity Locations					
Address	City	County	State	Zip	Status / Accept
			Indiana	-	Not Validated / N
Other Funding Sources Budgete No Other Match Funding Sources F					
Other Funding Sources					Amount
No Other Funding Sources Found					
Total Other Funding Sources					



Activitiy Category:	Activity Status:			
Administration	Under Way			
Project Number:	Project Title:			
DR2-09-194	Oakland City			
Projected Start Date:	Projected End Date:			
01/03/2011	07/31/2013	07/31/2013		
Benefit Type: ()	Completed Activity Actual I	Completed Activity Actual End Date:		
National Objective:	Responsible Organization:			
N/A	Oakland City			
Overall	Apr 1 thru Jun 30, 2012	To Date		
Total Projected Budget from All Sources	N/A	\$31,000.00		
Total Projected Budget from All Sources Total Budget	N/A \$0.00	\$31,000.00 \$31,000.00		
Total Budget	\$0.00	\$31,000.00		
Total Budget Total Obligated	\$0.00 \$0.00	\$31,000.00 \$31,000.00		
Total Budget Total Obligated Total Funds Drawdown	\$0.00 \$0.00 \$2,875.00	\$31,000.00 \$31,000.00 \$31,000.00		
Total Budget Total Obligated Total Funds Drawdown Program Funds Drawdown	\$0.00 \$0.00 \$2,875.00 \$2,875.00	\$31,000.00 \$31,000.00 \$31,000.00 \$31,000.00		
Total Budget Total Obligated Total Funds Drawdown Program Funds Drawdown Program Income Drawdown	\$0.00 \$0.00 \$2,875.00 \$2,875.00 \$0.00	\$31,000.00 \$31,000.00 \$31,000.00 \$31,000.00 \$0.00		
Total Budget Total Obligated Total Funds Drawdown Program Funds Drawdown Program Income Drawdown Program Income Received	\$0.00 \$0.00 \$2,875.00 \$2,875.00 \$0.00 \$0.00	\$31,000.00 \$31,000.00 \$31,000.00 \$31,000.00 \$0.00 \$0.00		

#### **Activity Description:**

local administration of a storm water improvement project

#### **Location Description:**

Economic Development Coalition of S.W. Indiana 318 Main St., Suite 400 Evansville, IN 47708

#### **Activity Progress Narrative:**

Grant administration is ongoing.

## **Accomplishments Performance Measures**

No Accomplishments Performance Measures found.

# **Beneficiaries Performance Measures**



# **Other Funding Sources Budgeted - Detail**

# No Other Match Funding Sources Found

#### **Other Funding Sources**

No Other Funding Sources Found Total Other Funding Sources



DR2-ST-09-194B storm water system improvements

Activitiy Category:	Activity Status:	
Rehabilitation/reconstruction of a public improvement	Under Way	
Project Number:	Project Title:	
DR2-09-194	Oakland City	
Projected Start Date:	Projected End Date:	
01/03/2011	07/31/2013	
Benefit Type: Area ( )	Completed Activity Actual End Date:	
National Objective:	Responsible Organization:	
Low/Mod	Oakland City	
Overall	Apr 1 thru Jun 30, 2012	To Date
Total Projected Budget from All Sources	N/A	\$944,011.00
Total Budget	\$0.00	\$944,011.00
Total Obligated	\$0.00	\$944,011.00
Total Funds Drawdown	\$352,608.35	\$636,652.48
Program Funds Drawdown	\$352,608.35	\$636,652.48
Program Income Drawdown	\$0.00	\$0.00
Program Income Received	\$0.00	\$0.00
Total Funds Expended	\$352,608.35	\$636,652.48
Oakland City	\$352,608.35	\$636,652.48
Match Contributed	\$0.00	\$0.00

#### **Activity Description:**

The City of Oakland City will use grant funds to complete storm water system improvements. The project includes the installation of new trunk line storm sewers; the replacement of existing trunk line sewers with larger pipes; the elimination of conveyance restrictions (bottlenecks) in the existing storm water systems; installation of modern inlet structures to replace deteriorated inlet structures; and installation of new storm sewers in areas currently without and drainage improvements. These improvements will contribute to the overall recovery of this disaster affected community.

#### **Location Description:**

Jackson Street; Clay Street & Madison Street; Grove Street & Oak Street; Williams Street in Oakland City, Indiana

#### **Activity Progress Narrative:**

Project is 90% complete. City is submitting request for modification and time extension on this project. Over half of grant funds drawn.

	This Report Period	Cumulative Actual Total / Expected
	Total	Total
# of Linear feet of Public Improvement	0	0/5765
Activity funds eligible for DREF (Ike	0	0/563406



No Beneficiaries Performance Measures found.

# **Activity Locations**

No Activity Locations found.

# **Other Funding Sources Budgeted - Detail**

# No Other Match Funding Sources Found

Other Funding Sources No Other Funding Sources Found Total Other Funding Sources



Activitiy Category:	Activity Status:	
Administration	Under Way	
Project Number:	Project Title:	
DR2-09-195	Oaktown	
Projected Start Date:	Projected End Date:	
01/04/2011	07/31/2013	
Benefit Type:	Completed Activity Actual End Date:	
National Objective:	Responsible Organization:	
N/A	Oaktown, Town of	
Overall	Apr 1 thru Jun 30, 2012	To Date
Overall Total Projected Budget from All Sources	<b>Apr 1 thru Jun 30, 2012</b> N/A	<b>To Date</b> \$28,000.00
Total Projected Budget from All Sources	N/A	\$28,000.00
Total Projected Budget from All Sources Total Budget	N/A \$0.00	\$28,000.00 \$28,000.00
Total Projected Budget from All Sources Total Budget Total Obligated	N/A \$0.00 \$0.00	\$28,000.00 \$28,000.00 \$28,000.00
Total Projected Budget from All Sources Total Budget Total Obligated Total Funds Drawdown	N/A \$0.00 \$0.00 \$0.00	\$28,000.00 \$28,000.00 \$28,000.00 \$23,685.00
Total Projected Budget from All Sources Total Budget Total Obligated Total Funds Drawdown Program Funds Drawdown	N/A \$0.00 \$0.00 \$0.00 \$0.00	\$28,000.00 \$28,000.00 \$28,000.00 \$23,685.00 \$23,685.00
Total Projected Budget from All Sources Total Budget Total Obligated Total Funds Drawdown Program Funds Drawdown Program Income Drawdown	N/A \$0.00 \$0.00 \$0.00 \$0.00 \$0.00	\$28,000.00 \$28,000.00 \$23,685.00 \$23,685.00 \$0.00
Total Projected Budget from All Sources Total Budget Total Obligated Total Funds Drawdown Program Funds Drawdown Program Income Drawdown Program Income Received	N/A \$0.00 \$0.00 \$0.00 \$0.00 \$0.00 \$0.00	\$28,000.00 \$28,000.00 \$28,000.00 \$23,685.00 \$23,685.00 \$0.00 \$0.00

#### **Activity Description:**

local administration of a storm drainage improvement project

#### **Location Description:**

Southern Indiana Development Commission PO Box 442 Loogootee, IN 47553

#### **Activity Progress Narrative:**

Grant administration is ongoing.

## **Accomplishments Performance Measures**

No Accomplishments Performance Measures found.

# **Beneficiaries Performance Measures**



Activity Locations					
Address	City	County	State	Zip	Status / Accept
			Indiana	-	Not Validated / N
Other Funding Sources Budgete No Other Match Funding Sources F					
Other Funding Sources					Amount
No Other Funding Sources Found					
Total Other Funding Sources					



DR2-ST-09-195B

storm water drainage improvements

Activitiy Category:	Activity Status:	
Rehabilitation/reconstruction of a public improvement	Under Way	
Project Number:	Project Title:	
DR2-09-195	Oaktown	
Projected Start Date:	Projected End Date:	
01/04/2011	03/31/2013	
Benefit Type: Area ()	Completed Activity Actual End Date:	
National Objective:	Responsible Organization:	
Low/Mod	Oaktown, Town of	
Overall	Apr 1 thru Jun 30, 2012	To Date
Total Projected Budget from All Sources	N/A	\$972,000.00
Total Budget	\$0.00	\$972,000.00
Total Obligated	\$0.00	\$972,000.00
Total Funds Drawdown	\$173,317.28	\$650,645.45
Program Funds Drawdown	\$173,317.28	\$650,645.45
Program Income Drawdown	\$0.00	\$0.00
Program Income Received	\$0.00	\$0.00
Total Funds Expended	\$173,317.28	\$650,645.45
Oaktown, Town of	\$173,317.28	\$650,645.45
Match Contributed	\$0.00	\$0.00

## **Activity Description:**

The town will use grant funds to make improvements to the storm drainage system. The project will build a ditch on the north side of 5th Street to divert storm water and install 1030 LF of new storm sewer on 5th Street. Construction of 2300 LF of new pipes between State and Wabash Street will be installed and approximately 500 LF of piping, work on five manhole structures and various inlets and catch basins throughout the town will occur. This project will contribute to the overall recovery of this disaster affected community.

## **Location Description:**

Park and 5th Streets; State and Wabash; 1st and Main Street as well as "various" locations throughout the town

#### **Activity Progress Narrative:**

Currently under construction. 75% complete.

	This Report Period	Cumulative Actual Total / Expected
	Total	Total
# of Linear miles of Public	0	0/6970
Activity funds eligible for DREF (Ike	0	0/531850



No Beneficiaries Performance Measures found.

# **Activity Locations**

No Activity Locations found.

# **Other Funding Sources Budgeted - Detail**

# No Other Match Funding Sources Found

Other Funding Sources No Other Funding Sources Found Total Other Funding Sources



storm water drainage improvements

Activitiy Category:	Activity Status:	
Rehabilitation/reconstruction of a public improvement	Under Way	
Project Number:	Project Title:	
DR2-09-196	Sellersburg	
Projected Start Date:	Projected End Date:	
01/04/2011	07/31/2013	
Benefit Type: Area()	Completed Activity Actual En	d Date:
National Objective:	Responsible Organization:	
Low/Mod	Sellersburg, Town of	
Overall	Apr 1 thru Jun 30, 2012	To Date
Total Projected Budget from All Sources	N/A	\$417,823.00
Total Budget	\$0.00	\$417,823.00
Total Obligated	\$417,823.00	\$417,823.00
Total Funds Drawdown	\$293,000.00	\$293,000.00
Program Funds Drawdown	\$293,000.00	\$293,000.00
Program Income Drawdown	\$0.00	\$0.00
Program Income Received	\$0.00	\$0.00
Total Funds Expended	\$293,000.00	\$293,000.00
Sellersburg, Town of	\$293,000.00	\$293,000.00
Match Contributed	\$0.00	\$0.00

## **Activity Description:**

The Town of Sellersburg will use grant funds to make improvements to the storm drainage system. The improvements will consist of the following activities: a drainage structure (50 LF) will be installed at Penn Avenue, 500 LF of 48&rdquo pipe will be installed from the railroad culvert pipe to the downstream end of the existing pipe, and the elevation of grading in the amount of 450 LF. These improvements will allow the system to work properly and no longer cause extreme storm water backups and flooding upstream throughout the entire Town. This project will contribute to the overall recovery of this disaster affected community.

#### **Location Description:**

Penn Avenue toward the railroad; and from the railroad culvert pipe to the downstream end of the existing pipe

#### **Activity Progress Narrative:**

The constuction is 91% comeplte. Will be completed within grant deadline of 7/31/12.

	This Report Period	Cumulative Actual Total / Expected
	Total	Total
# of Linear feet of Public Improvement	0	0/1000
Activity funds eligible for DREF (Ike	0	0/229802



No Beneficiaries Performance Measures found.

# **Activity Locations**

No Activity Locations found.

# **Other Funding Sources Budgeted - Detail**

# No Other Match Funding Sources Found

Other Funding Sources No Other Funding Sources Found Total Other Funding Sources





# DR2-WD-09-177A local administration

Activitiy Category:	Activity Status:		
Administration	Under Way		
Project Number:	Project Title:		
DR2-09-177	Warrick County		
Projected Start Date:	Projected End Date:		
01/10/2011	07/31/2013		
Benefit Type:	Completed Activity Actual End Date:		
National Objective:	Responsible Organization:		
N/A	Warrick County		
Overall	Apr 1 thru Jun 30, 2012	To Date	
Total Projected Budget from All Sources	N/A	\$20,500.00	
Total Budget	\$0.00	\$20,500.00	
Total Obligated	\$0.00	\$20,500.00	
Total Funds Drawdown	\$8,750.00	\$20,500.00	
Program Funds Drawdown	\$8,750.00	\$20,500.00	
Program Income Drawdown	\$0.00	\$0.00	
Program Income Received	\$0.00	\$0.00	
Total Funds Expended	\$8,750.00	\$20,500.00	
Warrick County	\$8,750.00	\$20,500.00	
Match Contributed	\$0.00	\$0.00	

#### **Activity Description:**

local administration of a waterway debris removal project at the Little Pigeon Creek

#### **Location Description:**

Economic Development Coalition of Southwest Indiana 318 Main Street, Suite 400 Evansville, IN 47708

#### **Activity Progress Narrative:**

Grant administration is ongoing.

### **Accomplishments Performance Measures**

No Accomplishments Performance Measures found.

## **Beneficiaries Performance Measures**



# No Other Match Funding Sources Found

#### **Other Funding Sources**

No Other Funding Sources Found Total Other Funding Sources



Activitiy Category:	Activity Status:		
Debris removal	Under Way		
Project Number:	Project Title:		
DR2-09-177	Warrick County		
Projected Start Date:	Projected End Date:		
01/10/2011	07/31/2013		
Benefit Type: Direct ( Person )	Completed Activity Actual End Date:		
National Objective:	Responsible Organization:		
Urgent Need	Warrick County		
Overall	Apr 1 thru Jun 30, 2012	To Date	
Total Projected Budget from All Sources	N/A	\$764,520.00	
Total Budget	\$0.00	\$764,520.00	
Total Obligated	\$0.00	\$764,520.00	
Total Funds Drawdown	\$401,875.30	\$644,943.88	
Program Funds Drawdown	\$401,875.30	\$644,943.88	
Program Income Drawdown	\$0.00	\$0.00	
Program Income Received	\$0.00	\$0.00	
Total Funds Expended	\$401,875.30	\$644,943.88	
Warrick County	\$401,875.30	\$644,943.88	
Match Contributed	\$0.00	\$0.00	

#### **Activity Description:**

The Warrick County surveyor has identified 33 logjam located on an 18 mile stretch of Little Pigeon Creek that are classified as Condition 3 or 4 by thelog jam guidelines provided by the Indiana Department of Environmental Management . The severity of the logjams is directly lined to the 2008 disaster. 174 homes lie within the identified area and 463 people could face a serious threat if these logjams remain in place, disrupting existing drainage patterns. The project consists of the removal of the identified logjams. This project will contribute to the overall recovery of the disaster affected area.

#### **Location Description:**

Various locations along an 18 mile stretch of Little Pigeon Creek in Warrick County Indiana beginning at the Ohio River and extending north.

#### **Activity Progress Narrative:**

Pause in work due to weather. Granted an extension to 12/31/2012.

### **Accomplishments Performance Measures**

#### No Accomplishments Performance Measures found.



No Beneficiaries Performance Measures found.

# **Activity Locations**

No Activity Locations found.

### **Other Funding Sources Budgeted - Detail**

No Other Match Funding Sources Found

### Other Funding Sources No Other Funding Sources Found Total Other Funding Sources



# DR2-WD-09-201A Waterway Debris Removal

Activitiy Category:	Activity Status:		
Debris removal	Under Way		
Project Number:	Project Title:		
DR2-09-201	Pike County		
Projected Start Date:	Projected End Date:		
01/07/2011	07/31/2013		
Benefit Type:	Completed Activity Actual E	End Date:	
()			
National Objective:	Responsible Organization:		
Urgent Need	Pike County		
Overall	Apr 1 thru Jun 30, 2012	To Date	
Overall Total Projected Budget from All Sources	<b>Apr 1 thru Jun 30, 2012</b> N/A	<b>To Date</b> \$283,000.00	
- · · · · ·			
Total Projected Budget from All Sources	N/A	\$283,000.00	
Total Projected Budget from All Sources Total Budget	N/A (\$11,800.00)	\$283,000.00 \$283,000.00	
Total Projected Budget from All Sources Total Budget Total Obligated	N/A (\$11,800.00) \$283,000.00	\$283,000.00 \$283,000.00 \$283,000.00	
Total Projected Budget from All Sources Total Budget Total Obligated Total Funds Drawdown	N/A (\$11,800.00) \$283,000.00 \$196,242.61	\$283,000.00 \$283,000.00 \$283,000.00 \$196,242.61	
Total Projected Budget from All Sources Total Budget Total Obligated Total Funds Drawdown Program Funds Drawdown	N/A (\$11,800.00) \$283,000.00 \$196,242.61 \$196,242.61	\$283,000.00 \$283,000.00 \$283,000.00 \$196,242.61 \$196,242.61	
Total Projected Budget from All Sources Total Budget Total Obligated Total Funds Drawdown Program Funds Drawdown Program Income Drawdown	N/A (\$11,800.00) \$283,000.00 \$196,242.61 \$196,242.61 \$0.00	\$283,000.00 \$283,000.00 \$196,242.61 \$196,242.61 \$0.00	
Total Projected Budget from All Sources Total Budget Total Obligated Total Funds Drawdown Program Funds Drawdown Program Income Drawdown Program Income Received	N/A (\$11,800.00) \$283,000.00 \$196,242.61 \$196,242.61 \$0.00 \$0.00	\$283,000.00 \$283,000.00 \$196,242.61 \$196,242.61 \$0.00 \$0.00	

### **Activity Description:**

Pike County will use grant funds to conduct a waterway debris removal projects. The debris removal will restore the waterways to their natural flow by removing numerous logjams along the Patoka River- South Fork, Barren Ditch, and Flat Creek. The project is vitial to the economic recovery of the disaster affected area.

#### **Location Description:**

pataoka river, pike county indiana south fork, barren ditch, flat creek

### **Activity Progress Narrative:**

Substantial completion reached. Final pay request has been approved. Final claim to be submitted in July 2012.

### **Accomplishments Performance Measures**

	This Report Period	Cumulative Actual Total / Expected
	Total	Total
# of Properties	0	0/3



No Beneficiaries Performance Measures found.

# **Activity Locations**

No Activity Locations found.

### **Other Funding Sources Budgeted - Detail**

No Other Match Funding Sources Found

### Other Funding Sources No Other Funding Sources Found Total Other Funding Sources



# DR2-WD-09-201B Administration

Activitiy Category:	Activity Status:		
Administration	Under Way		
Project Number:	Project Title:		
DR2-09-201	Pike County		
Projected Start Date:	Projected End Date:		
01/19/2011	07/31/2013		
Benefit Type: ()	Completed Activity Actual End Date:		
National Objective:	Responsible Organization:		
N/A	Pike County		
Overall	Apr 1 thru Jun 30, 2012	To Date	
Total Projected Budget from All Sources	N/A	\$11,800.00	
Total Budget	\$11,800.00	\$11,800.00	
Total Obligated	\$11,800.00	\$11,800.00	
Total Funds Drawdown	\$8,400.00	\$8,400.00	
Program Funds Drawdown	\$8,400.00	\$8,400.00	
Program Income Drawdown	\$0.00	\$0.00	
Program Income Received	\$0.00	\$0.00	
Total Funds Expended	\$8,400.00	\$8,400.00	
Pike County	\$8,400.00	\$8,400.00	
Match Contributed	\$0.00	\$0.00	

#### **Activity Description:**

Local administration of a waterway debris removal project.

#### **Location Description:**

801 Main Street Petersburg, IN 47567

#### **Activity Progress Narrative:**

Grant administration is ongoing.

### **Accomplishments Performance Measures**

#### No Accomplishments Performance Measures found.

### **Beneficiaries Performance Measures**



# No Other Match Funding Sources Found

#### **Other Funding Sources**

No Other Funding Sources Found Total Other Funding Sources



# DR2-WD-09-212A Administration

Activitiy Category:	Activity Status:		
Administration	Under Way		
Project Number:	Project Title:		
DR2-09-212	Martin County		
Projected Start Date:	Projected End Date:		
04/11/2011	11/30/2013		
Benefit Type: Area()	Completed Activity Actual End Date:		
National Objective:	<b>Responsible Organization:</b>		
Urgent Need	Martin County		
Overall	Apr 1 thru Jun 30, 2012	To Date	
Total Projected Budget from All Sources	N/A	\$19,900.00	
Total Budget	\$0.00	\$19,900.00	
Total Obligated			
Total Obligated	\$19,900.00	\$19,900.00	
Total Funds Drawdown	\$19,900.00 \$14,430.00	\$19,900.00 \$14,430.00	
5	+ -)	+ -,	
Total Funds Drawdown	\$14,430.00	\$14,430.00	
Total Funds Drawdown Program Funds Drawdown	\$14,430.00 \$14,430.00	\$14,430.00 \$14,430.00	
Total Funds Drawdown Program Funds Drawdown Program Income Drawdown	\$14,430.00 \$14,430.00 \$0.00	\$14,430.00 \$14,430.00 \$0.00	
Total Funds Drawdown Program Funds Drawdown Program Income Drawdown Program Income Received	\$14,430.00 \$14,430.00 \$0.00 \$0.00	\$14,430.00 \$14,430.00 \$0.00 \$0.00	

### **Activity Description:**

Grant Administration

#### **Location Description:**

Southern Indiana Development Commission Loogootee, IN

#### **Activity Progress Narrative:**

Grant administration is ongoing.

### **Accomplishments Performance Measures**

#### No Accomplishments Performance Measures found.

### **Beneficiaries Performance Measures**



# No Other Match Funding Sources Found

#### **Other Funding Sources**

No Other Funding Sources Found Total Other Funding Sources



# DR2-WD-09-212B Waterway Debris Removal

Activitiy Category:	Activity Status:		
Debris removal	Under Way		
Project Number:	Project Title:		
DR2-09-212	Martin County		
Projected Start Date:	Projected End Date:		
04/11/2011	11/30/2013		
	Completed Activity Actual End Date:		
Benefit Type: Area ( )	Completed Activity Actual	Ind Date.	
	Posponsible Organization		
National Objective:	Responsible Organization:		
Urgent Need	Martin County		
Overall	Apr 1 thru Jun 30, 2012	To Date	
Total Projected Budget from All Sources	N/A	\$547,000.00	
Total Projected Budget from All Sources Total Budget	N/A \$0.00	\$547,000.00 \$547,000.00	
Total Budget	\$0.00	\$547,000.00	
Total Budget Total Obligated	\$0.00 \$547,000.00	\$547,000.00 \$547,000.00	
Total Budget Total Obligated Total Funds Drawdown	\$0.00 \$547,000.00 \$257,387.13	\$547,000.00 \$547,000.00 \$257,387.13	
Total Budget Total Obligated Total Funds Drawdown Program Funds Drawdown	\$0.00 \$547,000.00 \$257,387.13 \$257,387.13	\$547,000.00 \$547,000.00 \$257,387.13 \$257,387.13	
Total Budget Total Obligated Total Funds Drawdown Program Funds Drawdown Program Income Drawdown	\$0.00 \$547,000.00 \$257,387.13 \$257,387.13 \$0.00	\$547,000.00 \$547,000.00 \$257,387.13 \$257,387.13 \$0.00	
Total Budget Total Obligated Total Funds Drawdown Program Funds Drawdown Program Income Drawdown Program Income Received	\$0.00 \$547,000.00 \$257,387.13 \$257,387.13 \$0.00 \$0.00	\$547,000.00 \$547,000.00 \$257,387.13 \$257,387.13 \$0.00 \$0.00	

### **Activity Description:**

Martin County will use grant funds to remove water way debris at two sites along the Lost River and Indian Creek. The removal projects address Type 3 and 4 log jam conditions.

#### **Location Description:**

Lost River and Indian Creek

### **Activity Progress Narrative:**

Construction is 98% complete. Closeout expected soon.

### **Accomplishments Performance Measures**

No Accomplishments Performance Measures found.

### **Beneficiaries Performance Measures**



# No Other Match Funding Sources Found

#### **Other Funding Sources**

No Other Funding Sources Found Total Other Funding Sources



# DR2-WD-09-215A Grant Administration

Activitiy Category:	Activity Status:		
Administration	Under Way		
Project Number:	Project Title:		
DR2-WD-09-215	Orange County		
Projected Start Date:	Projected End Date:		
05/26/2011	12/31/2011		
Benefit Type:	Completed Activity Actual End Date:		
National Objective:	Responsible Organization:		
N/A	Orange County		
Overall	Apr 1 thru Jun 30, 2012	To Date	
Total Projected Budget from All Sources	N/A	\$22,500.00	
Total Budget	\$0.00	\$22,500.00	
Total Obligated	\$0.00	\$0.00	
Total Funds Drawdown	\$0.00	\$0.00	
Program Funds Drawdown	\$0.00	\$0.00	
Program Income Drawdown	\$0.00	\$0.00	
Program Income Received	\$0.00	\$0.00	
Total Funds Expended	\$0.00	\$0.00	
Orange County	\$0.00	\$0.00	
Match Contributed	\$0.00	\$0.00	

### **Activity Description:**

Grant Administration

### **Location Description:**

Grant Admin Indiana 15 Regional Planning Commission 221 E First St Ferdinand, Indiana

#### **Activity Progress Narrative:**

Grant administration is ongoing.

## **Accomplishments Performance Measures**

#### No Accomplishments Performance Measures found.



# No Beneficiaries Performance Measures found.

Activity Locations					
Address	City	County	State	Zip	Status / Accept
			Indiana	-	Not Validated / N
Other Funding Sources Budg	•				
Other Funding Sources					Amount
No Other Funding Sources Found					
Total Other Funding Sources					

Community Development Systems Disaster Recovery Grant Reporting System (DRGR)



# DR2-WD-09-215B Waterway Debris Removal

Activitiy Category:	Activity Status:		
Debris removal	Planned		
Project Number:	Project Title:		
DR2-WD-09-215	Orange County		
Projected Start Date:	Projected End Date:		
05/26/2011	12/31/2013		
Benefit Type:	Completed Activity Actual End Date:		
()			
National Objective:	Responsible Organization:		
Urgent Need	Orange County		
Overall	Apr 1 thru Jun 30, 2012	To Date	
Overall Total Projected Budget from All Sources	<b>Apr 1 thru Jun 30, 2012</b> N/A	<b>To Date</b> \$583,000.00	
Total Projected Budget from All Sources	N/A	\$583,000.00	
Total Projected Budget from All Sources Total Budget	N/A \$0.00	\$583,000.00 \$583,000.00	
Total Projected Budget from All Sources Total Budget Total Obligated	N/A \$0.00 \$0.00	\$583,000.00 \$583,000.00 \$0.00	
Total Projected Budget from All Sources Total Budget Total Obligated Total Funds Drawdown	N/A \$0.00 \$0.00 \$0.00	\$583,000.00 \$583,000.00 \$0.00 \$0.00	
Total Projected Budget from All Sources Total Budget Total Obligated Total Funds Drawdown Program Funds Drawdown	N/A \$0.00 \$0.00 \$0.00 \$0.00	\$583,000.00 \$583,000.00 \$0.00 \$0.00 \$0.00	
Total Projected Budget from All Sources Total Budget Total Obligated Total Funds Drawdown Program Funds Drawdown Program Income Drawdown	N/A \$0.00 \$0.00 \$0.00 \$0.00 \$0.00	\$583,000.00 \$583,000.00 \$0.00 \$0.00 \$0.00 \$0.00 \$0.00	
Total Projected Budget from All Sources Total Budget Total Obligated Total Funds Drawdown Program Funds Drawdown Program Income Drawdown Program Income Received	N/A \$0.00 \$0.00 \$0.00 \$0.00 \$0.00 \$0.00	\$583,000.00 \$583,000.00 \$0.00 \$0.00 \$0.00 \$0.00 \$0.00	

### **Activity Description:**

Orange County will use grant funds for a waterway debris removal project to address logjams along the Lost River and Lick Creek. The logjams are Category 3 and 4 logjams that would cause residential damage, cut-off emergency services and pose a considerable risk to a wastewater treatment plant during a heavy rainfall event.

#### **Location Description:**

Lick Creek and Lost River Orange County Indiana

### **Activity Progress Narrative:**

ROF obtained. Construction contracts to be signed at pre-con meeting in July.

### **Accomplishments Performance Measures**

	This Report Period	<b>Cumulative Actual Total / Expected</b>
	Total	Total
# of Properties	0	0/0
# of Businesses	0	0/0



Activity Locations					
Address	City	County	State	Zip	Status / Accept
			Indiana	-	Not Validated / N
Other Funding Sources Budg No Other Match Funding Source					
Other Funding Sources					Amount
No Other Funding Sources Found					
Total Other Funding Sources					



# DR2-WD-09-217A Waterway debris removal

Activitiy Category:	Activity Status:	
Debris removal	Planned	
Project Number:	Project Title:	
DR2-09-217	Jasper County	
Projected Start Date:	Projected End Date:	
06/22/2011	01/31/2014	
Benefit Type:	Completed Activity Actual End Date:	
Area()		
National Objective:	Responsible Organization:	
Low/Mod	Jasper County	
Overall	Apr 1 thru Jun 30, 2012	To Date
Total Projected Budget from All Sources	N/A	\$180,765.00
Total Budget	\$0.00	\$180,765.00
Total Obligated	\$0.00	\$0.00
Total Funds Drawdown	\$0.00	\$0.00
Program Funds Drawdown	\$0.00	\$0.00
Program Income Drawdown	\$0.00	\$0.00
Program Income Received	\$0.00	\$0.00
Total Funds Expended	\$0.00	\$0.00
Jasper County	\$0.00	\$0.00
Match Contributed	\$0.00	\$0.00

### **Activity Description:**

Jasper County will use grant funds to remove log jams from 31 locations on the Iroquois River. A contractor will be hired to cut and remove the debris from the river. The debris will be piled, tied down and secured on the bank or burned using an air burner. Many of these log jams were enlarged due to the severe weather events in 2008. It is anticipated that clearing the river will help alleviate flooding.

#### **Location Description:**

various locations along the Iroquois River in Jasper County Indiana

#### **Activity Progress Narrative:**

Project is complete. Closeout to be completed in the 3rd quarter of 2012.

### **Accomplishments Performance Measures**

#### No Accomplishments Performance Measures found.



Activity Locations					
Address	City	County	State	Zip	Status / Accept
			Indiana	-	Not Validated / N
Other Funding Sources Budg					
Other Funding Sources					Amount
No Other Funding Sources Found					
Total Other Funding Sources					





Activitiy Category:	Activity Status:	
Administration	Planned	
Project Number:	Project Title:	
DR2-09-219	Crawfordsville	
Projected Start Date:	Projected End Date:	
08/15/2011	02/28/2014	
Benefit Type:	Completed Activity Actual End Date:	
National Objective:	Responsible Organization:	
N/A	Crawfordsville	
Overall	Apr 1 thru Jun 30, 2012	To Date
Total Projected Budget from All Sources	N/A	\$4,800.00
Total Budget	\$0.00	\$4,800.00
Total Obligated	\$4,800.00	\$4,800.00
Total Funds Drawdown	\$0.00	\$0.00
Program Funds Drawdown	\$0.00	\$0.00
Program Income Drawdown	\$0.00	\$0.00
Program Income Received	\$0.00	\$0.00
Total Funds Expended	\$0.00	\$0.00
Crawfordsville	\$0.00	\$0.00
Match Contributed	\$0.00	\$0.00

#### **Activity Description:**

local administration of a CDBG disaster assistance project

#### **Location Description:**

300 East Pike Street Crawfordsville, IN 47933

#### **Activity Progress Narrative:**

Grantee did not submit a report for this quarter. They are considered non-compliant by our office and will not receive futher draws until a report is submitted.

### **Accomplishments Performance Measures**

No Accomplishments Performance Measures found.

### **Beneficiaries Performance Measures**



# No Other Match Funding Sources Found

#### **Other Funding Sources**

No Other Funding Sources Found Total Other Funding Sources





# DR2-WD-09-219B Debris/Log jam Removal

Activitiy Category:	Activity Status:	
Debris removal	Under Way	
Project Number:	Project Title:	
DR2-09-219	Crawfordsville	
Projected Start Date:	Projected End Date:	
08/15/2011	02/28/2014	
Benefit Type: Area()	Completed Activity Actual End Date:	
National Objective:	Responsible Organization:	
Low/Mod	Crawfordsville	
		To Data
Overall	Apr 1 thru Jun 30, 2012	To Date
Overall Total Projected Budget from All Sources	<b>Apr 1 thru Jun 30, 2012</b> N/A	\$167,500.00
- · · · · ·		
Total Projected Budget from All Sources	N/A	\$167,500.00
Total Projected Budget from All Sources Total Budget	N/A \$0.00	\$167,500.00 \$167,500.00
Total Projected Budget from All Sources Total Budget Total Obligated	N/A \$0.00 \$167,500.00	\$167,500.00 \$167,500.00 \$167,500.00
Total Projected Budget from All Sources Total Budget Total Obligated Total Funds Drawdown	N/A \$0.00 \$167,500.00 \$49,000.00	\$167,500.00 \$167,500.00 \$167,500.00 \$49,000.00
Total Projected Budget from All Sources Total Budget Total Obligated Total Funds Drawdown Program Funds Drawdown	N/A \$0.00 \$167,500.00 \$49,000.00 \$49,000.00	\$167,500.00 \$167,500.00 \$167,500.00 \$49,000.00 \$49,000.00
Total Projected Budget from All Sources Total Budget Total Obligated Total Funds Drawdown Program Funds Drawdown Program Income Drawdown	N/A \$0.00 \$167,500.00 \$49,000.00 \$49,000.00 \$0.00	\$167,500.00 \$167,500.00 \$167,500.00 \$49,000.00 \$49,000.00 \$0.00
Total Projected Budget from All Sources Total Budget Total Obligated Total Funds Drawdown Program Funds Drawdown Program Income Drawdown Program Income Received	N/A \$0.00 \$167,500.00 \$49,000.00 \$49,000.00 \$0.00 \$0.00	\$167,500.00 \$167,500.00 \$167,500.00 \$49,000.00 \$49,000.00 \$0.00 \$0.00

### **Activity Description:**

The proposed project is to remove logs, sediment and other debris in Shelley Creek and tributary channels. Log jams in the project area are rated as either 3 or 4. The flood of June 2008 eroded the banks of Shelley Creek and caused many trees to fall into the channel. After the log jams are removed, the site will be restored to a stable condition to minimize future erosion and sedimentation of the creek.

#### **Location Description:**

Shelley Creek and tributary channels in Crawfordsville, Indiana in Montgomery County

#### **Activity Progress Narrative:**

Grantee did not submit a report for this quarter. They are considered non-compliant by our office and will not receive futher draws until a report is submitted.

### **Accomplishments Performance Measures**

### No Accomplishments Performance Measures found.



No Beneficiaries Performance Measures found.

# **Activity Locations**

No Activity Locations found.

### **Other Funding Sources Budgeted - Detail**

No Other Match Funding Sources Found

### Other Funding Sources No Other Funding Sources Found Total Other Funding Sources



Activitiy Category:	Activity Status:	
Administration	Planned	
Project Number:	Project Title:	
DR2-09-220	Starke County	
Projected Start Date:	Projected End Date:	
10/28/2011	05/31/2014	
Benefit Type:	Completed Activity Actual End Date:	
National Objective:	Responsible Organization:	
N/A	Starke County	
Overall	Apr 1 thru Jun 30, 2012	To Date
Total Projected Budget from All Sources	N/A	\$2,700.00
Total Budget	\$0.00	\$2,700.00
Total Obligated	\$0.00	\$0.00
Total Funds Drawdown	\$0.00	\$0.00
Program Funds Drawdown	\$0.00	\$0.00
Program Income Drawdown	\$0.00	\$0.00
Program Income Received	\$0.00	\$0.00
Total Funds Expended	\$0.00	\$0.00
Starke County	\$0.00	\$0.00
Match Contributed	\$0.00	\$0.00

#### **Activity Description:**

local administration of a waterway debris/log jam project

#### **Location Description:**

53 E. Mound Street Knox, IN 46534

### **Activity Progress Narrative:**

Grant administration is ongoing.

### **Accomplishments Performance Measures**

#### No Accomplishments Performance Measures found.

### **Beneficiaries Performance Measures**



Activity Locations					
Address	City	County	State	Zip	Status / Accept
			Indiana	-	Not Validated / N
Other Funding Sources Budgeter No Other Match Funding Sources Fo					
Other Funding Sources					Amount
No Other Funding Sources Found					
Total Other Funding Sources					



# DR2-WD-09-220B waterway debris removal

Activitiy Category:	Activity Status:	
Debris removal	Planned	
Project Number:	Project Title:	
DR2-09-220	Starke County	
Projected Start Date:	Projected End Date:	
10/28/2011	05/31/2014	
<b>Benefit Type:</b> Direct ( Person )	Completed Activity Actual End Date:	
National Objective:	Responsible Organization:	
Low/Mod	Starke County	
Overall	Apr 1 thru Jun 30, 2012	To Date
Total Projected Budget from All Sources	N/A	\$187,440.00
Total Budget	\$0.00	\$187,440.00
Total Obligated	\$0.00	\$0.00
5	\$0.00 \$0.00	\$0.00 \$0.00
Total Obligated	+	+
Total Obligated Total Funds Drawdown	\$0.00	\$0.00
Total Obligated Total Funds Drawdown Program Funds Drawdown	\$0.00 \$0.00	\$0.00 \$0.00
Total Obligated Total Funds Drawdown Program Funds Drawdown Program Income Drawdown	\$0.00 \$0.00 \$0.00	\$0.00 \$0.00 \$0.00
Total Obligated Total Funds Drawdown Program Funds Drawdown Program Income Drawdown Program Income Received	\$0.00 \$0.00 \$0.00 \$0.00	\$0.00 \$0.00 \$0.00 \$0.00

#### **Activity Description:**

110 log jam will be removed to aid in preventing future flooding in the future.

#### **Location Description:**

Various locations along the Yellow River in Starke County Indiana

#### **Activity Progress Narrative:**

Project is awaiting release of funds.

### **Accomplishments Performance Measures**

No Accomplishments Performance Measures found.

### **Beneficiaries Performance Measures**



# No Other Match Funding Sources Found

#### **Other Funding Sources**

No Other Funding Sources Found Total Other Funding Sources





# DR2-WD-09-222A Waterway Debris Removal

Activitiy Category:	Activity Status:	
Debris removal	Planned	
Project Number:	Project Title:	
DR2-09-222	Newton County	
Projected Start Date:	Projected End Date:	
01/19/2012	07/31/2013	
Benefit Type:	Completed Activity Actual En	d Date:
Area ()		
National Objective:	Responsible Organization:	
Urgent Need	Newton County	
Overall	Apr 1 thru Jun 30, 2012	To Date
Total Projected Budget from All Sources	N/A	\$279,495.00
Total Budget	\$279,495.00	\$279,495.00
Total Obligated	\$0.00	\$0.00
Total Funds Drawdown	\$0.00	\$0.00
Program Funds Drawdown	\$0.00	\$0.00
Program Income Drawdown	\$0.00	\$0.00
Program Income Received	\$0.00	\$0.00
Total Funds Expended	\$0.00	\$0.00
Newton County	\$0.00	\$0.00
Match Contributed	\$0.00	\$0.00

#### **Activity Description:**

The Newton County Debris Removal Project proposes to remove log jams and debris from 10 locations on the Iroquoois River. The project will consist of hiring a contractor to cut and remove the debris from the river. The debris will be either piled, tied down and secured on the bank or burned using an air burner or buried.

#### **Location Description:**

Project will address an urgent need concerning the debris in the Iroquois River, in the Town of Brook, Indiana.

#### **Activity Progress Narrative:**

Currently preparing bid specifications.

# **Accomplishments Performance Measures**

No Accomplishments Performance Measures found.

### **Beneficiaries Performance Measures**



Activity Locations					
Address	City	County	State	Zip	Status / Accept
			Indiana	-	Not Validated / N
Other Funding Sources Budgete No Other Match Funding Sources F					
Other Funding Sources					Amount
No Other Funding Sources Found					
Total Other Funding Sources					



DR2-WW-09-003A

# local admin

Activitiy Category:	Activity Status:	
Administration	Completed	
Project Number:	Project Title:	
DR2-09-003	Chandler	
Projected Start Date:	Projected End Date:	
06/17/2009	12/31/2010	
Benefit Type:	Completed Activity Actual En	d Date:
National Objective:	Responsible Organization:	
Low/Mod	Chandler, Town of	
Overall	Apr 1 thru Jun 30, 2012	To Date
Total Projected Budget from All Sources	N/A	\$42,850.00
Total Budget	\$0.00	\$42,850.00
Total Obligated	\$0.00	\$42,850.00
Total Funds Drawdown	\$0.00	\$42,850.00
Program Funds Drawdown	\$0.00	\$42,850.00
Program Income Drawdown	\$0.00	\$0.00
Program Income Received	\$0.00	\$0.00
Total Funds Expended	\$0.00	\$42,850.00
Chandler, Town of	\$0.00	\$42,850.00
Match Contributed	\$0.00	\$0.00

#### **Activity Description:**

Administration of waste water improvement projects to encourage economic development of the town.

#### **Location Description:**

417 East Jefferson Street Chandler, Indiana 47610

#### **Activity Progress Narrative:**

Project is complete. Project has been closed and monitored for compliance.

### **Accomplishments Performance Measures**

No Accomplishments Performance Measures found.

### **Beneficiaries Performance Measures**



# No Other Match Funding Sources Found

#### **Other Funding Sources**

No Other Funding Sources Found Total Other Funding Sources



**Grantee Activity Number: Activity Title:** 

DR2-WW-09-003B

**Activity Status:** 

**Project Title:** 

**Projected End Date:** 

**Responsible Organization:** 

**Completed Activity Actual End Date:** 

Completed

Chandler

12/31/2010

Chandler, Town of

Waste water

#### **Activitiy Category:**

Construction/reconstruction of water/sewer lines or systems

**Project Number:** 

DR2-09-003

**Projected Start Date:** 

06/17/2009

**Benefit Type:** Area

#### National Objective: Low/Mod

	., 60.	
a()		

Overall	Apr 1 thru Jun 30, 2012	To Date
Total Projected Budget from All Sources	N/A	\$1,601,000.00
Total Budget	\$0.00	\$1,601,000.00
Total Obligated	\$0.00	\$1,601,000.00
Total Funds Drawdown	\$0.00	\$1,601,000.00
Program Funds Drawdown	\$0.00	\$1,601,000.00
Program Income Drawdown	\$0.00	\$0.00
Program Income Received	\$0.00	\$0.00
Total Funds Expended	\$0.00	\$1,601,000.00
Chandler, Town of	\$0.00	\$1,601,000.00
Match Contributed	\$0.00	\$0.00

### **Activity Description:**

Waste water facility improvements to encourage growth and economic recovery in the area.

#### **Location Description:**

417 East Jefferson Street Chandler, Indiana 47610

### **Activity Progress Narrative:**

Activity is closed. Activity is complete has been monitored for compliance.

### **Accomplishments Performance Measures**

	This Report Period	Cumulative Actual Total / Expected	
	Total	Total	
# of Public Facilities	1	1/1	



No Beneficiaries Performance Measures found.

# **Activity Locations**

No Activity Locations found.

### **Other Funding Sources Budgeted - Detail**

No Other Match Funding Sources Found

### Other Funding Sources No Other Funding Sources Found Total Other Funding Sources



# Activitiy Category: Administration Project Number: DR2-09-005 Projected Start Date: 07/01/2009 Benefit Type: ( ) National Objective:

N/A

Activity Status: Under Way Project Title: Moores Hill, Town of Projected End Date: 12/31/2011 Completed Activity Actual End Date:

#### **Responsible Organization:**

Moores Hill, Town of

Overall	Apr 1 thru Jun 30, 2012	To Date
Total Projected Budget from All Sources	N/A	\$17,250.00
Total Budget	\$0.00	\$17,250.00
Total Obligated	\$0.00	\$17,250.00
Total Funds Drawdown	\$0.00	\$17,250.00
Program Funds Drawdown	\$0.00	\$17,250.00
Program Income Drawdown	\$0.00	\$0.00
Program Income Received	\$0.00	\$0.00
Total Funds Expended	\$0.00	\$17,250.00
Moores Hill, Town of	\$0.00	\$17,250.00
Match Contributed	\$0.00	\$0.00

### **Activity Description:**

local administration

### **Location Description:**

PO Box 323 Moores Hill, Indiana 47032

### **Activity Progress Narrative:**

Grant administration is ongoing.

### **Accomplishments Performance Measures**

No Accomplishments Performance Measures found.

### **Beneficiaries Performance Measures**



Activity Locations					
Address	City	County	State	Zip	Status / Accept
			Indiana	-	Not Validated / N
Other Funding Sources Budgete No Other Match Funding Sources F					
Other Funding Sources					Amount
No Other Funding Sources Found					
Total Other Funding Sources					



Grantee Activity Number: Activity Title: DR2-WW-09-005B sewer facilities

#### **Activitiy Category:**

Construction/reconstruction of water/sewer lines or systems

**Project Number:** 

DR2-09-005

**Projected Start Date:** 

07/01/2009

Benefit Type: Area ( )

#### National Objective: Low/Mod

Activity Status: Under Way Project Title: Moores Hill, Town of Projected End Date: 01/31/2011 Completed Activity Actual End Date:

### **Responsible Organization:**

Moores Hill, Town of

Overall	Apr 1 thru Jun 30, 2012	To Date
Total Projected Budget from All Sources	N/A	\$552,750.00
Total Budget	\$0.00	\$552,750.00
Total Obligated	\$0.00	\$552,750.00
Total Funds Drawdown	\$0.00	\$552,750.00
Program Funds Drawdown	\$0.00	\$552,750.00
Program Income Drawdown	\$0.00	\$0.00
Program Income Received	\$0.00	\$0.00
Total Funds Expended	\$0.00	\$552,750.00
Moores Hill, Town of	\$0.00	\$552,750.00
Match Contributed	\$0.00	\$0.00

### **Activity Description:**

The Town of Moores Hill has been on a sewer ban since 1999 and an Agreed Order with IDEM. It is a small community that can not afford to do the sewer system work without outside assistance. The proposed project includes upgrades to the existing lift station, construction of a new sanitary sewer force main and construction of a new wastewater treatment facility. These improvements will contribute to the long-term economic recovery of this disaster affected community.

#### **Location Description:**

PO Box 323 Moores Hill, Indiana 47032

### **Activity Progress Narrative:**

The project is complete and the sewer plant is in use. All funds have been drawn down. Awaiting monitoring.

# **Accomplishments Performance Measures**

	This Report Period	Cumulative Actual Total / Expected	
	Total	Total	
# of Public Facilities	0	0/1	



Activity Locations					
Address	City	County	State	Zip	Status / Accept
			Indiana	-	Not Validated / N
Other Funding Sources Budg No Other Match Funding Source					
Other Funding Sources					Amount
No Other Funding Sources Found					
Total Other Funding Sources					



## DR2-WW-09-031A Local Administration

**Activity Status:** 

Completed **Project Title:** Princeton, Town of **Projected End Date:** 

03/31/2011

05/02/2012

Princeton, City of

**Completed Activity Actual End Date:** 

**Responsible Organization:** 

Activitiy Category:
Administration
Project Number:
DR2-09-031
Projected Start Date:
09/08/2009
Benefit Type: ()
National Objective:
N/A
Overall

Overall	Apr 1 thru Jun 30, 2012	To Date
Total Projected Budget from All Sources	N/A	\$62,034.00
Total Budget	\$0.00	\$62,034.00
Total Obligated	\$0.00	\$62,034.00
Total Funds Drawdown	\$0.00	\$62,034.00
Program Funds Drawdown	\$0.00	\$62,034.00
Program Income Drawdown	\$0.00	\$0.00
Program Income Received	\$0.00	\$0.00
Total Funds Expended	\$0.00	\$62,034.00
Princeton, City of	\$0.00	\$62,034.00
Match Contributed	\$0.00	\$0.00

#### **Activity Description:**

Local administration of water treatment plant improvement project.

#### **Location Description:**

PO Box 15 Princeton, Indiana 47670

#### **Activity Progress Narrative:**

Activity is complete. Project has been closed & monitored for compliance.

## **Accomplishments Performance Measures**

No Accomplishments Performance Measures found.

#### **Beneficiaries Performance Measures**



## **Other Funding Sources Budgeted - Detail**

## No Other Match Funding Sources Found

#### **Other Funding Sources**

No Other Funding Sources Found Total Other Funding Sources Amount



**Activity Status:** 

Completed

03/31/2011

05/02/2012

Princeton, City of

**Project Title:** 

Princeton, Town of

**Projected End Date:** 

**Responsible Organization:** 

**Completed Activity Actual End Date:** 

Activitiy	Category:
-----------	-----------

Construction/reconstruction of water/sewer lines or systems

**Project Number:** 

DR2-09-031

**Projected Start Date:** 

09/08/2009

Benefit Type: Area ( )

#### National Objective: Low/Mod

Overall	Apr 1 thru Jun 30, 2012	To Date
Total Projected Budget from All Sources	N/A	\$2,368,366.00
Total Budget	\$0.00	\$2,368,366.00
Total Obligated	\$0.00	\$2,368,366.00
Total Funds Drawdown	\$0.00	\$2,368,366.00
Program Funds Drawdown	\$0.00	\$2,368,366.00
Program Income Drawdown	\$0.00	\$0.00
Program Income Received	\$0.00	\$0.00
Total Funds Expended	\$0.00	\$2,368,366.00
Princeton, City of	\$0.00	\$2,368,366.00
Match Contributed	\$0.00	\$0.00

## **Activity Description:**

Adequate infrastructure is critical to economic growth and the overall health of the community. To this end, the City of Princeton will make numerous improvements to the existing water treatment facility. The upgrades will allow the City to adequately meet their existing needs with additional capacity for new demands. The system is designed in such a way that if needed, additional expansion is possible. Grant funds are critical to the City&rsquos ability to make the improvements. These wastewater system improvements are vital to the long-term economic recovery of the disaster affected area.

## **Location Description:**

PO Box 15 Princeton, Indiana 47670

## **Activity Progress Narrative:**

Activity is complete. Project has been closed and monitored for compliance.

	This Report Period	Cumulative Actual Total / Expected
	Total	Total
# of Public Facilities	0	0/1



No Beneficiaries Performance Measures found.

## **Activity Locations**

No Activity Locations found.

## **Other Funding Sources Budgeted - Detail**

## No Other Match Funding Sources Found

Other Funding Sources No Other Funding Sources Found Total Other Funding Sources Amount





## DR2-WW-09-038A Local Administration

Activitiy Category:	Activity Status:		
Administration	Under Way		
Project Number:	Project Title:		
DR2-09-038	Dana, Town of		
Projected Start Date:	Projected End Date:		
09/17/2009	04/30/2011		
Benefit Type:	Completed Activity Actual End Date:		
()			
National Objective:	Responsible Organization:		
N/A	Dana, Town of		
Querrall	Awa 4 (have here 20, 0040	To Data	
	Apr 1 thru Jun 30, 2012	To Date	
Total Projected Budget from All Sources	N/A	\$27,070.00	
Total Budget	\$0.00	\$27,070.00	
	<b>\$0.00</b>		
Total Obligated	\$0.00	\$27,070.00	
Total Obligated Total Funds Drawdown		\$27,070.00 \$27,070.00	
5	\$0.00	. ,	
Total Funds Drawdown	\$0.00 \$0.00	\$27,070.00	
Total Funds Drawdown Program Funds Drawdown	\$0.00 \$0.00 \$0.00	\$27,070.00 \$27,070.00	
Total Funds Drawdown Program Funds Drawdown Program Income Drawdown	\$0.00 \$0.00 \$0.00 \$0.00	\$27,070.00 \$27,070.00 \$0.00	
Total Funds Drawdown Program Funds Drawdown Program Income Drawdown Program Income Received	\$0.00 \$0.00 \$0.00 \$0.00 \$0.00	\$27,070.00 \$27,070.00 \$0.00 \$0.00	

## **Activity Description:**

Local administration of CDBG disaster wastewater treat plant and collection system project.

#### **Location Description:**

PO Box 371 Dana, Indiana 47847

#### **Activity Progress Narrative:**

Grant administration is ongoing.

## **Accomplishments Performance Measures**

No Accomplishments Performance Measures found.

## **Beneficiaries Performance Measures**



Activity Locations					
Address	City	County	State	Zip	Status / Accept
			Indiana	-	Not Validated / N
Other Funding Sources Budgete No Other Match Funding Sources F					
Other Funding Sources					Amount
No Other Funding Sources Found					
Total Other Funding Sources					



DR2-WW-09-038B Wastewater

#### **Activitiy Category:**

Construction/reconstruction of water/sewer lines or systems

**Project Number:** 

DR2-09-038

**Projected Start Date:** 

09/17/2009

Benefit Type: Area ( )

#### National Objective: Low/Mod

Activity Status: Under Way Project Title: Dana, Town of Projected End Date: 04/30/2011 Completed Activity Actual End Date:

## Responsible Organization:

Dana, Town of

Overall	Apr 1 thru Jun 30, 2012	To Date
Total Projected Budget from All Sources	N/A	\$935,780.00
Total Budget	\$0.00	\$935,780.00
Total Obligated	\$0.00	\$935,780.00
Total Funds Drawdown	\$0.00	\$935,780.00
Program Funds Drawdown	\$0.00	\$935,780.00
Program Income Drawdown	\$0.00	\$0.00
Program Income Received	\$0.00	\$0.00
Total Funds Expended	\$0.00	\$935,780.00
Dana, Town of	\$0.00	\$935,780.00
Match Contributed	\$0.00	\$0.00

## **Activity Description:**

The Town of Dana is requesting DR2 grant funds to construct a new wastewater treatment plant and collection system. Although the Town does have a municipal water utility, it has never had a municipal wastewater utility. The lack of this important infrastructure has drastically limited the Town&rsquos ability to grow and prosper. The increasing number of failed septic systems in the community is compelling the project forward at this time. This new wastewater treatment plant is necessary for the long-term economic recovery of the disaster-affected area.

#### **Location Description:**

PO Box 371 Dana, Indiana 47847

#### **Activity Progress Narrative:**

Construction is complete, monitoring conducted and awaiting final beneficiary hook-up to system,

	This Report Period	Cumulative Actual Total / Expected
	Total	Total
# of Public Facilities	0	0/1
# of Linear feet of Public Improvement	0	0/43000



Activity Locations					
Address	City	County	State	Zip	Status / Accept
			Indiana	-	Not Validated / N
Other Funding Sources Budgete No Other Match Funding Sources F					
Other Funding Sources					Amount
No Other Funding Sources Found					
Total Other Funding Sources					



## DR2-WW-09-062A local administration

Activitiy Category:	Activity Status:		
Administration	Completed		
Project Number:	Project Title:		
DR2-09-062	Tell City, City of		
Projected Start Date:	Projected End Date:		
10/02/2009	10/31/2011		
Benefit Type: ()	Completed Activity Actual	End Date:	
National Objective:	Responsible Organization:		
N/A	Tell City, City of		
Overall	Apr 1 thru Jun 30, 2012	To Date	
Overall Total Projected Budget from All Sources	<b>Apr 1 thru Jun 30, 2012</b> N/A	<b>To Date</b> \$38,000.00	
	· · · · · · · · · · · · · · · · · · ·		
Total Projected Budget from All Sources	N/A	\$38,000.00	
Total Projected Budget from All Sources Total Budget	N/A \$0.00	\$38,000.00 \$38,000.00	
Total Projected Budget from All Sources Total Budget Total Obligated	N/A \$0.00 \$0.00	\$38,000.00 \$38,000.00 \$38,000.00	
Total Projected Budget from All Sources Total Budget Total Obligated Total Funds Drawdown	N/A \$0.00 \$0.00 \$0.00	\$38,000.00 \$38,000.00 \$38,000.00 \$38,000.00	
Total Projected Budget from All Sources Total Budget Total Obligated Total Funds Drawdown Program Funds Drawdown	N/A \$0.00 \$0.00 \$0.00 \$0.00	\$38,000.00 \$38,000.00 \$38,000.00 \$38,000.00 \$38,000.00	
Total Projected Budget from All Sources Total Budget Total Obligated Total Funds Drawdown Program Funds Drawdown Program Income Drawdown	N/A \$0.00 \$0.00 \$0.00 \$0.00 \$0.00	\$38,000.00 \$38,000.00 \$38,000.00 \$38,000.00 \$38,000.00 \$0.00	
Total Projected Budget from All Sources Total Budget Total Obligated Total Funds Drawdown Program Funds Drawdown Program Income Drawdown Program Income Received	N/A \$0.00 \$0.00 \$0.00 \$0.00 \$0.00 \$0.00	\$38,000.00 \$38,000.00 \$38,000.00 \$38,000.00 \$38,000.00 \$0.00 \$0.00	

#### **Activity Description:**

Local Administration of wastewater system improvement project.

#### **Location Description:**

700 Main Street Tell City, IN 47586

#### **Activity Progress Narrative:**

Activity is complete and has been closed and monitored for compliance.

## **Accomplishments Performance Measures**

No Accomplishments Performance Measures found.

#### **Beneficiaries Performance Measures**



## **Other Funding Sources Budgeted - Detail**

## No Other Match Funding Sources Found

#### **Other Funding Sources**

No Other Funding Sources Found Total Other Funding Sources Amount





DR2-WW-09-062B wastewater improvements

Activity Status:

#### Activitiy Category:

Construction/reconstruction of water/sewer lines or systems

**Project Number:** 

DR2-09-062

**Projected Start Date:** 

10/02/2009

Benefit Type: Area ( )

#### National Objective: Low/Mod

Completed
Project Title:
Tell City, City of
Projected End Date:
10/31/2011
Completed Activity Actual End Date:
Deen en sitte Ornenizations
Responsible Organization:
Tell City, City of

#### **Overall** Apr 1 thru Jun 30, 2012 **To Date Total Projected Budget from All Sources** \$4,409,000.00 N/A **Total Budget** \$0.00 \$4,409,000.00 **Total Obligated** \$0.00 \$4,409,000.00 **Total Funds Drawdown** \$0.00 \$4,409,000.00 **Program Funds Drawdown** \$0.00 \$4,409,000.00 **Program Income Drawdown** \$0.00 \$0.00 **Program Income Received** \$0.00 \$0.00 **Total Funds Expended** \$0.00 \$4,409,000.00 \$0.00 \$4,409,000.00 Tell City, City of Match Contributed \$0.00 \$0.00

## **Activity Description:**

The City of Tell City will use grant funds to make improvements to the Combined Sewer Overflow (CSO) within the City. Four CSO outfalls were identified and are primarily located within the older portion of the City, where the majority of the combined sewers are located. Improvements will be made to the overflows as well as the treatment plant. A city-wide rate increase of approximately 60% would be required if the project was undertaken without grant funds and would be a cost burden to residents and businesses alike. These improvements will contribute to the long-term economic recovery of this disaster affected community.

## **Location Description:**

Mozart and 5th Streets, Washington and 7th Streets, Blum and 13th Streets and at the waste water treatment plant

## **Activity Progress Narrative:**

Activity is complete and has been closed and monitored for compliance.

	This Report Period	<b>Cumulative Actual Total / Expected</b>
	Total	Total
# of Public Facilities	7170	7170/1



No Beneficiaries Performance Measures found.

## **Activity Locations**

No Activity Locations found.

## **Other Funding Sources Budgeted - Detail**

## No Other Match Funding Sources Found

Other Funding Sources No Other Funding Sources Found Total Other Funding Sources Amount



DR2-WW-09-066A water system improvements

#### Activitiy Category:

Construction/reconstruction of water/sewer lines or systems

**Project Number:** 

DR2-09-066

**Projected Start Date:** 

11/12/2009

Benefit Type: Area ( )

#### National Objective: Low/Mod

Activity Status:
Under Way
Project Title:
Dunkirk, City of
Projected End Date:
05/31/2011
Completed Activity Actual End Date:

#### **Responsible Organization:**

Dunkirk, City of

Overall	Apr 1 thru Jun 30, 2012	To Date
Total Projected Budget from All Sources	N/A	\$642,500.00
Total Budget	\$0.00	\$642,500.00
Total Obligated	\$0.00	\$642,500.00
Total Funds Drawdown	\$0.00	\$442,422.00
Program Funds Drawdown	\$0.00	\$442,422.00
Program Income Drawdown	\$0.00	\$0.00
Program Income Received	\$0.00	\$0.00
Total Funds Expended	\$0.00	\$442,422.00
Dunkirk, City of	\$0.00	\$442,422.00
Match Contributed	\$0.00	\$0.00

## **Activity Description:**

The water quality of the drinking water in the City of Dunkirk is not adequate to meet IDEM standards despite the fact that the treatment system is only about ten years old and many of the water mains are in poor condition. City officials have worked diligently to make the current system adequate but with no success. Dunkirk will use grant funds to make improvements to the water treatment plant and to replace selected water mains. Improvements will greatly improve the water quality and improve fire protection. These water system improvements are necessary for the long-term economic recovery of the disaster-affected area.

## **Location Description:**

131 S. Main Street, Dunkirk Indiana; Moore Ave.; Hickory St.; Elm; Shadyside; Ohio St.

## **Activity Progress Narrative:**

Encountered issues with the release of retainage with an unresoponsive contractor, RCM. All constructino work was completed by December 2011. Working with City Attorney on retainage issue. City has communicated with Judy Strauser and Tammy Butts.

	This Report Period	Cumulative Actual Total / Expected
	Total	Total
# of Public Facilities	0	0/1



Activity Locations					
Address	City	County	State	Zip	Status / Accept
			Indiana	-	Not Validated / N
Other Funding Sources Budgete No Other Match Funding Sources F					
Other Funding Sources					Amount
No Other Funding Sources Found					
Total Other Funding Sources					



## DR2-WW-09-070A local administration

Activitiy Category:	Activity Status:		
Administration	Under Way		
Project Number:	Project Title:		
DR2-09-070	Montezuma, Town of		
Projected Start Date:	Projected End Date:		
12/17/2009	07/31/2012		
Benefit Type:	Completed Activity Actual End Date:		
National Objective:	Responsible Organization:		
N/A	Montezuma, Town of		
Overall	Apr 1 thru Jun 30, 2012	To Date	
Total Projected Budget from All Sources	N/A	\$28,000.00	
Total Budget	\$0.00	\$28,000.00	
Total Obligated	\$0.00	\$28,000.00	
Total Funds Drawdown	\$0.00	\$28,000.00	
Program Funds Drawdown	\$0.00	\$28,000.00	
Program Income Drawdown	\$0.00	\$0.00	
Program Income Received	\$0.00	\$0.00	
Total Funds Expended	\$0.00	\$28,000.00	
Montezuma, Town of	\$0.00	\$28,000.00	

#### **Activity Description:**

local administration of a wastewater treatment and collection system project

#### **Location Description:**

PO Box 26 Montezuma, Indiana 47862

#### **Activity Progress Narrative:**

Grant administration is ongoing.

## **Accomplishments Performance Measures**

#### No Accomplishments Performance Measures found.

#### **Beneficiaries Performance Measures**



Activity Locations					
Address	City	County	State	Zip	Status / Accept
			Indiana	-	Not Validated / N
Other Funding Sources Budgete No Other Match Funding Sources F					
Other Funding Sources					Amount
No Other Funding Sources Found					
Total Other Funding Sources					



DR2-WW-09-070B wastewater system construction

Activitiy Category:
Construction/reconstruction of water/sewer lines or systems
Project Number:
DR2-09-070
Projected Start Date:
12/17/2009
Benefit Type: Area ( )
National Objective:
Low/Mod
Overall
Total Projected Budget from All Sources
Tatal Devices

Activity Status: Under Way Project Title: Montezuma, Town of Projected End Date: 07/31/2012 Completed Activity Actual End Date:

#### **Responsible Organization:**

Montezuma, Town of

Overall	Apr 1 thru Jun 30, 2012	To Date
Total Projected Budget from All Sources	N/A	\$972,000.00
Total Budget	\$0.00	\$972,000.00
Total Obligated	\$0.00	\$972,000.00
Total Funds Drawdown	\$0.00	\$972,000.00
Program Funds Drawdown	\$0.00	\$972,000.00
Program Income Drawdown	\$0.00	\$0.00
Program Income Received	\$0.00	\$0.00
Total Funds Expended	\$0.00	\$972,000.00
Montezuma, Town of	\$0.00	\$972,000.00
Match Contributed	\$0.00	\$0.00

#### **Activity Description:**

Due to a number of individual septic system failures and the need to accommodate new commercial and industrial development a new wastewater system is needed. The town of Montezuma will use grant funds to construct a new municipal wastewater treatment plant and collection system. A 70,000 gallon per day re-circulating sand filter treatment plant and a vacuum collection system are the major components of the project. These improvements will contribute to the long-term economic recovery of the disaster affected community.

## **Location Description:**

PO Box 26 Montezuma, Indiana 47862

#### **Activity Progress Narrative:**

A time extension has been requested to extend the grant compeltion date from July 2012 to December 2012.

	This Report Period	Cumulative Actual Total / Expected
	Total	Total
# of Public Facilities	0	0/1



Activity Locations					
Address	City	County	State	Zip	Status / Accept
			Indiana	-	Not Validated / N
Other Funding Sources Budgete No Other Match Funding Sources F					
Other Funding Sources					Amount
No Other Funding Sources Found					
Total Other Funding Sources					



## DR2-WW-09-071A Local administration

Activitiy Category:	Activity Status:		
Administration	Under Way		
Project Number:	Project Title:		
DR2-09-071	Chandler, Town of		
Projected Start Date:	Projected End Date:		
01/11/2010	07/31/2012		
Benefit Type:	Completed Activity Actual End Date:		
National Objective:	<b>Responsible Organization:</b>		
N/A	Chandler, Town of		
Overall	Apr 1 thru Jun 30, 2012	To Date	
Total Projected Budget from All Sources	N/A	\$96,228.00	
Total Budget	\$0.00	\$96,228.00	
Total Obligated	\$0.00	\$96,228.00	
Total Funds Drawdown	\$0.00	\$96,228.00	
Program Funds Drawdown	\$0.00	\$96,228.00	
Program Income Drawdown	\$0.00	\$0.00	
Program Income Received	\$0.00	\$0.00	
Total Funds Expended	\$0.00	\$96,228.00	
Chandler, Town of	\$0.00	\$96,228.00	
Match Contributed	\$0.00	\$0.00	

#### **Activity Description:**

local administration of a water treatment facility project.

## **Location Description:**

417 E. Jefferson Street Chandler, Indiana 47610

#### **Activity Progress Narrative:**

Grant administration is ongoing.

## **Accomplishments Performance Measures**

#### No Accomplishments Performance Measures found.

#### **Beneficiaries Performance Measures**



Activity Locations					
Address	City	County	State	Zip	Status / Accept
			Indiana	-	Not Validated / N
Other Funding Sources Budgete No Other Match Funding Sources F					
Other Funding Sources					Amount
No Other Funding Sources Found					
Total Other Funding Sources					



DR2-WW-09-071B Water treatment facility

#### Activitiy Category:

#### Construction/reconstruction of water/sewer lines or systems

**Project Number:** 

DR2-09-071

#### **Projected Start Date:**

01/11/2010

#### Benefit Type: Area ( )

#### National Objective: Low/Mod

Activity Status:	
Under Way	

Project Title: Chandler, Town of Projected End Date:

07/31/2012

#### Completed Activity Actual End Date:

#### **Responsible Organization:**

Chandler, Town of

Overall	Apr 1 thru lup 20, 2012	To Date
Overall	Apr 1 thru Jun 30, 2012	To Date
Total Projected Budget from All Sources	N/A	\$3,738,100.00
Total Budget	\$0.00	\$3,738,100.00
Total Obligated	\$0.00	\$3,738,100.00
Total Funds Drawdown	\$0.00	\$3,738,100.00
Program Funds Drawdown	\$0.00	\$3,738,100.00
Program Income Drawdown	\$0.00	\$0.00
Program Income Received	\$0.00	\$0.00
Total Funds Expended	\$0.00	\$3,738,100.00
Chandler, Town of	\$0.00	\$3,738,100.00
Match Contributed	\$0.00	\$0.00

## **Activity Description:**

The town of Chandler will use grant funds to construct a new water treatment plant. The new plant will provide the community with the ability to increase capacity in the future and is part of an overall strategy to address the many deficiencies in the current water treatment system. The current plant will be demolished once the new plant is operational. These improvements will contribute to the long-term economic recovery of this disaster affected town.

#### **Location Description:**

417 East Jefferson Street Chandler, IN 47610

#### **Activity Progress Narrative:**

Project is complete and has been monitored. Awaiting administrative closeout.

	This Report Period	Cumulative Actual Total / Expected
	Total	Total
# of Public Facilities	0	0/1



### No Beneficiaries Performance Measures found.

Activity Locations					
Address	City	County	State	Zip	Status / Accept
			Indiana	-	Not Validated / N
Other Funding Sources Budg No Other Match Funding Source					
Other Funding Sources					Amount
No Other Funding Sources Found					
Total Other Funding Sources					

Community Development Systems Disaster Recovery Grant Reporting System (DRGR)



## DR2-WW-09-072A Administration

Activitiy Category:	Activity Status:		
Administration	Under Way		
Project Number:	Project Title:		
DR2-09-072	Winamac, Town of		
Projected Start Date:	Projected End Date:		
01/11/2010	07/31/2012		
Benefit Type:	Completed Activity Actual End Date:		
()			
National Objective:	Responsible Organization:		
N/A	Winamac, Town of		
Overall	Apr 1 thru Jun 30, 2012	To Date	
Total Projected Budget from All Sources	N/A	\$53,000.00	
Total Budget	\$0.00	\$53,000.00	
Total Obligated	\$0.00	\$53,000.00	
Total Funds Drawdown	\$0.00	\$53,000.00	
Program Funds Drawdown	\$0.00	\$53,000.00	
Program Income Drawdown	\$0.00	\$0.00	
Program Income Received	\$0.00	\$0.00	
Total Funds Expended	\$0.00	\$53,000.00	
Winamaa Taura of	\$0.00	\$53,000.00	
Winamac, Town of	φ0.00	<i>• , </i>	

#### **Activity Description:**

Local administration of a sewer project.

#### **Location Description:**

120 W. Main Street Wimamac, IN 46996

#### **Activity Progress Narrative:**

Grant administration is ongoing.

## **Accomplishments Performance Measures**

#### No Accomplishments Performance Measures found.

#### **Beneficiaries Performance Measures**



Activity Locations					
Address	City	County	State	Zip	Status / Accept
			Indiana	-	Not Validated / N
Other Funding Sources Budgete No Other Match Funding Sources F					
Other Funding Sources					Amount
No Other Funding Sources Found					
Total Other Funding Sources					



DR2-WW-09-072B Sewer project

#### **Activitiy Category:**

Construction/reconstruction of water/sewer lines or systems

**Project Number:** 

DR2-09-072

**Projected Start Date:** 

01/11/2010

Benefit Type: Area ( )

#### National Objective: Low/Mod

Activity Status: Under Way Project Title: Winamac, Town of Projected End Date: 07/31/2012 Completed Activity Actual End Date:

#### **Responsible Organization:**

Winamac, Town of

Outerrell	Ann 4 (hm. hm. 20, 0040	To Data
Overall	Apr 1 thru Jun 30, 2012	To Date
Total Projected Budget from All Sources	N/A	\$3,277,000.00
Total Budget	\$0.00	\$3,277,000.00
Total Obligated	\$0.00	\$3,277,000.00
Total Funds Drawdown	\$0.00	\$3,277,000.00
Program Funds Drawdown	\$0.00	\$3,277,000.00
Program Income Drawdown	\$0.00	\$0.00
Program Income Received	\$0.00	\$0.00
Total Funds Expended	\$0.00	\$3,277,000.00
Winamac, Town of	\$0.00	\$3,277,000.00
Match Contributed	\$0.00	\$0.00

## **Activity Description:**

Grant funds will be used to do a separation of combined sewers in areas of the Town of Winamac. A new sanitary sewer line will be installed and all storm sewers will remain connected to the existing lines. The project will construct approximately 17,650 LF of sanitary sewer lines and 54 manholes. These wastewater system improvements are crucial to the long-term economic recovery of the disaster-affected area.

#### **Location Description:**

Various locations in the Town of Winamac.

#### **Activity Progress Narrative:**

Project is complete. Closeout will be completed in 3rd quarter of 2012 Monitoring scheduled for July.

	This Report Period	Cumulative Actual Total / Expected
	Total	Total
# of Public Facilities	0	0/1
# of Linear feet of Public Improvement	0	0/17650



Activity Locations					
Address	City	County	State	Zip	Status / Accept
			Indiana	-	Not Validated / N
Other Funding Sources Budgete No Other Match Funding Sources F					
Other Funding Sources					Amount
No Other Funding Sources Found					
Total Other Funding Sources					



Activitiy Category:	Activity Status:		
Administration	Under Way		
Project Number:	Project Title:		
DR2-09-076	Columbia City		
Projected Start Date:	Projected End Date:		
01/20/2010	08/31/2012		
Benefit Type: ()	Completed Activity Actual End Date:		
National Objective:	Responsible Organization:		
N/A	Columbia City		
Overall	Apr 1 thru Jun 30, 2012	To Date	
Total Projected Budget from All Sources	N/A	\$58,000.00	
Total Budget	\$0.00	\$58,000.00	
Total Obligated	\$0.00	\$58,000.00	
Total Funds Drawdown	\$0.00	\$58,000.00	
Program Funds Drawdown	\$0.00	\$58,000.00	
Program Income Drawdown	\$0.00	\$0.00	
Program Income Received	\$0.00	\$0.00	
Total Funds Expended	\$0.00	\$58,000.00	
Columbia City	\$0.00	\$58,000.00	
Match Contributed	\$0.00	\$0.00	

#### **Activity Description:**

Columbia City has a sewer system receiving flows from both combined sewer areas and sanitary sewer. The sewer system has combined sewer overflows (CSOs) to the Blue River and Philips Ditch. This project will add more in-line capacity to help deliver more mixed sewage to the plant and put in place a 3 million gallon holding tank at the plant to capture sewage at the plant when there is no capacity to treat it. These wastewater system improvements are necessary for the long-term economic recovery of the disaster-affected area.

#### **Location Description:**

217 Fairview Blvd. Kendallville, Indiana 46755

#### **Activity Progress Narrative:**

Grant administration is ongoing.

## **Accomplishments Performance Measures**

#### No Accomplishments Performance Measures found.



## No Beneficiaries Performance Measures found.

Activity Locations					
Address	City	County	State	Zip	Status / Accept
			Indiana	-	Not Validated / N
Other Funding Sources Bud No Other Match Funding Source	•				
Other Funding Sources					Amount
No Other Funding Sources Found					
Total Other Funding Sources					

Community Development Systems Disaster Recovery Grant Reporting System (DRGR)



DR2-WW-09-076B Sewer project

**Activity Status:** 

Under Way Project Title:

Columbia City

08/31/2012

Columbia City

**Projected End Date:** 

**Responsible Organization:** 

**Completed Activity Actual End Date:** 

#### **Activitiy Category:**

Construction/reconstruction of water/sewer lines or systems

**Project Number:** 

DR2-09-076

**Projected Start Date:** 

01/20/2010

Benefit Type: Area ( )

#### National Objective: Low/Mod

Overall	Apr 1 thru Jun 30, 2012	To Date
Total Projected Budget from All Sources	N/A	\$4,721,500.00
Total Budget	\$0.00	\$4,721,500.00
Total Obligated	\$0.00	\$4,721,500.00
Total Funds Drawdown	\$0.00	\$4,721,500.00
Program Funds Drawdown	\$0.00	\$4,721,500.00
Program Income Drawdown	\$0.00	\$0.00
Program Income Received	\$0.00	\$0.00
Total Funds Expended	\$0.00	\$4,721,500.00
Columbia City	\$0.00	\$4,721,500.00
Match Contributed	\$0.00	\$0.00

## **Activity Description:**

Columbia City had 2 separate 200 year rain events in 2008. In order to decrease the number of overflows of the sewer system, the project will increase the size of the dedicated combined sewer piping to the plant, installation of an off-line equalization basin and other improvements to the sewer system. These improvements are necessary to the long term and economic recovery of the City.

#### **Location Description:**

112 South Chauncey Street Columbia City 46725

#### **Activity Progress Narrative:**

The project is substantially completed, but remaining issue with SRF. Construction complete, beneficaires are being served, and all grant funds have been drawn down.

## **Accomplishments Performance Measures**

#### No Accomplishments Performance Measures found.



## No Beneficiaries Performance Measures found.

Activity Locations					
Address	City	County	State	Zip	Status / Accept
			Indiana	-	Not Validated / N
Other Funding Sources Bud No Other Match Funding Source	•				
Other Funding Sources					Amount
No Other Funding Sources Found					
Total Other Funding Sources					

Community Development Systems Disaster Recovery Grant Reporting System (DRGR)



## DR2-WW-09-081A local administration

Activitiy Category:	Activity Status:		
Administration	Under Way		
Project Number:	Project Title:		
DR2-09-081	Vermillion County		
Projected Start Date:	Projected End Date:		
03/03/2010	09/30/2012		
Benefit Type: ()	Completed Activity Actual End Date:		
National Objective:	Responsible Organization:		
N/A	Vermillion County		
Overall	Apr 1 thru Jun 30, 2012	To Date	
Total Projected Budget from All Sources	N/A	\$17,982.00	
Total Budget	\$0.00	\$17,982.00	
Total Obligated	\$0.00	\$17,982.00	
Total Funds Drawdown	\$0.00	\$17,982.00	
Program Funds Drawdown	\$0.00	\$17,982.00	
Program Income Drawdown	\$0.00	\$0.00	
Program Income Received	\$0.00	\$0.00	
Total Funds Expended	\$0.00	\$17,982.00	
Vermillion County	\$0.00	\$17,982.00	

#### **Activity Description:**

Local administration of the construction of a water treatment system project.

#### **Location Description:**

PO Box 188 Newport, IN 47966

## **Activity Progress Narrative:**

Grant administration is ongoing.

## **Accomplishments Performance Measures**

#### No Accomplishments Performance Measures found.

#### **Beneficiaries Performance Measures**



Activity Locations					
Address	City	County	State	Zip	Status / Accept
			Indiana	-	Not Validated / N
Other Funding Sources Budgete No Other Match Funding Sources F					
Other Funding Sources					Amount
No Other Funding Sources Found					
Total Other Funding Sources					



DR2-WW-09-081B

water system

#### **Activitiy Category:**

Construction/reconstruction of water/sewer lines or systems

**Project Number:** 

DR2-09-081

**Projected Start Date:** 

03/03/2010

Benefit Type: Area ( )

#### National Objective: Low/Mod

Activity Status: Under Way Project Title: Vermillion County Projected End Date: 09/30/2012 Completed Activity Actual End Date:

#### **Responsible Organization:**

Vermillion County

Overall	Apr 1 thru Jun 30, 2012	To Date
Total Projected Budget from All Sources	N/A	\$581,298.00
Total Budget	\$0.00	\$581,298.00
Total Obligated	\$0.00	\$581,298.00
Total Funds Drawdown	\$0.00	\$511,661.09
Program Funds Drawdown	\$0.00	\$511,661.09
Program Income Drawdown	\$0.00	\$0.00
Program Income Received	\$0.00	\$0.00
Total Funds Expended	\$0.00	\$511,661.09
Vermillion County	\$0.00	\$511,661.09
Match Contributed	\$0.00	\$0.00

## **Activity Description:**

Vermillion County is applying on behalf of the St. Bernice Water Corporation, a rural non-profit water utility company, serving persons living in Helt Township in Vermillion County. The current system now serves nearly three times as many households than it was designed to handle. The project includes constructing a 100,000 gallon elevated storage tank, replacing and upgranding the booster pump and installing three new water mains. These improvements will contribute of the long-term economic recovery of this disaster affected community.

#### **Location Description:**

St. Bernice Water Corporation PO Box 242 St. Bernice, IN 47875

## **Activity Progress Narrative:**

Phase 1 work is complete. Phase II, through modification approved by OCRA in the quarter, has just started.

	This Report Period	Cumulative Actual Total / Expected		
	Total	Total		
# of Public Facilities	0	0/1		



Activity Locations					
Address	City	County	State	Zip	Status / Accept
			Indiana	-	Not Validated / N
Other Funding Sources Budgete No Other Match Funding Sources I					
Other Funding Sources					Amount
No Other Funding Sources Found					
Total Other Funding Sources					



# DR2-WW-09-083A administration

A other Status		
•		
Project Title:		
Brown County		
Projected End Date:		
10/31/2012		
Completed Activity Actual End Date:		
Responsible Organization:		
Brown County		
Apr 1 thru Jun 30, 2012	To Date	
N/A	\$28,700.00	
\$0.00	\$28,700.00	
\$0.00	\$28,700.00	
\$0.00	\$28,700.00	
\$0.00	\$28,700.00	
\$0.00	\$0.00	
\$0.00	\$0.00	
\$0.00	\$28,700.00	
\$0.00	\$28,700.00	
\$0.00	\$0.00	
	Brown County Projected End Date: 10/31/2012 Completed Activity Actual I Responsible Organization: Brown County Apr 1 thru Jun 30, 2012 N/A \$0.00	

#### **Activity Description:**

local administration of a drinking water improvement project

#### **Location Description:**

6321 S. East Street Indianapolis, IN

- Brown County 9746-1,2,3
- 9747-1,2,3,4
- 9749-1,2,3
- Morgan County 5106-5,6
- Johnson County 6114-3
- Monroe County 1402-2

#### **Activity Progress Narrative:**

Grant administration is ongoing.

## **Accomplishments Performance Measures**

#### No Accomplishments Performance Measures found.



Activity Locations					
Address	City	County	State	Zip	Status / Accept
			Indiana	-	Not Validated / N
Other Funding Sources Budg No Other Match Funding Source					
Other Funding Sources					Amount
No Other Funding Sources Found					
Total Other Funding Sources					



Activitiy (	Category:
-------------	-----------

#### Construction/reconstruction of water/sewer lines or systems

**Project Number:** 

DR2-09-083

#### **Projected Start Date:**

03/09/2010

#### Benefit Type: Area ( )

#### National Objective: Low/Mod

Activity S	Status:
Under Way	/

Project Title: Brown County

# Projected End Date:

10/31/2012

#### Completed Activity Actual End Date:

#### **Responsible Organization:**

Brown County

Overall	Apr 1 thru Jun 30, 2012	To Date
Total Projected Budget from All Sources	N/A	\$999,300.00
Total Budget	\$0.00	\$999,300.00
Total Obligated	\$0.00	\$999,300.00
Total Funds Drawdown	\$54,116.00	\$999,300.00
Program Funds Drawdown	\$54,116.00	\$999,300.00
Program Income Drawdown	\$0.00	\$0.00
Program Income Received	\$0.00	\$0.00
Total Funds Expended	\$54,116.00	\$999,300.00
Brown County	\$54,116.00	\$999,300.00
Match Contributed	\$0.00	\$0.00

# **Activity Description:**

The Brown County commissioners are applying on behalf of the Brown County Water Utility, Inc for a waterworks improvement project. Brown County Water (BWC) is in need of additional groundwater supply and water storage and treatment capacity that meets the operating guidelines issued by the Indiana Department of Environmental Management. The proposed project consists of the addition of two water supply wells, construction of a 2,000 gpm water treatment plant (WTP), a 12&rdquo main connecting the new wells to the new WTP and the construction of a 1,000,000 gallon clear well for additional water storage at the WTP. These improvements are necessary for the long-term economic recovery of the disaster-affected area.

# **Location Description:**

Souther Brown County at the current water treatment plant on Mahalasville Road PO Box 134 Helmsburg, IN 47435

- Brown County 9746-1,2,3
- 9747-1,2,3
- 9748-1,2,3,4
- 9749-1,2,3
- Morgan County 5106-5,6
- Johnson County 6114-3
- Monroe County 1402-2

## Activity Progress Narrative:

Construction is complete. Monitoring has been conducted.



# **Accomplishments Performance Measures**

	This Report Period	<b>Cumulative Actual Total / Expected</b>
	Total	Total
# of Public Facilities	0	0/1

# **Beneficiaries Performance Measures**

No Beneficiaries Performance Measures found.

## **Activity Locations**

No Activity Locations found.

# **Other Funding Sources Budgeted - Detail**

# No Other Match Funding Sources Found

#### **Other Funding Sources**

No Other Funding Sources Found Total Other Funding Sources



# DR2-WW-09-085A local administration

Activitiy Category:	Activity Status:	
Administration	Under Way	
Project Number:	Project Title:	
DR2-09-085	Washington, City of	
Projected Start Date:	Projected End Date:	
03/24/2010	10/31/2012	
Benefit Type:	Completed Activity Actual	End Date:
National Objective:	Responsible Organization:	
Low/Mod	City of Washington	
Overall	Apr 1 thru Jun 30, 2012	To Date
Total Projected Budget from All Sources	N/A	\$138,000.00
Total Budget	\$0.00	\$138,000.00
Total Obligated	\$0.00	\$138,000.00
Total Funds Drawdown	\$0.00	\$137,625.00
Program Funds Drawdown	\$0.00	\$137,625.00
Program Income Drawdown	\$0.00	\$0.00
Program Income Received	\$0.00	\$0.00
Program Income Received Total Funds Expended	\$0.00 \$0.00	\$0.00 \$137,625.00
•	• • • •	

#### **Activity Description:**

Local administration of a sewer infrastructure improvement project

#### **Location Description:**

200 Harned Avenue Washington, IN 47501 Census tract/block numbers

- 9547-1,2,3,4
- 9549-1,2,3,4
- 9544-2,3
- 9548-1,2,3,4
- 9546-1,2,3

#### **Activity Progress Narrative:**

Grant administration is ongoing.

# **Accomplishments Performance Measures**

#### No Accomplishments Performance Measures found.



Activity Locations					
Address	City	County	State	Zip	Status / Accept
			Indiana	-	Not Validated / N
Other Funding Sources Budg No Other Match Funding Source					
Other Funding Sources					Amount
No Other Funding Sources Found					
Total Other Funding Sources					



DR2-WW-09-085B sewer system improvements

#### Activitiy Category:

Construction/reconstruction of water/sewer lines or systems

**Project Number:** 

DR2-09-085

**Projected Start Date:** 

03/24/2010

Benefit Type: Area ( )

#### National Objective: Low/Mod

Activity Status: Under Way Project Title: Washington, City of Projected End Date: 10/31/2012 Completed Activity Actual End Date:

#### **Responsible Organization:**

City of Washington

Overall	Apr 1 thru Jun 30, 2012	To Date
Total Projected Budget from All Sources	N/A	\$8,862,000.00
Total Budget	\$0.00	\$8,862,000.00
Total Obligated	\$0.00	\$8,862,000.00
Total Funds Drawdown	\$111,751.59	\$8,854,896.42
Program Funds Drawdown	\$111,751.59	\$8,854,896.42
Program Income Drawdown	\$0.00	\$0.00
Program Income Received	\$0.00	\$0.00
Total Funds Expended	\$111,751.59	\$8,854,896.42
City of Washington	\$111,751.59	\$8,854,896.42
Match Contributed	\$0.00	\$0.00

## **Activity Description:**

The City of Washington will use Disaster Recovery grant funds for a combined sewer overflow (CSO) project that has been mandated by an agreed order from IDEM. The proposed project includes the construction of a vortex type grit removal unit at the WWTP. The new wet-weather facility will include a 3.9 MG storage tank with submersible type pump station and automatic flushing gates, and a constructed wetland with fine screening and a UV disinfection system. Modifications will be made to the existing headworks diversion structure. The proposed work also includes the installation of a CSO pump station to convey flow from this CSO to the storage tank. Conveyance piping includes two 84-inch wetland influent pipes, a 36 inch pipe and construction of a wetland treatment facility. These wastewater system improvements are vital to the long-term economic recovery of the disaster-affected area.

## **Location Description:**

200 Harnrd Ave Washington, IN census tracs/block groups

- 9547-1,2,3,4
- 9549-1,2,3,4
- 9544-2,3
- 9548-1,2,3,4
- 9546-1,2,3

#### **Activity Progress Narrative:**

Porject is complete. Closeout documents submitted. Awaiting monitoring.



## **Accomplishments Performance Measures**

No Accomplishments Performance Measures found.

**Beneficiaries Performance Measures** No Beneficiaries Performance Measures found.

Activity Locations No Activity Locations found.

# **Other Funding Sources Budgeted - Detail**

## No Other Match Funding Sources Found

**Other Funding Sources** 

No Other Funding Sources Found Total Other Funding Sources



# DR2-WW-09-086A administration

Activitiy Category:	Activity Status:	
Administration	Under Way	
Project Number:	Project Title:	
DR2-09-086	Spencer County	
Projected Start Date:	Projected End Date:	
04/09/2010	10/31/2012	
Benefit Type: ()	Completed Activity Actual En	d Date:
National Objective:	Responsible Organization:	
N/A	Spencer County Commissioners	
Overall	Apr 1 thru Jun 30, 2012	To Date
Overall Total Projected Budget from All Sources	<b>Apr 1 thru Jun 30, 2012</b> N/A	<b>To Date</b> \$138,000.00
Total Projected Budget from All Sources	N/A	\$138,000.00
Total Projected Budget from All Sources Total Budget	N/A \$0.00	\$138,000.00 \$138,000.00
Total Projected Budget from All Sources Total Budget Total Obligated	N/A \$0.00 \$0.00	\$138,000.00 \$138,000.00 \$138,000.00
Total Projected Budget from All Sources Total Budget Total Obligated Total Funds Drawdown	N/A \$0.00 \$0.00 \$0.00	\$138,000.00 \$138,000.00 \$138,000.00 \$134,000.00
Total Projected Budget from All Sources Total Budget Total Obligated Total Funds Drawdown Program Funds Drawdown	N/A \$0.00 \$0.00 \$0.00 \$0.00	\$138,000.00 \$138,000.00 \$138,000.00 \$134,000.00 \$134,000.00
Total Projected Budget from All Sources Total Budget Total Obligated Total Funds Drawdown Program Funds Drawdown Program Income Drawdown	N/A \$0.00 \$0.00 \$0.00 \$0.00 \$0.00	\$138,000.00 \$138,000.00 \$138,000.00 \$134,000.00 \$134,000.00 \$0.00
Total Projected Budget from All Sources Total Budget Total Obligated Total Funds Drawdown Program Funds Drawdown Program Income Drawdown Program Income Received	N/A \$0.00 \$0.00 \$0.00 \$0.00 \$0.00 \$0.00	\$138,000.00 \$138,000.00 \$138,000.00 \$134,000.00 \$134,000.00 \$0.00 \$0.00

#### **Activity Description:**

local administration of wastewater collection system project.

#### **Location Description:**

Courthouse 200 Main Street, Rm. 6 Rockport, IN 47635

#### **Activity Progress Narrative:**

Grant administration is ongoing.

## **Accomplishments Performance Measures**

No Accomplishments Performance Measures found.

# **Beneficiaries Performance Measures**



Activity Locations					
Address	City	County	State	Zip	Status / Accept
			Indiana	-	Not Validated / N
Other Funding Sources Budge No Other Match Funding Sources					
Other Funding Sources					Amount
No Other Funding Sources Found					
Total Other Funding Sources					



DR2-WW-09-086B wastewater collection system

#### Activitiy Category:

Construction/reconstruction of water/sewer lines or systems

Project Number:

DR2-09-086

**Projected Start Date:** 

04/09/2010

Benefit Type: Area ( )

#### National Objective: Low/Mod

Activity Status: Under Way Project Title: Spencer County

Projected End Date:

10/31/2012

**Completed Activity Actual End Date:** 

#### **Responsible Organization:**

Spencer County Commissioners

Overall Total Projected Budget from All Sources	<b>Apr 1 thru Jun 30, 2012</b> N/A	<b>To Date</b> \$9,009,000.00
Total Budget	\$0.00	\$9,009,000.00
Total Obligated Total Funds Drawdown	\$0.00 \$24,686.27	\$9,009,000.00 \$8,746,474.97
Program Funds Drawdown Program Income Drawdown	\$24,686.27 \$0.00	\$8,746,474.97 \$0.00
Program Income Received	\$0.00	\$0.00 \$0.00
Total Funds Expended	\$24,686.27	\$8,746,474.97 \$8,746,474,97
Spencer County Commissioners Match Contributed	\$24,686.27 \$0.00	\$8,746,474.97 \$0.00

## **Activity Description:**

The Spencer County Commissioners, on behalf of the Luce Township Regional Sewer District, are applying for a Disaster Recovery grant to construct a new sanitary sewer collection system. The collection system includes the installation of approximately 159,700 feet of sewer lines, 560 grinder pumps, five lift stations and about 86,300 feet of force main. The sewer district will collect wastewater from Richland, Hatfield, Sandridge, Eureka, French Island Boat Club and areas in between. This new system will address failing septic systems in the service area. These improvements will contribute to the long-term economic recovery of this disaster affected area.

## **Location Description:**

various locations in the Luce Township Regional Sewer District including Richland, Hatfield, Sandridge, Eureka, French Island Boat Club and areas in between.

## **Activity Progress Narrative:**

The project is currently 97% complete. Employee interviews are being conducted on a regular basis. Scheduled for substantial competition by July 2012.

# **Accomplishments Performance Measures**

	This Report Period	<b>Cumulative Actual Total / Expected</b>
	Total	Total
# of Linear feet of Public Improvement	0	0/246000



No Beneficiaries Performance Measures found.

# **Activity Locations**

No Activity Locations found.

# **Other Funding Sources Budgeted - Detail**

# No Other Match Funding Sources Found

Other Funding Sources No Other Funding Sources Found Total Other Funding Sources



Activitiy Category:	Activity Status:	
Administration	Completed	
Project Number:	Project Title:	
DR2-09-088	Town of St. Leon	
Projected Start Date:	Projected End Date:	
05/12/2010	12/31/2011	
Benefit Type: ( )	Completed Activity Actual E	nd Date:
National Objective:	Responsible Organization:	
N/A	St. Leon, Town of	
Overall	Apr 1 thru Jun 30, 2012	To Date
Overall Total Projected Budget from All Sources	<b>Apr 1 thru Jun 30, 2012</b> N/A	<b>To Date</b> \$20,250.00
Total Projected Budget from All Sources Total Budget Total Obligated	N/A \$0.00 \$0.00	\$20,250.00
Total Projected Budget from All Sources Total Budget	N/A \$0.00	\$20,250.00 \$20,250.00
Total Projected Budget from All Sources Total Budget Total Obligated	N/A \$0.00 \$0.00	\$20,250.00 \$20,250.00 \$20,250.00
Total Projected Budget from All Sources Total Budget Total Obligated Total Funds Drawdown	N/A \$0.00 \$0.00 \$0.00	\$20,250.00 \$20,250.00 \$20,250.00 \$20,250.00
Total Projected Budget from All Sources Total Budget Total Obligated Total Funds Drawdown Program Funds Drawdown	N/A \$0.00 \$0.00 \$0.00 \$0.00	\$20,250.00 \$20,250.00 \$20,250.00 \$20,250.00 \$20,250.00
Total Projected Budget from All Sources Total Budget Total Obligated Total Funds Drawdown Program Funds Drawdown Program Income Drawdown	N/A \$0.00 \$0.00 \$0.00 \$0.00 \$0.00	\$20,250.00 \$20,250.00 \$20,250.00 \$20,250.00 \$20,250.00 \$0.00
Total Projected Budget from All Sources Total Budget Total Obligated Total Funds Drawdown Program Funds Drawdown Program Income Drawdown Program Income Received	N/A \$0.00 \$0.00 \$0.00 \$0.00 \$0.00 \$0.00	\$20,250.00 \$20,250.00 \$20,250.00 \$20,250.00 \$20,250.00 \$0.00 \$0.00

#### **Activity Description:**

Grant funds will be used to increase capacity of the wastewater treatment plant that will soon be close to 90%. New technology and controls are also needed to replace old aged controls.

#### **Location Description:**

7282 Church Lane West Harrison, IN 47060

#### **Activity Progress Narrative:**

Activity complete. Activity has been closed and monitored for compliance.

### **Accomplishments Performance Measures**

No Accomplishments Performance Measures found.

## **Beneficiaries Performance Measures**



# **Other Funding Sources Budgeted - Detail**

# No Other Match Funding Sources Found

#### **Other Funding Sources**

No Other Funding Sources Found Total Other Funding Sources



#### Activitiy Category:

Construction/reconstruction of water/sewer lines or systems

**Project Number:** 

DR2-09-088

**Projected Start Date:** 

05/12/2010

Benefit Type: Area ( )

#### National Objective: Low/Mod

Activity Status:
Completed
Project Title:
Town of St. Leon
Projected End Date:
12/31/2011
Completed Activity Actual End Date:

#### **Responsible Organization:**

St. Leon, Town of

Overall	Apr 1 thru Jun 30, 2012	To Date
Total Projected Budget from All Sources	N/A	\$695,000.00
Total Budget	\$0.00	\$695,000.00
Total Obligated	\$0.00	\$695,000.00
Total Funds Drawdown	\$0.00	\$695,000.00
Program Funds Drawdown	\$0.00	\$695,000.00
Program Income Drawdown	\$0.00	\$0.00
Program Income Received	\$0.00	\$0.00
Total Funds Expended	\$0.00	\$695,000.00
St. Leon, Town of	\$0.00	\$695,000.00
Match Contributed	\$0.00	\$0.00

## **Activity Description:**

Improve WWTP to increase capacity and replace old and aging technology. The need for additional capacity is urgent due to a growing population around the St. Leon area, the danger of excluding new business development because of capacity constraints and the need to add additional customers due to failing septic systems. Improvements to the system will contribute to the long-term economic recovery of the disaster affected community.

## **Location Description:**

7282 Church Lane West Harrision, IN 47060

#### **Activity Progress Narrative:**

Activity complete. Activity is closed and has been monitored for compliance.

## **Accomplishments Performance Measures**

	This Report Period	Cumulative Actual Total / Expected
	Total	Total
# of Public Facilities	2558	2558/1



No Beneficiaries Performance Measures found.

# **Activity Locations**

No Activity Locations found.

## **Other Funding Sources Budgeted - Detail**

No Other Match Funding Sources Found

Other Funding Sources No Other Funding Sources Found Total Other Funding Sources





# DR2-WW-09-089A Administration

Activitiy Category:	Activity Status:	
Administration	Under Way	
Project Number:	Project Title:	
DR2-09-089	Brazil, City of	
Projected Start Date:	Projected End Date:	
05/13/2010	12/31/2011	
Benefit Type:	Completed Activity Actual End Date:	
National Objective:	Responsible Organization:	
N/A	Brazil, City of	
Overall	Apr 1 thru Jun 30, 2012	To Date
Overall Total Projected Budget from All Sources	<b>Apr 1 thru Jun 30, 2012</b> N/A	<b>To Date</b> \$45,000.00
•••••	· · · · · · · · · · · · · · · · · · ·	
Total Projected Budget from All Sources	N/A	\$45,000.00
Total Projected Budget from All Sources Total Budget	N/A \$0.00	\$45,000.00 \$45,000.00
Total Projected Budget from All Sources Total Budget Total Obligated	N/A \$0.00 \$0.00	\$45,000.00 \$45,000.00 \$45,000.00
Total Projected Budget from All Sources Total Budget Total Obligated Total Funds Drawdown	N/A \$0.00 \$0.00 \$0.00	\$45,000.00 \$45,000.00 \$45,000.00 \$45,000.00
Total Projected Budget from All Sources Total Budget Total Obligated Total Funds Drawdown Program Funds Drawdown	N/A \$0.00 \$0.00 \$0.00 \$0.00	\$45,000.00 \$45,000.00 \$45,000.00 \$45,000.00 \$45,000.00
Total Projected Budget from All Sources Total Budget Total Obligated Total Funds Drawdown Program Funds Drawdown Program Income Drawdown	N/A \$0.00 \$0.00 \$0.00 \$0.00 \$0.00	\$45,000.00 \$45,000.00 \$45,000.00 \$45,000.00 \$45,000.00 \$0.00
Total Projected Budget from All Sources Total Budget Total Obligated Total Funds Drawdown Program Funds Drawdown Program Income Drawdown Program Income Received	N/A \$0.00 \$0.00 \$0.00 \$0.00 \$0.00 \$0.00	\$45,000.00 \$45,000.00 \$45,000.00 \$45,000.00 \$45,000.00 \$0.00 \$0.00

#### **Activity Description:**

Local Admin for project

## **Location Description:**

203 E National Avenue Brazil, IN 47834

#### **Activity Progress Narrative:**

Grantee did not submit a report for this quarter. They are considered non-compliant by our office and will not receive futher draws until a report is submitted.

## **Accomplishments Performance Measures**

No Accomplishments Performance Measures found.

## **Beneficiaries Performance Measures**



Activity Locations					
Address	City	County	State	Zip	Status / Accept
			Indiana	-	Not Validated / N
Other Funding Sources Budgete No Other Match Funding Sources F					
Other Funding Sources					Amount
No Other Funding Sources Found					
Total Other Funding Sources					



#### **Activitiy Category:**

Construction/reconstruction of water/sewer lines or systems

**Project Number:** 

DR2-09-089

**Projected Start Date:** 

05/13/2010

Overall

**Benefit Type:** Area ()

#### National Objective: Low/Mod

Brazil, City of	
Projected End Date:	
12/31/2011	
Completed Activity Actual E	ind Date:
Responsible Organization:	
Brazil, City of	
Apr 1 thru Jun 30, 2012	To Dat

**Activity Status:** 

Under Way

**Project Title:** 

Overall	April unu Juli 30, 2012	TO Date
Total Projected Budget from All Sources	N/A	\$2,177,872.00
Total Budget	\$0.00	\$2,177,872.00
Total Obligated	\$0.00	\$2,177,872.00
Total Funds Drawdown	\$2,536.10	\$2,177,872.00
Program Funds Drawdown	\$2,536.10	\$2,177,872.00
Program Income Drawdown	\$0.00	\$0.00
Program Income Received	\$0.00	\$0.00
Total Funds Expended	\$2,536.10	\$2,177,872.00
Brazil, City of	\$2,536.10	\$2,177,872.00
Match Contributed	\$0.00	\$0.00
Match Contributed	\$0.00	\$0.00

## **Activity Description:**

Grant funds will be used to make improvements to the water utility of the city. The improvements will include a new ground well, an elevated storage tank, a booster station, water meters and hydrants, and installation of remote monitoring equipment. These improvements will contribute to the long-term economic recovery of this disaster affected community.

## **Location Description:**

Various locations through out the city: water tank west of Brazil at Craig Park, new storage tank at intersection os I-70/SR59, water booster half wat between Brazil and US70/SR59 intersections, water lines along White Roack Road, Posey, Mechanic, McGuire, Knight Streets and Chicago Avenue, Murphy Avenue and US 40.

## **Activity Progress Narrative:**

Grantee did not submit a report for this quarter. They are considered non-compliant by our office and will not receive futher draws until a report is submitted.

# **Accomplishments Performance Measures**

No Accomplishments Performance Measures found.

To Date



No Beneficiaries Performance Measures found.

# **Activity Locations**

No Activity Locations found.

## **Other Funding Sources Budgeted - Detail**

No Other Match Funding Sources Found

#### Other Funding Sources No Other Funding Sources Found Total Other Funding Sources





# DR2-WW-09-090A Local Admin

Activitiy Category:	Activity Status:	
Administration	Under Way	
Project Number:	Project Title:	
DR2-09-090	Mooresville, Town of	
Projected Start Date:	Projected End Date:	
05/13/2010	12/31/2011	
Benefit Type:	Completed Activity Actual End Date:	
()		
National Objective:	Responsible Organization:	
N/A	Mooresville, Town of	
Overall	Apr 1 thru Jun 30, 2012	To Date
Overall Total Projected Budget from All Sources	<b>Apr 1 thru Jun 30, 2012</b> N/A	<b>To Date</b> \$21,000.00
Total Projected Budget from All Sources	N/A	\$21,000.00
Total Projected Budget from All Sources Total Budget	N/A \$0.00	\$21,000.00 \$21,000.00
Total Projected Budget from All Sources Total Budget Total Obligated	N/A \$0.00 \$0.00	\$21,000.00 \$21,000.00 \$21,000.00
Total Projected Budget from All Sources Total Budget Total Obligated Total Funds Drawdown	N/A \$0.00 \$0.00 \$1,080.00	\$21,000.00 \$21,000.00 \$21,000.00 \$17,940.00
Total Projected Budget from All Sources Total Budget Total Obligated Total Funds Drawdown Program Funds Drawdown	N/A \$0.00 \$0.00 \$1,080.00 \$1,080.00	\$21,000.00 \$21,000.00 \$21,000.00 \$17,940.00 \$17,940.00
Total Projected Budget from All Sources Total Budget Total Obligated Total Funds Drawdown Program Funds Drawdown Program Income Drawdown	N/A \$0.00 \$0.00 \$1,080.00 \$1,080.00 \$0.00	\$21,000.00 \$21,000.00 \$21,000.00 \$17,940.00 \$17,940.00 \$0.00
Total Projected Budget from All Sources Total Budget Total Obligated Total Funds Drawdown Program Funds Drawdown Program Income Drawdown Program Income Received	N/A \$0.00 \$0.00 \$1,080.00 \$1,080.00 \$0.00 \$0.00	\$21,000.00 \$21,000.00 \$21,000.00 \$17,940.00 \$17,940.00 \$0.00 \$0.00

#### **Activity Description:**

Local Admin for project

#### **Location Description:**

4 East Harrison Street Mooresville, IN 46158

#### **Activity Progress Narrative:**

Grant administration is ongoing.

## **Accomplishments Performance Measures**

#### No Accomplishments Performance Measures found.

#### **Beneficiaries Performance Measures**



# **Other Funding Sources Budgeted - Detail**

# No Other Match Funding Sources Found

#### **Other Funding Sources**

No Other Funding Sources Found Total Other Funding Sources



DR2-WW-09-090B Sewer plant

#### **Activitiy Category:**

Construction/reconstruction of water/sewer lines or systems

**Project Number:** 

DR2-09-090

**Projected Start Date:** 

05/13/2010

Benefit Type: Area ( )

#### National Objective: Low/Mod

Activity Status: Under Way Project Title: Mooresville, Town of Projected End Date: 12/31/2011 Completed Activity Actual End Date:

#### **Responsible Organization:**

Mooresville, Town of

Overall	Apr 1 thru Jun 30, 2012	To Date
Total Projected Budget from All Sources	N/A	\$5,979,000.00
Total Budget	\$0.00	\$5,979,000.00
Total Obligated	\$0.00	\$5,979,000.00
Total Funds Drawdown	\$959,445.90	\$4,991,104.96
Program Funds Drawdown	\$959,445.90	\$4,991,104.96
Program Income Drawdown	\$0.00	\$0.00
Program Income Received	\$0.00	\$0.00
Total Funds Expended	\$959,445.90	\$4,991,104.96
Mooresville, Town of	\$959,445.90	\$4,991,104.96
Match Contributed	\$0.00	\$0.00

## **Activity Description:**

The Mooresville project funds will go towards enhancing the wastewater treatment plant capacity and making much needed improvements. This includes replacing existing raw sewage pumps with larger ones, connecting stub-heard pipe to screen channel, installing a 3.5 MGD vertical loop reactor, constructing a flow split structure, constructing two additional secondary clarifiers, constructing a new sludge pump station, converting existing sludge thickening tank to a sludge holding tank, constructing a new Blower Building, upgrading electrical services, and widening/extending/paving current plant drive. The wastewater treatment plant improvements are necessary to the long-term economic recovery of the disaster-affected area.

#### **Location Description:**

Various locations through out town

## **Activity Progress Narrative:**

Received a time extension to December 31, 2012. Construction is approximately 81% completed.

## **Accomplishments Performance Measures**

	This Report Period	Cumulative Actual Total / Expected
	Total	Total
# of Public Facilities	0	0/1



No Beneficiaries Performance Measures found.

## **Activity Locations**

No Activity Locations found.

# **Other Funding Sources Budgeted - Detail**

# No Other Match Funding Sources Found

Other Funding Sources No Other Funding Sources Found Total Other Funding Sources



DR2-WW-09-091A

**Activity Status:** 

Under Way

12/31/2012

**Project Title:** 

Oolitic, Town of

**Projected End Date:** 

**Responsible Organization:** 

**Completed Activity Actual End Date:** 

wastewater

#### Activitiy Category:

Construction/reconstruction of water/sewer lines or systems

**Project Number:** 

DR2-09-091

**Projected Start Date:** 

06/17/2010

Benefit Type: Area ( )

#### National Objective: Low/Mod

Low/Mod	Oolitic	
Overall	Apr 1 thru Jun 30, 2012	To Date
Total Projected Budget from All Sources	N/A	\$877,100.00
Total Budget	\$0.00	\$877,100.00
Total Obligated	\$0.00	\$877,100.00
Total Funds Drawdown	\$22,106.06	\$877,100.00
Program Funds Drawdown	\$22,106.06	\$877,100.00
Program Income Drawdown	\$0.00	\$0.00
Program Income Received	\$0.00	\$0.00
Total Funds Expended	\$22,106.06	\$877,100.00
Oolitic	\$22,106.06	\$877,100.00
Match Contributed	\$0.00	\$0.00

## **Activity Description:**

The Town of Oolitic will use grant funds to expand the capacity of the current wastewater treatment plant from 180,000 gpd to 350,000 gpd with an increased peak capacity from 360,000 gpd to 710,000 gpd. The main pump station will also be rehabilitated as well as 2,805 linear feet of piping will be replaced. These improvements will contribute to the long-term economic recovery of this disaster affected town.

## **Location Description:**

109 Main Street Oolitic, Indiana 47451 at wastewater treatment site and various locations (lines) in the town

#### **Activity Progress Narrative:**

All construction complete. Awaiting monitoring.

# **Accomplishments Performance Measures**

	This Report Period	<b>Cumulative Actual Total / Expected</b>
	Total	Total
# of Public Facilities	0	0/1
# of Linear feet of Public Improvement	0	0/2805



No Beneficiaries Performance Measures found.

## **Activity Locations**

No Activity Locations found.

# **Other Funding Sources Budgeted - Detail**

# No Other Match Funding Sources Found

Other Funding Sources No Other Funding Sources Found Total Other Funding Sources



# DR2-WW-09-091B administration

Activitiy Category:	Activity Status:	
Administration	Under Way	
Project Number:	Project Title:	
DR2-09-091	Oolitic, Town of	
Projected Start Date:	Projected End Date:	
06/17/2010	12/31/2012	
Benefit Type: ()	Completed Activity Actual I	End Date:
National Objective:	Responsible Organization:	
N/A	Oolitic	
Overall	Apr 1 thru Jun 30, 2012	To Date
Overall Total Projected Budget from All Sources	<b>Apr 1 thru Jun 30, 2012</b> N/A	<b>To Date</b> \$24,802.00
Total Projected Budget from All Sources	N/A	\$24,802.00
Total Projected Budget from All Sources Total Budget	N/A \$0.00	\$24,802.00 \$24,802.00
Total Projected Budget from All Sources Total Budget Total Obligated	N/A \$0.00 \$0.00	\$24,802.00 \$24,802.00 \$24,802.00
Total Projected Budget from All Sources Total Budget Total Obligated Total Funds Drawdown	N/A \$0.00 \$0.00 \$0.00	\$24,802.00 \$24,802.00 \$24,802.00 \$24,802.00
Total Projected Budget from All Sources Total Budget Total Obligated Total Funds Drawdown Program Funds Drawdown	N/A \$0.00 \$0.00 \$0.00 \$0.00	\$24,802.00 \$24,802.00 \$24,802.00 \$24,802.00 \$24,802.00
Total Projected Budget from All Sources Total Budget Total Obligated Total Funds Drawdown Program Funds Drawdown Program Income Drawdown	N/A \$0.00 \$0.00 \$0.00 \$0.00 \$0.00	\$24,802.00 \$24,802.00 \$24,802.00 \$24,802.00 \$24,802.00 \$24,802.00 \$0.00
Total Projected Budget from All Sources Total Budget Total Obligated Total Funds Drawdown Program Funds Drawdown Program Income Drawdown Program Income Received	N/A \$0.00 \$0.00 \$0.00 \$0.00 \$0.00 \$0.00 \$0.00	\$24,802.00 \$24,802.00 \$24,802.00 \$24,802.00 \$24,802.00 \$0.00 \$0.00

#### **Activity Description:**

Local administration of a wastewater treatment system project.

#### **Location Description:**

109 Main Street Oolitic, Indiana 47451

#### **Activity Progress Narrative:**

Grant administration is ongoing.

## **Accomplishments Performance Measures**

#### No Accomplishments Performance Measures found.

#### **Beneficiaries Performance Measures**



Activity Locations					
Address	City	County	State	Zip	Status / Accept
			Indiana	-	Not Validated / N
Other Funding Sources Budgete No Other Match Funding Sources F					
Other Funding Sources					Amount
No Other Funding Sources Found					
Total Other Funding Sources					



# DR2-WW-09-092A administration

Activitiy Category:	Activity Status:	
Administration	Under Way	
Project Number:	Project Title:	
DR2-09-092	Oakland City	
Projected Start Date:	Projected End Date:	
06/18/2010	12/31/2012	
Benefit Type:	Completed Activity Actual E	nd Date:
()		
National Objective:	Responsible Organization:	
N/A	Oakland City	
Overall	Apr 1 thru Jun 30, 2012	To Date
Total Projected Budget from All Sources	N/A	\$68,200.00
Total Budget	\$0.00	\$68,200.00
Total Obligated	\$0.00	\$68,200.00
Total Funds Drawdown	\$0.00	\$68,200.00
Program Funds Drawdown	\$0.00	\$68,200.00
Program Income Drawdown	\$0.00	\$0.00
Program Income Received	\$0.00	\$0.00
Total Funds Expended	\$0.00	\$68,200.00
Oakland City	\$0.00	\$68,200.00

#### **Activity Description:**

local administration of a wastewater system rehabilitation project

#### **Location Description:**

210 East Washington Street Oakland City, Indiana 47660

#### **Activity Progress Narrative:**

Grant administration is ongoing.

## **Accomplishments Performance Measures**

#### No Accomplishments Performance Measures found.

#### **Beneficiaries Performance Measures**



Activity Locations					
Address	City	County	State	Zip	Status / Accept
			Indiana	-	Not Validated / N
Other Funding Sources Budgete No Other Match Funding Sources F					
Other Funding Sources					Amount
No Other Funding Sources Found					
Total Other Funding Sources					



DR2-WW-09-092B

**Activity Status:** 

**Projected End Date:** 

**Responsible Organization:** 

**Completed Activity Actual End Date:** 

Under Way Project Title:

**Oakland City** 

12/31/2012

**Oakland City** 

wastewater

#### Activitiy Category:

Construction/reconstruction of water/sewer lines or systems

**Project Number:** 

DR2-09-092

**Projected Start Date:** 

06/18/2010

Benefit Type: Area ( )

#### National Objective: Low/Mod

Overall	Apr 1 thru Jun 30, 2012	To Date
Total Projected Budget from All Sources	N/A	\$2,612,800.00
Total Budget	\$0.00	\$2,612,800.00
Total Obligated	\$0.00	\$2,612,800.00
Total Funds Drawdown	\$815,982.87	\$2,322,799.10
Program Funds Drawdown	\$815,982.87	\$2,322,799.10
Program Income Drawdown	\$0.00	\$0.00
Program Income Received	\$0.00	\$0.00
Total Funds Expended	\$815,982.87	\$2,322,799.10
Oakland City	\$815,982.87	\$2,322,799.10
Match Contributed	\$0.00	\$0.00

## **Activity Description:**

Oakland City will use grant funds to rehabilitate their wastewater treatment system. Lift stations will be rehabilitated, manholes will be replaced and the plant will be upgraded to better handle the current flow and prevent inflow and infiltration events. Much of the current system has outlasted its life expectancy and the proposed rehabilitation will allow the plant and collection system to continue to serve the community. These improvements will contribute to the long-term economic recovery of the disaster affected community.

## **Location Description:**

210 East Washington Street Oakland City, Indiana 47660 locations throughout the town and at the treatment plant.

## **Activity Progress Narrative:**

Both divisions of project are substantially complete. Contractors are working through a few punch list items. The engineer anticipates completion date by end of next month, all funds to be drawn down at that time.

# **Accomplishments Performance Measures**

	This Report Period	<b>Cumulative Actual Total / Expected</b>
	Total	Total
# of Public Facilities	0	0/1
# of Linear feet of Public Improvement	0	0/36620



No Beneficiaries Performance Measures found.

# **Activity Locations**

No Activity Locations found.

# **Other Funding Sources Budgeted - Detail**

# No Other Match Funding Sources Found

Other Funding Sources No Other Funding Sources Found Total Other Funding Sources



Activitiy Category:	Activity Status:	
Administration	Under Way	
Project Number:	Project Title:	
DR2-09-132	North Vernon	
Projected Start Date:	Projected End Date:	
09/01/2010	03/31/2012	
Benefit Type: ()	Completed Activity Actual I	End Date:
National Objective:	Responsible Organization:	
N/A	City of North Vernon	
Overall	Apr 1 thru Jun 30, 2012	To Date
Total Projected Budget from All Sources	N/A	\$58,000.00
Total Budget	\$0.00	\$58,000.00
Total Obligated	\$0.00	\$58,000.00
Total Funds Drawdown	\$26,750.00	\$55,000.00
Program Funds Drawdown	\$26,750.00	\$55,000.00
Program Income Drawdown		A
	\$0.00	\$0.00
Program Income Received	\$0.00 \$0.00	\$0.00 \$0.00
-	•	<b>T</b>
Program Income Received	\$0.00	\$0.00

#### **Activity Description:**

local administration of a drinking water improvements project

#### **Location Description:**

Administrative Resources Association 3200 Sycamore Ct., 1-A Columbus, Indiana 47203

#### **Activity Progress Narrative:**

Grant administration is ongoing.

## **Accomplishments Performance Measures**

No Accomplishments Performance Measures found.

# **Beneficiaries Performance Measures**



# **Other Funding Sources Budgeted - Detail**

# No Other Match Funding Sources Found

#### **Other Funding Sources**

No Other Funding Sources Found Total Other Funding Sources





#### Activitiy Category:

Construction/reconstruction of water/sewer lines or systems

**Project Number:** 

DR2-09-132

**Projected Start Date:** 

09/01/2010

Benefit Type: Area ( )

#### National Objective: Low/Mod

Activity Status: Under Way Project Title: North Vernon Projected End Date: 03/31/2012 Completed Activity Actual End Date:

#### **Responsible Organization:**

North Vernon, City of

Overall	Apr 1 thru Jun 30, 2012	To Date
Total Projected Budget from All Sources	N/A	\$2,286,253.00
Total Budget	\$0.00	\$2,286,253.00
Total Obligated	\$0.00	\$2,286,253.00
Total Funds Drawdown	\$382,245.87	\$382,245.87
Program Funds Drawdown	\$382,245.87	\$382,245.87
Program Income Drawdown	\$0.00	\$0.00
Program Income Received	\$0.00	\$0.00
Total Funds Expended	\$382,245.87	\$382,245.87
North Vernon, City of	\$382,245.87	\$382,245.87
Match Contributed	\$0.00	\$0.00

## **Activity Description:**

The City will use grant funds to make improvements to the drinking water system and to come into compliance with drinking water standards. The proposed project is to make improvement s to the distribution system lines that are contributing to the violations of water quality standards. The project includes the replacement of approximately 47,420 feet of existing four inch water mains with new eight inch water lines and the associated valve and hydrants. These improvements will contribute to the long-term economic recovery of the disaster affected community.

## **Location Description:**

City of North Vernon, Indiana Tract/Block groups: 9602/1,2,3; 9603/1,2,3; 9604/1,2,3,4; 9605/1,2,3; 9606/1,2,3,4

## **Activity Progress Narrative:**

Project is on-schedule. Approximately 30% of water mains and 20% of water services have been completed.

# **Accomplishments Performance Measures**

	This Report Period	<b>Cumulative Actual Total / Expected</b>
	Total	Total
# of Linear feet of Public Improvement	0	0/47420



No Beneficiaries Performance Measures found.

## **Activity Locations**

No Activity Locations found.

# **Other Funding Sources Budgeted - Detail**

# No Other Match Funding Sources Found

Other Funding Sources No Other Funding Sources Found Total Other Funding Sources



# DR2-WW-09-133A local administration

Activitiy Category:	Activity Status:	
Administration	Under Way	
Project Number:	Project Title:	
DR2-09-133	Shelburn, Tow of	
Projected Start Date:	Projected End Date:	
09/08/2010	03/31/2012	
Benefit Type: ()	Completed Activity Actual I	End Date:
National Objective:	Responsible Organization:	
N/A	Shelburn, Town of	
Querell	Apr 4 three law 20, 2012	To Date
Overall	Apr 1 thru Jun 30, 2012	TO Date
Overall Total Projected Budget from All Sources	N/A	\$42,000.00
	the second s	
Total Projected Budget from All Sources	N/A	\$42,000.00
Total Projected Budget from All Sources Total Budget	N/A \$0.00	\$42,000.00 \$42,000.00
Total Projected Budget from All Sources Total Budget Total Obligated	N/A \$0.00 \$0.00	\$42,000.00 \$42,000.00 \$42,000.00
Total Projected Budget from All Sources Total Budget Total Obligated Total Funds Drawdown	N/A \$0.00 \$0.00 \$0.00	\$42,000.00 \$42,000.00 \$42,000.00 \$24,500.00
Total Projected Budget from All Sources Total Budget Total Obligated Total Funds Drawdown Program Funds Drawdown	N/A \$0.00 \$0.00 \$0.00 \$0.00	\$42,000.00 \$42,000.00 \$42,000.00 \$24,500.00 \$24,500.00
Total Projected Budget from All Sources Total Budget Total Obligated Total Funds Drawdown Program Funds Drawdown Program Income Drawdown	N/A \$0.00 \$0.00 \$0.00 \$0.00 \$0.00	\$42,000.00 \$42,000.00 \$42,000.00 \$24,500.00 \$24,500.00 \$0.00
Total Projected Budget from All Sources Total Budget Total Obligated Total Funds Drawdown Program Funds Drawdown Program Income Drawdown Program Income Received	N/A \$0.00 \$0.00 \$0.00 \$0.00 \$0.00 \$0.00	\$42,000.00 \$42,000.00 \$42,000.00 \$24,500.00 \$24,500.00 \$0.00 \$0.00

#### **Activity Description:**

local administration of a wastewater system project.

#### **Location Description:**

West Central Indiana Economic Development District 1718 Wabash Ave. Terre Haute, IN 47807

#### **Activity Progress Narrative:**

Grant administration is ongoing.

## **Accomplishments Performance Measures**

No Accomplishments Performance Measures found.

# **Beneficiaries Performance Measures**



Activity Locations					
Address	City	County	State	Zip	Status / Accept
			Indiana	-	Not Validated / N
Other Funding Sources Budgete No Other Match Funding Sources F					
Other Funding Sources					Amount
No Other Funding Sources Found					
Total Other Funding Sources					



DR2-WW-09-133B

**Activity Status:** 

Shelburn, Tow of

Shelburn, Town of

**Projected End Date:** 

**Responsible Organization:** 

**Completed Activity Actual End Date:** 

Under Way Project Title:

03/31/2012

sewer system

#### **Activitiy Category:**

Construction/reconstruction of water/sewer lines or systems

**Project Number:** 

DR2-09-133

**Projected Start Date:** 

09/08/2010

Benefit Type: Area ( )

#### National Objective: Low/Mod

	,	
Overall	Apr 1 thru Jun 30, 2012	To Date
Total Projected Budget from All Sources	N/A	\$3,607,000.00
Total Budget	\$0.00	\$3,607,000.00
Total Obligated	\$0.00	\$3,607,000.00
Total Funds Drawdown	\$454,696.07	\$2,776,630.11
Program Funds Drawdown	\$454,696.07	\$2,776,630.11
Program Income Drawdown	\$0.00	\$0.00
Program Income Received	\$0.00	\$0.00
Total Funds Expended	\$454,696.07	\$2,776,630.11
Shelburn, Town of	\$454,696.07	\$2,776,630.11
Match Contributed	\$0.00	\$0.00

#### **Activity Description:**

The proposed project entails making various improvements to all five lift stations for the community in addition to treatment plant improvements in order to meet the requirement of the IDEM Agreed Order. The project will line approximately 5,000 LF of lines. The treatment plant work will mainly consist of a new effluent flow meter, new feed pumps/chemical feed, valve/pipe replacements, new U/V disinfection unit, rehabilitation of tertiary filter, oxidation ditch, new clarifier system and rehabilitation of the existing clarifier into the new digester system. The improvements will contribute to the overall long term recovery of the community. These water system improvements are necessary for the long-term economic recovery of the disaster-affected area.

#### **Location Description:**

Shelburn, Indiana - various locations throughout the town

#### **Activity Progress Narrative:**

Construction is 100% complete with the final grant closeout paperwork in progress.

### **Accomplishments Performance Measures**

	This Report Period	Cumulative Actual Total / Expected
	Total	Total
# of Public Facilities	0	0/1
# of Linear feet of Public Improvement	0	0/5000



No Beneficiaries Performance Measures found.

### **Activity Locations**

No Activity Locations found.

### **Other Funding Sources Budgeted - Detail**

### No Other Match Funding Sources Found

Other Funding Sources No Other Funding Sources Found Total Other Funding Sources



# DR2-WW-09-134A local administration

Activitiy Category:	Activity Status:	
Administration	Under Way	
Project Number:	Project Title:	
DR2-09-134	Mt. Vernon	
Projected Start Date:	Projected End Date:	
09/09/2010	03/31/2012	
Benefit Type:	Completed Activity Actual	End Date:
National Objective:	<b>Responsible Organization:</b>	
N/A	Mt. Vernon, City of	
Overall	Apr 1 thru Jun 30, 2012	To Date
Total Projected Budget from All Sources	N/A	\$163,000.00
Total Budget	\$0.00	\$163,000.00
Total Obligated	\$0.00	\$163,000.00
Total Funds Drawdown	\$0.00	\$163,000.00
Program Funds Drawdown	\$0.00	\$163,000.00
Program Income Drawdown	\$0.00	\$0.00
Program Income Received	\$0.00	\$0.00
Total Funds Expended	\$0.00	\$163,000.00
Mt. Vernon, City of	\$0.00	\$163,000.00
Match Contributed	\$0.00	\$0.00

#### **Activity Description:**

local administration of a waste water system project

#### **Location Description:**

Economic Development Coalition of SW Indiana 318 Main Street, Suite 400 Evansville, IN 47708

#### **Activity Progress Narrative:**

Grant administration is ongoing.

#### **Accomplishments Performance Measures**

No Accomplishments Performance Measures found.

### **Beneficiaries Performance Measures**



Activity Locations					
Address	City	County	State	Zip	Status / Accept
			Indiana	-	Not Validated / N
Other Funding Sources Budgete No Other Match Funding Sources F					
Other Funding Sources					Amount
No Other Funding Sources Found					
Total Other Funding Sources					



DR2-WW-09-134B

**Activity Status:** 

**Projected End Date:** 

Mt. Vernon, City of

**Responsible Organization:** 

**Completed Activity Actual End Date:** 

Under Way Project Title:

Mt. Vernon

03/31/2012

Sewer system

#### Activitiy Category:

Construction/reconstruction of water/sewer lines or systems

**Project Number:** 

DR2-09-134

**Projected Start Date:** 

09/09/2010

Benefit Type: Area ( )

#### National Objective: Low/Mod

Overall	Apr 1 thru Jun 30, 2012	To Date
Total Projected Budget from All Sources	N/A	\$6,409,000.00
Total Budget	\$0.00	\$6,409,000.00
Total Obligated	\$0.00	\$6,409,000.00
Total Funds Drawdown	\$1,769,800.00	\$5,566,085.00
Program Funds Drawdown	\$1,769,800.00	\$5,566,085.00
Program Income Drawdown	\$0.00	\$0.00
Program Income Received	\$0.00	\$0.00
Total Funds Expended	\$1,769,800.00	\$5,566,085.00
Mt. Vernon, City of	\$1,769,800.00	\$5,566,085.00
Match Contributed	\$0.00	\$0.00

#### **Activity Description:**

The City will use grant funds to rehabilitate parts of the waste water treatment system and for new construction where needed. The project consists of pump station improvements, installing a 36&rdquo diameter force main 4,800&rsquo in length, construction of a 3.5 million gallon storage tank and other system improvements. These improvements will contribute to the long-term economic recovery of the disaster affected community.

#### **Location Description:**

Mt. Vernon 520 Main Street Mt. Vernon, Indiana 47620 405/1; 406/1,2; 407/1,2,3

#### **Activity Progress Narrative:**

Construction 2/3 complete. Potential delay for aeration blower equipment, but working with supplier to recitfy issue. Should be resolved nid-November with a December 2012 substantial completion date.

#### **Accomplishments Performance Measures**

	This Report Period	Cumulative Actual Total / Expected
	Total	Total
# of Public Facilities	0	0/1
# of Linear feet of Public Improvement	0	0/4800



No Beneficiaries Performance Measures found.

### **Activity Locations**

No Activity Locations found.

### **Other Funding Sources Budgeted - Detail**

### No Other Match Funding Sources Found

Other Funding Sources No Other Funding Sources Found Total Other Funding Sources



# DR2-WW-09-135A local administration

Activitiy Category:	Activity Status:	
Administration	Under Way	
Project Number:	Project Title:	
DR2-09-135	Boonville, City of	
Projected Start Date:	Projected End Date:	
09/09/2010	03/31/2012	
Benefit Type: ()	Completed Activity Actual I	End Date:
National Objective:	Responsible Organization:	
N/A	Boonville, City of	
Overall	Apr 1 thru Jun 30, 2012	To Date
Overall Total Projected Budget from All Sources	<b>Apr 1 thru Jun 30, 2012</b> N/A	<b>To Date</b> \$107,187.00
	· · · · · · · · · · · · · · · · · · ·	
Total Projected Budget from All Sources	N/A	\$107,187.00
Total Projected Budget from All Sources Total Budget	N/A \$0.00	\$107,187.00 \$107,187.00
Total Projected Budget from All Sources Total Budget Total Obligated	N/A \$0.00 \$0.00	\$107,187.00 \$107,187.00 \$107,187.00
Total Projected Budget from All Sources Total Budget Total Obligated Total Funds Drawdown	N/A \$0.00 \$0.00 \$4,187.00	\$107,187.00 \$107,187.00 \$107,187.00 \$107,187.00
Total Projected Budget from All Sources Total Budget Total Obligated Total Funds Drawdown Program Funds Drawdown	N/A \$0.00 \$0.00 \$4,187.00 \$4,187.00	\$107,187.00 \$107,187.00 \$107,187.00 \$107,187.00 \$107,187.00
Total Projected Budget from All Sources Total Budget Total Obligated Total Funds Drawdown Program Funds Drawdown Program Income Drawdown	N/A \$0.00 \$0.00 \$4,187.00 \$4,187.00 \$0.00	\$107,187.00 \$107,187.00 \$107,187.00 \$107,187.00 \$107,187.00 \$0.00
Total Projected Budget from All Sources Total Budget Total Obligated Total Funds Drawdown Program Funds Drawdown Program Income Drawdown Program Income Received	N/A \$0.00 \$0.00 \$4,187.00 \$4,187.00 \$0.00 \$0.00	\$107,187.00 \$107,187.00 \$107,187.00 \$107,187.00 \$107,187.00 \$0.00 \$0.00

#### **Activity Description:**

local administration of a sewer system project

#### **Location Description:**

Economic Development Coalition of SW Indiana 318 Main Street, Suite 400 Evansville, IN 47708

#### **Activity Progress Narrative:**

Grant administration is ongoing.

#### **Accomplishments Performance Measures**

No Accomplishments Performance Measures found.

### **Beneficiaries Performance Measures**



### No Other Match Funding Sources Found

#### **Other Funding Sources**

No Other Funding Sources Found Total Other Funding Sources





DR2-WW-09-135B

**Activity Status:** 

Boonville, City of

**Projected End Date:** 

**Completed Activity Actual End Date:** 

Under Way **Project Title:** 

03/31/2012

sewer system

#### Activitiy Category:

Construction/reconstruction of water/sewer lines or systems

**Project Number:** 

DR2-09-135

**Projected Start Date:** 

09/09/2010

**Benefit Type:** Area ()

#### National Obj Low/Mod

Area ()		
National Objective:	Responsible Organization:	
Low/Mod	Boonville, City of	
Overall	Apr 1 thru Jun 30, 2012	To Date
Total Projected Budget from All Sources	N/A	\$4,174,500.00
Total Budget	\$0.00	\$4,174,500.00
Total Obligated	\$0.00	\$4,174,500.00
Total Funds Drawdown	\$140,323.25	\$4,174,500.00
Program Funds Drawdown	\$140,323.25	\$4,174,500.00
Program Income Drawdown	\$0.00	\$0.00
Program Income Received	\$0.00	\$0.00
Total Funds Expended	\$140,323.25	\$4,174,500.00
Boonville, City of	\$140,323.25	\$4,174,500.00

\$0.00

### Match Contributed

#### **Activity Description:**

The City of Boonville will use grant funds to make improvements to the waste water collection and treatment system. The proposed project consists of construction of a vortex separation unit, scrubber and other equipment to fully contain the cylinders, cleaning the sludge out of the lagoons, installation of approximately 1,000&rsquo of 6&rdguo and 200&rsquo of 10&rdquo line for the North CSO to connect to the main force main going to the treatment plant and 1,000&rsquo of 6&rdquo and 2,000&rsquo of 10&rdquo for the South CSO. These waste water system improvements are necessary for the long-term economic recovery of the disaster-affected area.

#### **Location Description:**

City of Boonville, Indiana various locations throughout the city census tract/blocks: 0306/2,3,4,6,8

#### **Activity Progress Narrative:**

Project is nearly complete. Only a couple punch list items left before the project will be complete. All grant funds drawn down and dispersed. Final inspection is scheduled for September 30, 2012.

### **Accomplishments Performance Measures**

	This Report Period	Cumulative Actual Total / Expected
	Total	Total
# of Public Facilities	0	0/1
# of Linear feet of Public Improvement	0	0/4200

\$0.00



No Beneficiaries Performance Measures found.

### **Activity Locations**

No Activity Locations found.

### **Other Funding Sources Budgeted - Detail**

### No Other Match Funding Sources Found

Other Funding Sources No Other Funding Sources Found Total Other Funding Sources



### DR2-WW-09-178A local administration

Activitiy Category:	Activity Status:	
Administration	Under Way	
Project Number:	Project Title:	
DR2-WW-09-178	Westport, Town of	
Projected Start Date:	Projected End Date:	
12/07/2010	06/30/2012	
Benefit Type: ()	Completed Activity Actual I	End Date:
National Objective:	Responsible Organization:	
N/A	Westport, Town of	
Overall	Apr 1 thru Jun 30, 2012	To Date
Overall Total Projected Budget from All Sources	<b>Apr 1 thru Jun 30, 2012</b> N/A	<b>To Date</b> \$83,325.00
Total Projected Budget from All Sources	N/A	\$83,325.00
Total Projected Budget from All Sources Total Budget	N/A \$0.00	\$83,325.00 \$83,325.00
Total Projected Budget from All Sources Total Budget Total Obligated	N/A \$0.00 \$83,325.00	\$83,325.00 \$83,325.00 \$83,325.00
Total Projected Budget from All Sources Total Budget Total Obligated Total Funds Drawdown	N/A \$0.00 \$83,325.00 \$35,130.00	\$83,325.00 \$83,325.00 \$83,325.00 \$35,130.00
Total Projected Budget from All Sources Total Budget Total Obligated Total Funds Drawdown Program Funds Drawdown	N/A \$0.00 \$83,325.00 \$35,130.00 \$35,130.00	\$83,325.00 \$83,325.00 \$83,325.00 \$35,130.00 \$35,130.00
Total Projected Budget from All Sources Total Budget Total Obligated Total Funds Drawdown Program Funds Drawdown Program Income Drawdown	N/A \$0.00 \$83,325.00 \$35,130.00 \$35,130.00 \$0.00	\$83,325.00 \$83,325.00 \$35,130.00 \$35,130.00 \$0.00
Total Projected Budget from All Sources Total Budget Total Obligated Total Funds Drawdown Program Funds Drawdown Program Income Drawdown Program Income Received	N/A \$0.00 \$83,325.00 \$35,130.00 \$35,130.00 \$0.00 \$0.00	\$83,325.00 \$83,325.00 \$83,325.00 \$35,130.00 \$35,130.00 \$0.00 \$0.00

#### **Activity Description:**

Local administration of a wastewater project.

#### **Location Description:**

SIRPC PO Box 764 Versailles, Indiana 47042

### **Activity Progress Narrative:**

Grant administration is ongoing.

#### **Accomplishments Performance Measures**

No Accomplishments Performance Measures found.

#### **Beneficiaries Performance Measures**



### No Other Match Funding Sources Found

#### **Other Funding Sources**

No Other Funding Sources Found Total Other Funding Sources





DR2-WW-09-178B sewer facilities

#### **Activitiy Category:**

Construction/reconstruction of water/sewer lines or systems

**Project Number:** 

DR2-WW-09-178

**Projected Start Date:** 

12/07/2010

Benefit Type: Area ( )

#### National Objective: Low/Mod

Under Way **Project Title:** Westport, Town of **Projected End Date:** 06/30/2012 **Completed Activity Actual End Date:** 

#### **Responsible Organization:**

Westport, Town of

**Activity Status:** 

Overall	Apr 1 thru Jun 30, 2012	To Date
Total Projected Budget from All Sources	N/A	\$3,718,000.00
Total Budget	\$0.00	\$3,718,000.00
Total Obligated	\$3,718,000.00	\$3,718,000.00
Total Funds Drawdown	\$1,129,284.00	\$1,129,284.00
Program Funds Drawdown	\$1,129,284.00	\$1,129,284.00
Program Income Drawdown	\$0.00	\$0.00
Program Income Received	\$0.00	\$0.00
Total Funds Expended	\$1,129,284.00	\$1,129,284.00
Westport, Town of	\$1,129,284.00	\$1,129,284.00
Match Contributed	\$0.00	\$0.00

#### **Activity Description:**

Westport is under an Agreed Order with the Indiana Department of Environmental Management due to sanitary sewer overflows. The Town of Westport&rsquos aging wastewater system is in need of significant rehabilitation. The project will include cured-in-place relining of the collection system with new service laterals, manhole rehabilitation and improvements to the waste stabilization lagoons. These improvements will contribute to the long-term economic recovery of this flood affected community.

#### **Location Description:**

The entire Town of Westport and a small section of Sand Creek Township in Decatur County Indiana. Census Tract 9695/ BG 3000,2001,3002,3005,3007,3006,3070,3074,3051,03065,3066,3010,3014,3015,3061,3018,2005,2006,2008

#### **Activity Progress Narrative:**

Construction is ongoing.

#### **Accomplishments Performance Measures**

	This Report Period	Cumulative Actual Total / Expected
	Total	Total
# of Public Facilities	0	0/1
# of Linear feet of Public Improvement	0	0/49900



No Beneficiaries Performance Measures found.

### **Activity Locations**

No Activity Locations found.

### **Other Funding Sources Budgeted - Detail**

### No Other Match Funding Sources Found

Other Funding Sources No Other Funding Sources Found Total Other Funding Sources



DR2-WW-09-181A

#### Admin

Activitiy Category:	Activity Status:	
Administration	Under Way	
Project Number:	Project Title:	
DR2-WW-09-181	Pulaski County	
Projected Start Date:	Projected End Date:	
12/21/2010	01/31/2014	
Benefit Type:	Completed Activity Actual End Date:	
()		
National Objective:	Responsible Organization:	
N/A	Pulaski County	
Overall	Apr 1 thru Jun 30, 2012	To Date
Total Projected Budget from All Sources	N/A	\$17,681.00
Total Budget	\$0.00	\$17,681.00
Total Obligated	\$0.00	\$17,681.00
Total Funds Drawdown	\$5,340.50	\$17,681.00
Program Funds Drawdown	\$5,340.50	\$17,681.00
Program Income Drawdown	\$0.00	\$0.00
Program Income Received	\$0.00	\$0.00
Total Funds Expended	\$5,340.50	\$17,681.00
Pulaski County	\$5,340.50	\$17,681.00

#### **Activity Description:**

ADMIN

#### **Location Description:**

PO Box 127 Monon, IN 47959

#### **Activity Progress Narrative:**

Grant administration is ongoing.

### **Accomplishments Performance Measures**

#### No Accomplishments Performance Measures found.

#### **Beneficiaries Performance Measures**



### No Other Match Funding Sources Found

#### **Other Funding Sources**

No Other Funding Sources Found Total Other Funding Sources





#### Activitiy Category:

Construction/reconstruction of water/sewer lines or systems

**Project Number:** 

DR2-WW-09-181

**Projected Start Date:** 

12/21/2010

Benefit Type: Area ( )

#### National Objective: Low/Mod

Activity Status:
Under Way
Project Title:
Pulaski County
Projected End Date:
01/31/2014
Completed Activity Actual End Date:

#### **Responsible Organization:**

Pulaski County

Overall	Apr 1 thru Jun 30, 2012	To Date
Total Projected Budget from All Sources	N/A	\$569,572.00
Total Budget	\$0.00	\$569,572.00
Total Obligated	\$0.00	\$569,572.00
Total Funds Drawdown	\$56,150.37	\$408,606.69
Program Funds Drawdown	\$56,150.37	\$408,606.69
Program Income Drawdown	\$0.00	\$0.00
Program Income Received	\$0.00	\$0.00
Total Funds Expended	\$56,150.37	\$408,606.69
Pulaski County	\$56,150.37	\$408,606.69
Match Contributed	\$0.00	\$0.00

#### **Activity Description:**

Pulaski County will use grant funds to construct a sanitary sewer project for the unincorporated community if Star City in Pulaski County. The collection system will be a vacuum system with 8&rdquo, 6&rsquo, and 4&rsquo mains. The collection system will also include one vacuum/lift station, which will include valves, service laterals, road restoration, alley and drive restoration, one highway bore, storm drain restoration, and a small building for the vacuum system. The project is vital to the long-term recovery of the disaster-affected area.

#### **Location Description:**

Star City and Winamac, Indiana

#### **Activity Progress Narrative:**

Project is complete. Closeout has been initiated.

### **Accomplishments Performance Measures**

	This Report Period	<b>Cumulative Actual Total / Expected</b>
	Total	Total
# of Public Facilities	0	0/1
# of Linear feet of Public Improvement	0	0/16695



No Beneficiaries Performance Measures found.

### **Activity Locations**

No Activity Locations found.

### **Other Funding Sources Budgeted - Detail**

### No Other Match Funding Sources Found

Other Funding Sources No Other Funding Sources Found Total Other Funding Sources



### DR2-WW-09-198A local administration

Activitiy Category:	Activity Status:	
Administration	Under Way	
Project Number:	Project Title:	
DR2-09-198	Crothersville	
Projected Start Date:	Projected End Date:	
12/29/2010	07/31/2013	
Benefit Type:	Completed Activity Actual End Date:	
National Objective:	Responsible Organization:	
N/A	Crothersville, Town of	
Overall	Apr 1 thru Jun 30, 2012	To Date
Overall Total Projected Budget from All Sources	<b>Apr 1 thru Jun 30, 2012</b> N/A	<b>To Date</b> \$28,320.00
- · · · · · ·		
Total Projected Budget from All Sources	N/A	\$28,320.00
Total Projected Budget from All Sources Total Budget	N/A \$0.00	\$28,320.00 \$28,320.00
Total Projected Budget from All Sources Total Budget Total Obligated	N/A \$0.00 \$0.00	\$28,320.00 \$28,320.00 \$28,320.00
Total Projected Budget from All Sources Total Budget Total Obligated Total Funds Drawdown	N/A \$0.00 \$0.00 \$11,500.00	\$28,320.00 \$28,320.00 \$28,320.00 \$26,000.00
Total Projected Budget from All Sources Total Budget Total Obligated Total Funds Drawdown Program Funds Drawdown	N/A \$0.00 \$0.00 \$11,500.00 \$11,500.00	\$28,320.00 \$28,320.00 \$28,320.00 \$26,000.00 \$26,000.00
Total Projected Budget from All Sources Total Budget Total Obligated Total Funds Drawdown Program Funds Drawdown Program Income Drawdown	N/A \$0.00 \$0.00 \$11,500.00 \$11,500.00 \$0.00	\$28,320.00 \$28,320.00 \$28,320.00 \$26,000.00 \$26,000.00 \$0.00
Total Projected Budget from All Sources Total Budget Total Obligated Total Funds Drawdown Program Funds Drawdown Program Income Drawdown Program Income Received	N/A \$0.00 \$0.00 \$11,500.00 \$11,500.00 \$0.00 \$0.00	\$28,320.00 \$28,320.00 \$28,320.00 \$26,000.00 \$26,000.00 \$0.00 \$0.00

#### **Activity Description:**

local administration of a wastewater system project

#### **Location Description:**

Administrative Resources Association 3200 Sycamore Court, 1A Columbus, IN 47203

#### **Activity Progress Narrative:**

Grant administration is ongoing.

#### **Accomplishments Performance Measures**

No Accomplishments Performance Measures found.

### **Beneficiaries Performance Measures**



### No Other Match Funding Sources Found

#### **Other Funding Sources**

No Other Funding Sources Found Total Other Funding Sources



Activitiy	Category:
-----------	-----------

#### Construction/reconstruction of water/sewer lines or systems

**Project Number:** 

DR2-09-198

**Projected Start Date:** 

12/29/2010

#### Benefit Type: Area ( )

#### National Objective: Low/Mod

Activity Status:	
Under Wav	

Project Title: Crothersville Projected End Date:

07/31/2013

#### Completed Activity Actual End Date:

#### **Responsible Organization:**

Crothersville, Town of

Overall	Apr 1 thru Jun 30, 2012	To Date
Total Projected Budget from All Sources	N/A	\$1,400,588.00
Total Budget	\$0.00	\$1,400,588.00
Total Obligated	\$0.00	\$1,400,588.00
Total Funds Drawdown	\$154,241.63	\$330,478.81
Program Funds Drawdown	\$154,241.63	\$330,478.81
Program Income Drawdown	\$0.00	\$0.00
Program Income Received	\$0.00	\$0.00
Total Funds Expended	\$154,241.63	\$330,478.81
Crothersville, Town of	\$154,241.63	\$330,478.81
Match Contributed	\$0.00	\$0.00

#### **Activity Description:**

In order for the Town to comply with their Agreed Order in operating the sewage collection system and wastewater treatment system efficiently and effectively, improvements to the sewage collection and treatment facilities are necessary. The project will include the addition of approximately 1,475 lineal feet of piping improvements, installation of an influent flow meter and flow control valve, removal of an inoperable grit system and installation of a new system, new clarifier, rehabilitate existing clarifiers and the installation of an UV system. These improvements will contribute to the overall economic recovery of this disaster affected community.

#### **Location Description:**

At the wastewater treatment plant in Crothersville, Indiana and the west and east sides of US 31 and at 3 crossings under US 31.

### Activity Progress Narrative:

In March the dewatering pumps were moved and clarifier excavation and piping began.

### **Accomplishments Performance Measures**

	This Report Period	Cumulative Actual Total / Expected
	Total	Total
# of Linear feet of Public Improvement	0	0/1475



No Beneficiaries Performance Measures found.

### **Activity Locations**

No Activity Locations found.

### **Other Funding Sources Budgeted - Detail**

### No Other Match Funding Sources Found

Other Funding Sources No Other Funding Sources Found Total Other Funding Sources



### DR2ER-011-001A Administration-City of Alexandria

Activitiy Category:	Activity Status:	
Administration	Under Way	
Project Number:	Project Title:	
DR2ER-011-001	Alexandra- Emergency Repair	
Projected Start Date:	Projected End Date:	
02/01/2011	08/31/2012	
Benefit Type:	Completed Activity Actual End Date:	
()		
National Objective:	Responsible Organization:	
N/A	CITY OF ALEXANDRIA	
Overall	Ann 4 (have here 20, 2040)	To Data
Overall	Apr 1 thru Jun 30, 2012	To Date
Total Projected Budget from All Sources	N/A	\$8,000.00
Total Budget	\$0.00	\$8,000.00
Total Obligated	\$0.00	\$8,000.00
Total Funds Drawdown	\$3,420.06	\$3,420.06
Program Funds Drawdown	\$3,420.06	\$3,420.06
Program Income Drawdown	\$0.00	\$0.00
Program Income Received	\$0.00	\$0.00
Total Funds Expended	\$0.00	\$0.00
Match Contributed	\$0.00	\$0.00

#### **Activity Description:**

Admin for project

#### **Location Description:**

Admin for the City of Alexandria

#### **Activity Progress Narrative:**

### **Accomplishments Performance Measures**

No Accomplishments Performance Measures found.

### **Beneficiaries Performance Measures**



### No Other Match Funding Sources Found

#### **Other Funding Sources**

No Other Funding Sources Found Total Other Funding Sources



### DR2ER-011-001C Rehabilitation-City of Alexandria

#### Activitiy Category: Rehabilitation/reconstruction of residential structures

Project Number: DR2ER-011-001

Projected Start Date: 02/01/2011

Benefit Type: Direct ( HouseHold )

#### National Objective: Low/Mod

### Activity Status: Under Way Project Title: Alexandra- Emergency Repair Projected End Date: 08/31/2012

Completed Activity Actual End Date:

#### **Responsible Organization:**

CITY OF ALEXANDRIA

Overall	Apr 1 thru Jun 30, 2012	To Date
Total Projected Budget from All Sources	N/A	\$92,000.00
Total Budget	\$0.00	\$92,000.00
Total Obligated	\$0.00	\$92,000.00
Total Funds Drawdown	\$21,998.00	\$39,038.03
Program Funds Drawdown	\$21,998.00	\$39,038.03
Program Income Drawdown	\$0.00	\$0.00
Program Income Received	\$0.00	\$0.00
Total Funds Expended	\$17,040.03	\$17,040.03
CITY OF ALEXANDRIA	\$17,040.03	\$17,040.03
Match Contributed	\$0.00	\$0.00

#### **Activity Description:**

Rehabilitation/reconstruction of residential structures

#### **Location Description:**

City of Alexandria, IN

**Activity Progress Narrative:** 

### **Accomplishments Performance Measures**

No Accomplishments Performance Measures found.

### **Beneficiaries Performance Measures**



### No Other Match Funding Sources Found

#### **Other Funding Sources**

No Other Funding Sources Found Total Other Funding Sources





### DR2ER-011-002A Administration-Northeast Indiana Housing Partnersh

Activitiy Category:	Activity Status:			
Administration	Under Way			
Project Number:	Project Title:			
DR2ER-011-002	Owner Occupied Emergency Repair			
Projected Start Date:	Projected End Date:			
03/22/2011	06/30/2012			
Benefit Type:	Completed Activity Actual I	End Date:		
()				
National Objective:	<b>Responsible Organization:</b>			
N/A	Northeast Indiana Housing Partnerships, Inc.			
Overall	Apr 1 thru Jun 30, 2012	To Date		
Total Projected Budget from All Sources	N/A	\$3,500.00		
Total Budget	\$0.00	\$3,500.00		
Total Obligated	\$0.00	\$3,500.00		
Total Funds Drawdown	\$0.00	\$3,250.00		
	<b>\$0.00</b>			
Program Funds Drawdown	\$0.00	\$3,250.00		
Program Funds Drawdown Program Income Drawdown				
-	\$0.00	\$3,250.00		
Program Income Drawdown	\$0.00 \$0.00	\$3,250.00 \$0.00		

#### **Activity Description:**

Local Administration

#### **Location Description:**

Kendallville, IN Counties

**Activity Progress Narrative:** 

### **Accomplishments Performance Measures**

No Accomplishments Performance Measures found.

### **Beneficiaries Performance Measures**



### No Other Match Funding Sources Found

#### **Other Funding Sources**

No Other Funding Sources Found Total Other Funding Sources





### DR2ER-011-002B Rehabilitation-Northeast Indiana Housing Partnersh

#### Activitiy Category:

Rehabilitation/reconstruction of residential structures

#### Project Number:

DR2ER-011-002

## Projected Start Date: 03/22/2011

Benefit Type: Direct ( HouseHold )

#### National Objective: Low/Mod

Activity Status: Under Way Project Title: Owner Occupied Emergency Repair Projected End Date: 06/30/2012 Completed Activity Actual End Date:

#### **Responsible Organization:**

Northeast Indiana Housing Partnerships, Inc.

Overall	Apr 1 thru Jun 30, 2012	To Date
Total Projected Budget from All Sources	N/A	\$96,500.00
Total Budget	\$0.00	\$96,500.00
Total Obligated	\$0.00	\$96,500.00
Total Funds Drawdown	\$0.00	\$90,389.00
Program Funds Drawdown	\$0.00	\$90,389.00
Program Income Drawdown	\$0.00	\$0.00
Program Income Received	\$0.00	\$0.00
Total Funds Expended	\$0.00	\$75,791.00
Match Contributed	\$0.00	\$0.00

### **Activity Description:**

Rehabilitation/reconstruction of residential structures

#### **Location Description:**

Kendallville, IN

#### **Activity Progress Narrative:**

### **Accomplishments Performance Measures**

	This Report Period	<b>Cumulative Actual Total / Expected</b>
	Total	Total
# of Housing Units	0	18/1
# of Singlefamily Units	0	18/1



	This Report Period			Cumula	Cumulative Actual Total / Expected			
	Low	Mod	Total	Low	Mod	Total L	.ow/Mod%	
# of Households	0	0	0	9/1	9/0	18/1	100.00	
# Owner Households	0	0	0	9/1	9/0	18/1	100.00	

### **Activity Locations**

No Activity Locations found.

### Other Funding Sources Budgeted - Detail No Other Match Funding Sources Found

#### **Other Funding Sources**

No Other Funding Sources Found Total Other Funding Sources



DR2H-011-001A New Construction - Guerin Inc

#### Activitiy Category:

#### Affordable Rental Housing (KRW and Ike Grants Only)

Project Number:

DR2H-011-001

Projected Start Date:

03/24/2011

Benefit Type: Direct ( HouseHold )

#### National Objective: Low/Mod

#### Overall

Overall
Total Projected Budget from All Sources
Total Budget
Total Obligated
Total Funds Drawdown
Program Funds Drawdown
Program Income Drawdown
Program Income Received
Total Funds Expended
Guerin Inc.
Match Contributed

Activity Status: Under Way Project Title: Guerin Inc Projected End Date: 09/30/2012 Completed Activity Actual End Date:

#### **Responsible Organization:**

Guerin Inc.

Apr 1 thru Jun 30, 2012	To Date
N/A	\$560,000.00
\$0.00	\$560,000.00
\$0.00	\$560,000.00
\$123,228.50	\$555,000.00
\$123,228.50	\$555,000.00
\$0.00	\$0.00
\$0.00	\$0.00
\$475,108.00	\$555,000.00
\$475,108.00	\$555,000.00
\$0.00	\$0.00

#### **Activity Description:**

Construction of new housing

#### **Location Description:**

Gerogetown, Floyd County, IN

#### **Activity Progress Narrative:**

The construction of 1005 and 1006 Sister Barbara Way in Georgetown, IN was completed on 4/15/2012. David Pugh conducted the final inspection without issue on 4/17/2012. Occupancy began on 6/4/2012.

#### **Accomplishments Performance Measures**

No Accomplishments Performance Measures found.

#### **Beneficiaries Performance Measures**



### No Other Match Funding Sources Found

#### **Other Funding Sources**

No Other Funding Sources Found Total Other Funding Sources





DR2H-011-002A Rehabilitation - Lincoln West Apts

#### Activitiy Category:

#### Affordable Rental Housing (KRW and Ike Grants Only)

**Project Number:** 

DR2H-011-002

#### **Projected Start Date:**

01/27/2011

#### Benefit Type: Direct ( HouseHold )

#### National Objective: Low/Mod

### Activity Status: Under Way Project Title: Lincoln West Apts Projected End Date: 07/31/2012

### Completed Activity Actual End Date:

#### **Responsible Organization:**

LaCasa Inc

Overall	Apr 1 thru Jun 30, 2012	To Date
Total Projected Budget from All Sources	N/A	\$1,012,000.00
Total Budget	\$0.00	\$1,012,000.00
Total Obligated	\$0.00	\$1,012,000.00
Total Funds Drawdown	\$0.00	\$1,007,000.00
Program Funds Drawdown	\$0.00	\$1,007,000.00
Program Income Drawdown	\$0.00	\$0.00
Program Income Received	\$0.00	\$0.00
Total Funds Expended	\$645,582.78	\$1,007,000.00
LaCasa Inc	\$645,582.78	\$1,007,000.00
Match Contributed	\$0.00	\$0.00

#### **Activity Description:**

Rehabilitation/reconstruction of residential structures

#### **Location Description:**

Goshen, Elkhart county, IN

#### **Activity Progress Narrative:**

Project is complete.

#### **Accomplishments Performance Measures**

	This Report Period	<b>Cumulative Actual Total / Expected</b>
	Total	Total
# of Housing Units	15	15/15
# of Multifamily Units	15	15/15

#### **Beneficiaries Performance Measures**

This Report Period			Cumulative Actual Total / Ex		/ Expected	
Low	Mod	Total	Low	Mod	Total Low/Mod%	
	640					



# of Households	15	0	15	15/15	0/0	15/15	100.00
# Renter Households	15	0	15	15/15	0/0	15/15	100.00
Activity Locations							
Address		City	County		State	Zip	Status / Accept
1101 W Lincoln Ave		Goshen			Indiana	46526-	Match / N
Other Funding Sources Budgeted - Detail							
No Other Match Funding Sources Found							
Other Funding Sources							Amount



No Other Funding Sources Found Total Other Funding Sources

### DR2H-011-004A Administration - SEND

Activitiy Category:	Activity Status:			
Administration	Under Way			
Project Number:	Project Title:			
DR2H-011-004	Southeast Neighborhood Develo	opment		
Projected Start Date:	Projected End Date:			
05/26/2011	11/26/2012			
Benefit Type:	Completed Activity Actual End Date:			
National Objective:	Responsible Organization:			
N/A	Southeast Neighborhood Development Inc			
Overall	Apr 1 thru Jun 30, 2012	To Date		
Total Projected Budget from All Sources	N/A	\$10,000.00		
Total Budget	\$0.00	\$10,000.00		
Total Obligated	\$0.00	\$10,000.00		
Total Funds Drawdown	\$0.00	\$0.00		
Program Funds Drawdown	\$0.00	\$0.00		
Program Income Drawdown	\$0.00	\$0.00		
Program Income Received	\$0.00	\$0.00		
Total Funds Expended	\$0.00	\$0.00		
Southeast Neighborhood Development Inc	\$0.00	\$0.00		
Match Contributed	\$0.00	\$0.00		

#### **Activity Description:**

Local Administration

#### **Location Description:**

Indianapolis, Marion County, IN

#### **Activity Progress Narrative:**

no activity

### **Accomplishments Performance Measures**

No Accomplishments Performance Measures found.

### **Beneficiaries Performance Measures**



Activity Locations					
Address	City	County	State	Zip	Status / Accept
			Indiana	-	Not Validated / N
Other Funding Sources Budge No Other Match Funding Sources					
Other Funding Sources					Amount
No Other Funding Sources Found					
Total Other Funding Sources					



### DR2H-011-004B Rehabilitation - SEND

#### Activitiy Category:

#### Affordable Rental Housing (KRW and Ike Grants Only)

**Project Number:** 

DR2H-011-004

Projected Start Date:

05/26/2011

Benefit Type: Direct ( HouseHold )

#### National Objective: Low/Mod

#### Activity Status: Under Way

Project Title: Southeast Neighborhood Development Projected End Date: 11/26/2012 Completed Activity Actual End Date:

#### **Responsible Organization:**

Southeast Neighborhood Development Inc

Overall	Apr 1 thru Jun 30, 2012	To Date
Total Projected Budget from All Sources	N/A	\$495,821.00
Total Budget	\$0.00	\$495,821.00
Total Obligated	\$0.00	\$495,821.00
Total Funds Drawdown	\$0.00	\$13,248.00
Program Funds Drawdown	\$0.00	\$13,248.00
Program Income Drawdown	\$0.00	\$0.00
Program Income Received	\$0.00	\$0.00
Total Funds Expended	\$13,248.00	\$13,248.00
Southeast Neighborhood Development Inc	\$13,248.00	\$13,248.00
Match Contributed	\$0.00	\$0.00

#### **Activity Description:**

Rehabilitation/reconstruction of residential structures

#### **Location Description:**

Indianapolis, Marion County, IN

#### **Activity Progress Narrative:**

Construction has been started. Demolition and clean out complete, framing in progress.

#### **Accomplishments Performance Measures**

No Accomplishments Performance Measures found.

#### **Beneficiaries Performance Measures**

No Beneficiaries Performance Measures found.



### No Other Match Funding Sources Found

#### **Other Funding Sources**

No Other Funding Sources Found Total Other Funding Sources





```
DR2H-011-004C
Relocation - SEND
```

#### **Activitiy Category:**

Relocation payments and assistance

Project Number:

DR2H-011-004

Projected Start Date: 05/26/2011

Benefit Type: Direct ( HouseHold )

National Objective: Low/Mod

### Activity Status: Under Way Project Title: Southeast Neighborhood Development Projected End Date: 11/26/2012

Completed Activity Actual End Date:

#### **Responsible Organization:**

Southeast Neighborhood Development Inc

Overall	Apr 1 thru Jun 30, 2012	To Date
Total Projected Budget from All Sources	N/A	\$2,000.00
Total Budget	\$0.00	\$2,000.00
Total Obligated	\$0.00	\$2,000.00
Total Funds Drawdown	\$0.00	\$0.00
Program Funds Drawdown	\$0.00	\$0.00
Program Income Drawdown	\$0.00	\$0.00
Program Income Received	\$0.00	\$0.00
Total Funds Expended	\$0.00	\$0.00
Southeast Neighborhood Development Inc	\$0.00	\$0.00
Match Contributed	\$0.00	\$0.00

#### **Activity Description:**

Relocation payments and assistance

#### **Location Description:**

Indianapolis, Marion County, IN

#### **Activity Progress Narrative:**

We are not ready for relocation yet.

#### **Accomplishments Performance Measures**

No Accomplishments Performance Measures found.

#### **Beneficiaries Performance Measures**

No Beneficiaries Performance Measures found.



### No Other Match Funding Sources Found

#### **Other Funding Sources**

No Other Funding Sources Found Total Other Funding Sources



#### **Activitiy Category:**

Acquisition - general **Project Number:** DR2H-011-004

**Projected Start Date:** 05/26/2011

**Benefit Type:** Direct (HouseHold)

National Objective: Low/Mod

### **Activity Status:** Under Way **Project Title:** Southeast Neighborhood Development **Projected End Date:** 11/26/2012

**Completed Activity Actual End Date:** 

#### **Responsible Organization:**

Southeast Neighborhood Development Inc

Overall	Apr 1 thru Jun 30, 2012	To Date
Total Projected Budget from All Sources	N/A	\$26,000.00
Total Budget	\$0.00	\$26,000.00
Total Obligated	\$0.00	\$26,000.00
Total Funds Drawdown	\$0.00	\$26,000.00
Program Funds Drawdown	\$0.00	\$26,000.00
Program Income Drawdown	\$0.00	\$0.00
Program Income Received	\$0.00	\$0.00
Total Funds Expended	\$26,000.00	\$26,000.00
Southeast Neighborhood Development Inc	\$26,000.00	\$26,000.00
Match Contributed	\$0.00	\$0.00

#### **Activity Description:**

Acquisition - general

#### **Location Description:**

Indianapolis, Marion County, IN

#### **Activity Progress Narrative:**

All units have been acquired and claimed.

#### **Accomplishments Performance Measures**

No Accomplishments Performance Measures found.

#### **Beneficiaries Performance Measures**

No Beneficiaries Performance Measures found.



### No Other Match Funding Sources Found

#### **Other Funding Sources**

No Other Funding Sources Found Total Other Funding Sources





DR2H-09-100A Acquistion - Heritage Place at Parkview LP

Activitiy Category:	Activity Status:				
Acquisition - general	Completed <b>Project Title:</b> Heritage Place at Parkview, LP <b>Projected End Date:</b>				
Project Number:					
DR2H-09-100					
Projected Start Date:					
11/01/2009	11/01/2011				
Benefit Type: Direct ( HouseHold )	Completed Activity Actual End Date:				
National Objective:	Responsible Organization:				
Low/Mod	Heritage Place at Parkview LP				
Overall	Apr 1 thru Jun 30, 2012	To Date			
Total Projected Budget from All Sources	N/A	\$217,329.00			
Total Budget	\$0.00	\$217,329.00			
Total Obligated	\$0.00	\$217,329.00			
Total Funds Drawdown	\$0.00	\$217,329.00			
Program Funds Drawdown	\$0.00	\$217,329.00			
Program Income Drawdown	\$0.00	\$0.00			
Program Income Received	\$0.00	\$0.00			
Total Funds Expended	\$0.00	\$217,329.00			
Match Contributed	\$0.00	\$0.00			

#### **Activity Description:**

Acquisition - general

### **Location Description:**

Lawrence, Marion County, IN

#### **Activity Progress Narrative:**

### **Accomplishments Performance Measures**

	This Report Period	Cumulative Actual Total / Expected
	Total	Total
# of Properties	0	0/0
# of Parcels acquired voluntarily	0	0/0

	This Report Period	Cumulative Actual Total / Expected
	Total	Total
# of Housing Units	0	7/4



	This Report Period		Cumulative Actual Total / Expected				
	Low	Mod	Total	Low	Mod	Total Lov	w/Mod%
# of Households	0	0	0	8/4	0/0	8/4	100.00

### **Activity Locations**

No Activity Locations found.

### **Other Funding Sources Budgeted - Detail**

### No Other Match Funding Sources Found

#### **Other Funding Sources**

No Other Funding Sources Found Total Other Funding Sources



### DR2H-09-101A Spicewood Garden Apartments

\$0.00

\$0.00

Activitiy Category:	Activity Status:		
Construction of new housing	Completed		
Project Number:	Project Title:		
DR2H-09-101	Spicewood Garden Apartments LP		
Projected Start Date:	Projected End Date:		
04/16/2009	10/01/2010		
Benefit Type: Direct(HouseHold)	Completed Activity Actual End Date:		
National Objective:	Responsible Organization:		
Low/Mod	Spicewood Garden Apartments, L.P.		
Overall	Apr 1 thru Jun 30, 2012	To Date	
Total Projected Budget from All Sources	N/A	\$150,000.00	
Total Budget	\$0.00	\$150,000.00	
Total Obligated			
· · · · · · · · · · · · · · · · · · ·	\$0.00	\$150,000.00	
Total Funds Drawdown	\$0.00 \$0.00	\$150,000.00 \$150,000.00	
-			
Total Funds Drawdown	\$0.00	\$150,000.00	

## Activity Description:

**Match Contributed** 

**Total Funds Expended** 

Construction of new housing

### **Location Description:**

Sheridan, Hamilton County, IN

#### **Activity Progress Narrative:**

#### **Accomplishments Performance Measures**

	This Report Period	Cumulative Actual Total / Expected
	Total	Total
#Low flow showerheads	0	7/7
#Units ¿ other green	0	7/7

	This Report Period	Cumulative Actual Total / Expected
	Total	Total
# of Housing Units	0	7/7

\$150,000.00

\$0.00



	This Report Period		Cumulative Actual Total / Expected				
	Low	Mod	Total	Low	Mod	Total Lov	w/Mod%
# of Households	0	0	0	11/7	0/0	11/7	100.00

### **Activity Locations**

No Activity Locations found.

### **Other Funding Sources Budgeted - Detail**

### No Other Match Funding Sources Found

#### **Other Funding Sources**

No Other Funding Sources Found Total Other Funding Sources





DR2H-09-102A **Rehabilitation - Amber Woods** 

#### **Activitiy Category:**

#### Affordable Rental Housing (KRW and Ike Grants Only)

**Project Number:** 

DR2H-09-102

#### **Projected Start Date:**

09/01/2010

#### **Benefit Type:** Direct (HouseHold)

#### National Objective: Low/Mod

Activity Status:
Under Way
Project Title:
Amber Woods
Projected End Date:
09/01/2012
Completed Activity Actual End Date:

#### **Responsible Organization:**

Amber Woods, LP

Overall	Apr 1 thru Jun 30, 2012	To Date
Total Projected Budget from All Sources	N/A	\$500,000.00
Total Budget	\$0.00	\$500,000.00
Total Obligated	\$0.00	\$500,000.00
Total Funds Drawdown	\$0.00	\$495,000.00
Program Funds Drawdown	\$0.00	\$495,000.00
Program Income Drawdown	\$0.00	\$0.00
Program Income Received	\$0.00	\$0.00
Total Funds Expended	\$0.00	\$495,000.00
Amber Woods, LP	\$0.00	\$495,000.00
Match Contributed	\$0.00	\$0.00

#### **Activity Description:**

Rehabilitation/reconstruction of residential structures

#### **Location Description:**

Indianapolis, Marion county, IN

#### **Activity Progress Narrative:**

All 150 units were substantially complete in November 2011, as well as reaching 100% Qualified Occupancy. All first year files have been approved by the investor, as well as IHCDA's tax credit department. We will being paying off the Construction Loan with Salin Bank at the end of the month. Doug Newport has signed off on the Pre-8609 Inspection this quarter as well. We are working on the Final CDBG Forms.

### **Accomplishments Performance Measures**

#### No Accomplishments Performance Measures found.



No Beneficiaries Performance Measures found.

### **Activity Locations**

No Activity Locations found.

### **Other Funding Sources Budgeted - Detail**

No Other Match Funding Sources Found

#### Other Funding Sources No Other Funding Sources Found Total Other Funding Sources





DR2H-09-105A New Construction - Millstone Pointe LP

#### Activitiy Category:

#### Affordable Rental Housing (KRW and Ike Grants Only)

**Project Number:** 

DR2H-09-105

Projected Start Date:

08/20/2010

Benefit Type: Direct ( HouseHold )

#### National Objective: Low/Mod

Activity Status: Completed Project Title: Millstone Pointe Projected End Date: 08/20/2012

## Completed Activity Actual End Date:

#### **Responsible Organization:**

Millstone Pointe LP

Overall	Apr 1 thru Jun 30, 2012	To Date
Total Projected Budget from All Sources	N/A	\$400,000.00
Total Budget	\$0.00	\$400,000.00
Total Obligated	\$0.00	\$400,000.00
Total Funds Drawdown	\$0.00	\$400,000.00
Program Funds Drawdown	\$0.00	\$400,000.00
Program Income Drawdown	\$0.00	\$0.00
Program Income Received	\$0.00	\$0.00
Total Funds Expended	\$5,000.00	\$400,000.00
Millstone Pointe LP	\$5,000.00	\$400,000.00
Match Contributed	\$0.00	\$0.00

#### **Activity Description:**

Construction of new housing

#### **Location Description:**

Greencastle, Putnam County, IN

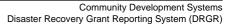
#### **Activity Progress Narrative:**

#### **Accomplishments Performance Measures**

	This Report Period	<b>Cumulative Actual Total / Expected</b>
	Total	Total
# of Housing Units	0	7/7
# of Multifamily Units	0	7/7

#### **Beneficiaries Performance Measures**

Thi	This Report Period		Cumulative Actual Total / Ex		xpected
Low	Mod	Total	Low	Mod	Total Low/Mod%
	e	626			



# of Households	0	0	0	3/0	4/7	7/7	100.00
# Renter Households	0	0	0	3/0	4/7	7/7	100.00

## **Activity Locations**

No Activity Locations found.

### **Other Funding Sources Budgeted - Detail**

### No Other Match Funding Sources Found

#### **Other Funding Sources**

No Other Funding Sources Found Total Other Funding Sources





Activitiy Category:	Activity Status:			
Construction of new housing	Completed			
Project Number:	Project Title:			
DR2H-09-106	Noblesville Senior			
Projected Start Date:	Projected End Date:			
04/09/2010	04/09/2012			
<b>Benefit Type:</b> Direct(HouseHold)	Completed Activity Actual	End Date:		
National Objective:	Responsible Organization:			
Low/Mod	Noblesville Senior LLC			
Overall	Apr 1 thru Jun 30, 2012	To Date		
ovoran				
Total Projected Budget from All Sources	N/A	\$400,000.00		
		\$400,000.00 \$400,000.00		
Total Projected Budget from All Sources	N/A			
Total Projected Budget from All Sources Total Budget	N/A \$0.00	\$400,000.00		
Total Projected Budget from All Sources Total Budget Total Obligated	N/A \$0.00 \$0.00	\$400,000.00 \$400,000.00		
Total Projected Budget from All Sources Total Budget Total Obligated Total Funds Drawdown	N/A \$0.00 \$0.00 \$0.00	\$400,000.00 \$400,000.00 \$400,000.00		
Total Projected Budget from All Sources Total Budget Total Obligated Total Funds Drawdown Program Funds Drawdown	N/A \$0.00 \$0.00 \$0.00 \$0.00	\$400,000.00 \$400,000.00 \$400,000.00 \$400,000.00		
Total Projected Budget from All Sources Total Budget Total Obligated Total Funds Drawdown Program Funds Drawdown Program Income Drawdown	N/A \$0.00 \$0.00 \$0.00 \$0.00 \$0.00	\$400,000.00 \$400,000.00 \$400,000.00 \$400,000.00 \$0.00		

#### **Activity Description:**

Construction of new housing

### **Location Description:**

Noblesville, Hamilton County, IN

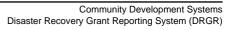
#### **Activity Progress Narrative:**

### **Accomplishments Performance Measures**

	This Report Period	<b>Cumulative Actual Total / Expected</b>
	Total	Total
# of Housing Units	0	7/7
# of Multifamily Units	0	7/7

### **Beneficiaries Performance Measures**

	This Report Period			Cumulative Actu	al Total / Expect	ted
Low	/ Mo	od	Total	Low	Mod	Total Low/Mod%
		628				





# of Households	0	0	0	7/7	0/0	7/7	100.00
# Renter Households	0	0	0	7/7	0/0	7/7	100.00

## **Activity Locations**

No Activity Locations found.

### **Other Funding Sources Budgeted - Detail**

### No Other Match Funding Sources Found

#### **Other Funding Sources**

No Other Funding Sources Found Total Other Funding Sources





DR2H-09-110A **New Construction - CAPE Place** 

#### **Activitiy Category:**

#### Affordable Rental Housing (KRW and Ike Grants Only)

**Project Number:** 

DR2H-09-110

### **Projected Start Date:**

02/25/2011

#### **Benefit Type:** Direct (HouseHold)

# National Objective:

Low/Mod

Activity Status:
Under Way
Project Title:
CAPE Place
Projected End Date:
08/25/2012

#### **Completed Activity Actual End Date:**

#### **Responsible Organization:**

CAPE Place, LLC

Overall Total Projected Budget from All Sources	<b>Apr 1 thru Jun 30, 2012</b> N/A	<b>To Date</b> \$400,000.00
Total Budget	\$0.00	\$400,000.00
Total Obligated	\$0.00	\$400,000.00
Total Funds Drawdown	\$0.00	\$395,000.00
Program Funds Drawdown	\$0.00	\$395,000.00
Program Income Drawdown	\$0.00	\$0.00
Program Income Received	\$0.00	\$0.00
Total Funds Expended	\$0.00	\$0.00
CAPE Place, LLC	\$0.00	\$0.00
Match Contributed	\$0.00	\$0.00

#### **Activity Description:**

Construction of new housing

#### **Location Description:**

Princeton, Gibson County, IN

#### **Activity Progress Narrative:**

Construction of the project is complete. Certificates of Occupancy were issued as of March 23, 2012. IHCDA inspection completed, issues remedied, and IHCDA pass letter issued. Lease-up is under way.

### **Accomplishments Performance Measures**

No Accomplishments Performance Measures found.

#### **Beneficiaries Performance Measures**

No Beneficiaries Performance Measures found.



### No Other Match Funding Sources Found

#### **Other Funding Sources**

No Other Funding Sources Found Total Other Funding Sources



### DR2H-09-112A Acquisition - Mapleton Properties, LP

Activitiy Category:	Activity Status:		
Acquisition - general	Completed		
Project Number:	Project Title:		
DR2H-09-112	Mapleton Properties LP		
Projected Start Date:	Projected End Date:		
03/02/2010	03/02/2012		
Benefit Type: Direct ( HouseHold )	Completed Activity Actual I	End Date:	
National Objective:	Responsible Organization:		
Low/Mod	Mapleton Properties, LP		
Overall	Apr 1 thru Jun 30, 2012	To Date	
Overall Total Projected Budget from All Sources	<b>Apr 1 thru Jun 30, 2012</b> N/A	<b>To Date</b> \$214,240.00	
Total Projected Budget from All Sources	N/A	\$214,240.00	
Total Projected Budget from All Sources Total Budget	N/A \$0.00	\$214,240.00 \$214,240.00	
Total Projected Budget from All Sources Total Budget Total Obligated	N/A \$0.00 \$0.00	\$214,240.00 \$214,240.00 \$214,240.00	
Total Projected Budget from All Sources Total Budget Total Obligated Total Funds Drawdown	N/A \$0.00 \$0.00 \$0.00	\$214,240.00 \$214,240.00 \$214,240.00 \$214,240.00	
Total Projected Budget from All Sources Total Budget Total Obligated Total Funds Drawdown Program Funds Drawdown	N/A \$0.00 \$0.00 \$0.00 \$0.00	\$214,240.00 \$214,240.00 \$214,240.00 \$214,240.00 \$214,240.00	
Total Projected Budget from All Sources Total Budget Total Obligated Total Funds Drawdown Program Funds Drawdown Program Income Drawdown	N/A \$0.00 \$0.00 \$0.00 \$0.00 \$0.00	\$214,240.00 \$214,240.00 \$214,240.00 \$214,240.00 \$214,240.00 \$214,240.00 \$0.00	

### **Activity Description:**

Acquisition

### **Location Description:**

Indianapolis, Marion County, IN

#### **Activity Progress Narrative:**

### **Accomplishments Performance Measures**

	This Report Period	Cumulative Actual Total / Expected
	Total	Total
# of Housing Units	0	7/7
# of Multifamily Units	0	7/7

#### **Beneficiaries Performance Measures**

	This Report Period		Ci	Cumulative Actual Total / Expected			
L	_ow	Mod	Total	Low	Mod	Total	Low/Mod%



# of Permanent Jobs Created	0	0	0	0/0	0/0	0/0

		This Report Period			Cumulative Actual Total / Expected		
	Low	Mod	Total	Low	Low Mod Total Low/Mo		
# of Households	0	0	0	7/7	0/0	7/7	100.00
# Renter Households	0	0	0	7/7	0/0	7/7	100.00

### **Activity Locations**

No Activity Locations found.

### **Other Funding Sources Budgeted - Detail**

### No Other Match Funding Sources Found

**Other Funding Sources** 

No Other Funding Sources Found Total Other Funding Sources Amount

0



DR2H-09-115B Rehabilitation - St George Apts

#### Activitiy Category:

#### Affordable Rental Housing (KRW and Ike Grants Only)

**Project Number:** 

DR2H-09-115

### Projected Start Date:

10/22/2009

#### Benefit Type: Direct ( HouseHold )

#### National Objective: Low/Mod

Activity Status:

Under Way **Project Title:** St. George Apartments **Projected End Date:** 04/30/2011 **Completed Activity Actual End Date:** 04/24/2012 **Responsible Organization:** Partners In Housing Development Corp

Overall	Apr 1 thru Jun 30, 2012	To Date
Total Projected Budget from All Sources	N/A	\$746,560.55
Total Budget	\$0.00	\$746,560.55
Total Obligated	\$0.00	\$746,560.55
Total Funds Drawdown	\$0.00	\$733,098.14
Program Funds Drawdown	\$0.00	\$733,098.14
Program Income Drawdown	\$0.00	\$0.00
Program Income Received	\$0.00	\$0.00
Total Funds Expended	\$0.00	\$677,195.78
Partners In Housing Development Corp	\$0.00	\$677,195.78
Match Contributed	\$0.00	\$0.00

#### **Activity Description:**

Rehabilitation of 58 rental units

#### **Location Description:**

2101 Boulevard, Indianapolis, Marion County, IN

#### **Activity Progress Narrative:**

Project complete.

#### **Accomplishments Performance Measures**

# of Properties	This Report Period Total 1	Cumulative Actual Total / Expected Total 2/1
	This Report Period	Cumulative Actual Total / Expected
	Total	Total
# of Housing Units	58	58/58
# of Multifamily Units	58	58/58



Denenciaries r errorina	nec measu	03					
	This Report Period			Cumula			
	Low	Mod	Total	Low	Mod	Total	Low/Mod%
# of Households	56	2	58	56/58	2/0	58/58	100.00
# Renter Households	56	2	58	56/58	2/0	58/58	100.00
Activity Locations							
Address		City	County		State	Zip	Status / Accept
2101 Boulevard Place		Indianapolis			Indiana	46202-	Match / N
Other Funding Sources	Budgeted	- Detail					
No Other Match Funding	Sources Fou	und					
Other Funding Sources							Amount
No Other Funding Sources Found							
Total Other Funding Sources							



DR2H-09-119B Rehabilitation - Highland Manor LP

### Activitiy Category:

#### Rehabilitation/reconstruction of residential structures

**Project Number:** 

DR2H-09-119

#### **Projected Start Date:**

11/19/2009

#### Benefit Type: Direct ( HouseHold )

#### National Objective: Low/Mod

Activity Status: Completed Project Title: Highland Manor LP Projected End Date: 05/31/2011 Completed Activity Actual End Date:

#### **Responsible Organization:**

Highland Manor LP

Overall Total Projected Budget from All Sources	<b>Apr 1 thru Jun 30, 2012</b> N/A	<b>To Date</b> \$431,145.00
Total Budget	\$0.00	\$431,145.00
Total Obligated	\$0.00	\$431,145.00
Total Funds Drawdown	\$0.00	\$431,145.00
Program Funds Drawdown	\$0.00	\$431,145.00
Program Income Drawdown	\$0.00	\$0.00
Program Income Received	\$0.00	\$0.00
Total Funds Expended	\$0.00	\$431,145.00
Highland Manor LP	\$0.00	\$431,145.00
Match Contributed	\$0.00	\$0.00

#### **Activity Description:**

Rehabilitation/reconstruction of residential structures

#### **Location Description:**

Perrysville, Vermillion County, IN

#### **Activity Progress Narrative:**

#### **Accomplishments Performance Measures**

	This Report Period	<b>Cumulative Actual Total / Expected</b>
	Total	Total
# of Properties	0	0/0
#Additional Attic/Roof Insulation	0	0/0
#Efficient AC added/replaced	0	0/0
#Replaced hot water heaters	0	0/0



	This Report Period	Cumulative Actual Total / Expected
	Total	Total
# of Housing Units	0	25/0

	This Report Period			Cumulative Actual Total / Expected			
	Low	Mod	Total	Low	Mod	Total Low/Mod%	
# of Households	0	0	0	25/25	0/0	25/25	100.00

### **Activity Locations**

No Activity Locations found.

### **Other Funding Sources Budgeted - Detail**

### No Other Match Funding Sources Found

#### **Other Funding Sources**

No Other Funding Sources Found Total Other Funding Sources



DR2H-09-121A New Construction - Preston Pointe

#### Activitiy Category:

#### Affordable Rental Housing (KRW and Ike Grants Only)

**Project Number:** 

DR2H-09-121

#### **Projected Start Date:**

09/17/2010

#### Benefit Type: Direct ( HouseHold )

#### National Objective: Low/Mod

Activity Status:

Under Way **Project Title:** Preston Pointe **Projected End Date:** 09/17/2012

### Completed Activity Actual End Date:

#### **Responsible Organization:**

Preston Pointe LP

Overall	Apr 1 thru Jun 30, 2012	To Date
Total Projected Budget from All Sources	N/A	\$500,000.00
Total Budget	\$0.00	\$500,000.00
Total Obligated	\$0.00	\$500,000.00
Total Funds Drawdown	\$0.00	\$495,000.00
Program Funds Drawdown	\$0.00	\$495,000.00
Program Income Drawdown	\$0.00	\$0.00
Program Income Received	\$0.00	\$0.00
Total Funds Expended	\$0.00	\$0.00
Preston Pointe LP	\$0.00	\$0.00
Match Contributed	\$0.00	\$0.00

#### **Activity Description:**

Affordable Rental Housing (KRW and Ike Grants Only)

#### **Location Description:**

Indianapolis, Marion County, IN

#### **Activity Progress Narrative:**

Units all Leased, No further action required at this time

#### **Accomplishments Performance Measures**

	This Report Period	Cumulative Actual Total / Expected
	Total	Total
# of Properties	0	0/1
	This Report Period	Cumulative Actual Total / Expected
	Total	Total
# of Housing Units	0	0/7
# of Multifamily Units	0	0/7



	This Report Period			Cumulative Actual Total / Expected			
	Low	Mod	Total	Low	Mod	Total Low/	Mod%
# of Households	0	0	0	0/0	0/7	0/7	0
# Renter Households	0	0	0	0/0	0/7	0/7	0

### **Activity Locations**

No Activity Locations found.

### **Other Funding Sources Budgeted - Detail**

### No Other Match Funding Sources Found

#### **Other Funding Sources**

No Other Funding Sources Found Total Other Funding Sources



DR2H-09-122 New Construction - Broadstone Pointe LP

#### Activitiy Category:

#### Affordable Rental Housing (KRW and Ike Grants Only)

**Project Number:** 

DR2H-09-122

Projected Start Date: 08/13/2010

Benefit Type: Direct ( HouseHold )

#### National Objective: Low/Mod

Activity Status: Under Way Project Title:

Broadstone Pointe, LP

Projected End Date: 08/13/2012

### Completed Activity Actual End Date:

#### **Responsible Organization:**

Broadstone Pointe, LP

Overall	Apr 1 thru Jun 30, 2012	To Date
Total Projected Budget from All Sources	N/A	\$500,000.00
Total Budget	\$500,000.00	\$500,000.00
Total Obligated	\$500,000.00	\$500,000.00
Total Funds Drawdown	\$495,000.00	\$495,000.00
Program Funds Drawdown	\$495,000.00	\$495,000.00
Program Income Drawdown	\$0.00	\$0.00
Program Income Received	\$0.00	\$0.00
Total Funds Expended	\$0.00	\$0.00
Broadstone Pointe, LP	\$0.00	\$0.00
Match Contributed	\$0.00	\$0.00

#### **Activity Description:**

Affordable Rental Housing (KRW and Ike Grants Only)

#### **Location Description:**

Brownsburg, Hendricks County, IN

#### **Activity Progress Narrative:**

Continue market outreach to lease out final CDBG-D unit

#### **Accomplishments Performance Measures**

No Accomplishments Performance Measures found.

#### **Beneficiaries Performance Measures**

No Beneficiaries Performance Measures found.



### No Other Match Funding Sources Found

#### **Other Funding Sources**

No Other Funding Sources Found Total Other Funding Sources



### DR2H-09-124A Administration - Cannelton & Neighbors Development

Activitiy Category:	Activity Status:	
Administration	Under Way	
Project Number:	Project Title:	
DR2H-09-124	CANDO Apartments	
Projected Start Date:	Projected End Date:	
01/07/2009	07/31/2011	
Benefit Type:	Completed Activity Actual	End Date:
National Objective:	Responsible Organization:	
N/A	Cannelton & Neigbors Developm	nent Org Inc
Overall	Apr 1 thru Jun 30, 2012	To Date
Overall Total Projected Budget from All Sources	<b>Apr 1 thru Jun 30, 2012</b> N/A	<b>To Date</b> \$32,500.00
	•	
Total Projected Budget from All Sources	N/A	\$32,500.00
Total Projected Budget from All Sources Total Budget	N/A \$0.00	\$32,500.00 \$32,500.00
Total Projected Budget from All Sources Total Budget Total Obligated	N/A \$0.00 \$0.00	\$32,500.00 \$32,500.00 \$32,500.00
Total Projected Budget from All Sources Total Budget Total Obligated Total Funds Drawdown	N/A \$0.00 \$0.00 \$5,000.00	\$32,500.00 \$32,500.00 \$32,500.00 \$32,500.00
Total Projected Budget from All Sources Total Budget Total Obligated Total Funds Drawdown Program Funds Drawdown	N/A \$0.00 \$0.00 \$5,000.00 \$5,000.00	\$32,500.00 \$32,500.00 \$32,500.00 \$32,500.00 \$32,500.00
Total Projected Budget from All Sources Total Budget Total Obligated Total Funds Drawdown Program Funds Drawdown Program Income Drawdown	N/A \$0.00 \$5,000.00 \$5,000.00 \$0.00	\$32,500.00 \$32,500.00 \$32,500.00 \$32,500.00 \$32,500.00 \$0.00

#### **Activity Description:**

Local adminiatraion funds

#### **Location Description:**

Cannelton, Perry County, IN

**Activity Progress Narrative:** 

### **Accomplishments Performance Measures**

No Accomplishments Performance Measures found.

### **Beneficiaries Performance Measures**

#### No Beneficiaries Performance Measures found.



### No Other Match Funding Sources Found

#### **Other Funding Sources**

No Other Funding Sources Found Total Other Funding Sources



### DR2H-09-126A New Construction - Northtown Village Townhomes II

Activitiy Category:	Activity Status:	
Construction of new housing	Completed	
Project Number:	Project Title:	
DR2H-09-126	Northtown Village Townhomes II	IP
Projected Start Date:	Projected End Date:	
01/28/2010	12/31/2011	
Benefit Type:	Completed Activity Actual E	nd Date
Direct ( HouseHold )	oomplotou / lotting / lotual 1	
National Objective:	Responsible Organization:	
Low/Mod	Northtown Village Townhomes II	LP
Overall	Apr 1 thru Jun 30, 2012	To Date
Overall Total Projected Budget from All Sources	<b>Apr 1 thru Jun 30, 2012</b> N/A	<b>To Date</b> \$601,175.00
Total Projected Budget from All Sources	N/A	\$601,175.00
Total Projected Budget from All Sources Total Budget	N/A \$0.00	\$601,175.00 \$601,175.00
Total Projected Budget from All Sources Total Budget Total Obligated	N/A \$0.00 \$0.00	\$601,175.00 \$601,175.00 \$601,175.00
Total Projected Budget from All Sources Total Budget Total Obligated Total Funds Drawdown	N/A \$0.00 \$0.00 \$0.00	\$601,175.00 \$601,175.00 \$601,175.00 \$601,175.00
Total Projected Budget from All Sources Total Budget Total Obligated Total Funds Drawdown Program Funds Drawdown	N/A \$0.00 \$0.00 \$0.00 \$0.00	\$601,175.00 \$601,175.00 \$601,175.00 \$601,175.00 \$601,175.00
Total Projected Budget from All Sources Total Budget Total Obligated Total Funds Drawdown Program Funds Drawdown Program Income Drawdown	N/A \$0.00 \$0.00 \$0.00 \$0.00 \$0.00	\$601,175.00 \$601,175.00 \$601,175.00 \$601,175.00 \$601,175.00 \$0.00
Total Projected Budget from All Sources Total Budget Total Obligated Total Funds Drawdown Program Funds Drawdown Program Income Drawdown Program Income Received	N/A \$0.00 \$0.00 \$0.00 \$0.00 \$0.00 \$0.00	\$601,175.00 \$601,175.00 \$601,175.00 \$601,175.00 \$601,175.00 \$0.00 \$0.00

#### **Activity Description:**

Construction of new housing

#### **Location Description:**

East Chicago, Lake County, IN

**Activity Progress Narrative:** 

### **Accomplishments Performance Measures**

	This Report Period	<b>Cumulative Actual Total / Expected</b>
	Total	Total
# of Housing Units	0	50/26
# of Multifamily Units	0	50/26



	This Report Period		Cumula	<b>Cumulative Actual Total / Expected</b>			
	Low	Mod	Total	Low	Mod	Total L	.ow/Mod%
# of Households	0	0	0	50/26	0/0	50/26	100.00
# Renter Households	0	0	0	50/26	0/0	50/26	100.00

### **Activity Locations**

No Activity Locations found.

### Other Funding Sources Budgeted - Detail No Other Match Funding Sources Found

#### **Other Funding Sources**

No Other Funding Sources Found Total Other Funding Sources



DR2H-09-127A **Rehabilitation - Blue River Services** 

## **Activitiy Category:**

### Rehabilitation/reconstruction of residential structures

**Project Number:** 

DR2H-09-127

**Projected Start Date:** 07/01/2010

**Benefit Type:** Direct (HouseHold)

### National Objective: Low/Mod

**Activity Status:** Completed **Project Title:** Blue River Services, Inc. **Projected End Date:** 12/31/2011 **Completed Activity Actual End Date:** 

#### **Responsible Organization:**

Blue River Services, Inc.

Overall	Apr 1 thru Jun 30, 2012	To Date
Total Projected Budget from All Sources	N/A	\$270,341.09
Total Budget	\$0.00	\$270,341.09
Total Obligated	\$0.00	\$270,341.09
Total Funds Drawdown	\$0.00	\$270,341.09
Program Funds Drawdown	\$0.00	\$270,341.09
Program Income Drawdown	\$0.00	\$0.00
Program Income Received	\$0.00	\$0.00
Total Funds Expended	\$0.00	\$270,341.09
Match Contributed	\$0.00	\$0.00

### **Activity Description:**

Rehabilitation/reconstruction of residential structures

#### **Location Description:**

Harrison County, Corydon, IN

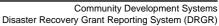
#### **Activity Progress Narrative:**

#### **Accomplishments Performance Measures**

	This Report Period	<b>Cumulative Actual Total / Expected</b>
	Total	Total
# of Housing Units	0	12/0

#### **Beneficiaries Performance Measures**

	This Report Period		<b>Cumulative Actual Total / Expected</b>				
	Low	Mod	Total	Low	Mod	Total Lo	w/Mod%
# of Households	0	0	0	12/0	0/0	12/0	100.00





### No Other Match Funding Sources Found

#### **Other Funding Sources**

No Other Funding Sources Found Total Other Funding Sources



DR2H-09-127B **Relocation - Blue River Services, Inc.** 

Activitiy Category:	Activity Status:
Relocation payments and assistance	Completed
Project Number:	Project Title:
DR2H-09-127	Blue River Services, Inc.
Projected Start Date:	Projected End Date:
07/01/2010	12/31/2011
Benefit Type: Direct(HouseHold)	Completed Activity Actual End Date:
National Objective:	Responsible Organization:

Low/Mod

### Responsible Organization:

Blue River Services, Inc.

Overall	Apr 1 thru Jun 30, 2012	To Date	
Total Projected Budget from All Sources	N/A	\$1,658.91	
Total Budget	\$0.00	\$1,658.91	
Total Obligated	\$0.00	\$1,658.91	
Total Funds Drawdown	\$0.00	\$1,658.91	
Program Funds Drawdown	\$0.00	\$1,658.91	
Program Income Drawdown	\$0.00	\$0.00	
Program Income Received	\$0.00	\$0.00	
Total Funds Expended	\$0.00	\$1,658.91	
Match Contributed	\$0.00	\$0.00	

#### **Activity Description:**

Relocation payments and assistance

#### **Location Description:**

Harrison County, Croydon, IN

#### **Activity Progress Narrative:**

### **Accomplishments Performance Measures**

No Accomplishments Performance Measures found.

#### **Beneficiaries Performance Measures**

	This Report Period			Cumulative Actual Total / Expected			
	Low	Mod	Total	Low	Mod	Total Lo	w/Mod%
# of Households	0	0	0	5/0	0/0	5/0	100.00



## No Other Match Funding Sources Found

#### **Other Funding Sources**

No Other Funding Sources Found Total Other Funding Sources





DR2H-09-128A Rehabilitation - Barton Apartments

## Activitiy Category:

#### Affordable Rental Housing (KRW and Ike Grants Only)

**Project Number:** 

DR2H-09-128

#### **Projected Start Date:**

08/12/2010

#### Benefit Type: Direct ( HouseHold )

#### National Objective: Low/Mod

Activity Status: Under Way Project Title: Barton Apartments Projected End Date: 02/28/2012 Completed Activity Actual End Date:

#### **Responsible Organization:**

Indianapolis Housing Agency

Overall	Apr 1 thru Jun 30, 2012	To Date
Total Projected Budget from All Sources	N/A	\$200,000.00
Total Budget	\$0.00	\$200,000.00
Total Obligated	\$0.00	\$200,000.00
Total Funds Drawdown	\$0.00	\$195,000.00
Program Funds Drawdown	\$0.00	\$195,000.00
Program Income Drawdown	\$0.00	\$0.00
Program Income Received	\$0.00	\$0.00
Total Funds Expended	\$94,046.50	\$195,000.00
Indianapolis Housing Agency	\$94,046.50	\$195,000.00
Match Contributed	\$0.00	\$0.00

## **Activity Description:**

Rehabilitation/reconstruction of residential structures

## **Location Description:**

Indianapolis, Marion County, IN

## **Activity Progress Narrative:**

Currently, Barton Annex Apartments with Mattcon Construction: Construction on the common areas started June 2010 and it is 100 percent complete. The project includes the renovation of common

>spaces (no units), including bathrooms, community areas, office spaces and hallways. Replacement of flooring, ceiling tiles, lighting, kitchen cabinets, appliances, bathroom fixtures and furniture will also occur.

>Currently, Barton Tower Apartments with Sheil Sexton, Inc.: Construction started August 2010 and is scheduled for completion July 22, 2012. We have started construction on 246 units and 207 units are

>complete. The project contains 246 residential units and 5 office spaces. The renovation is

>divided into 9 phases. The first phase included 37 units; the second phase included 57 units. The third phase includes 38 units and these units were completed in November, 2011. Phase 4 is 76 residential units and Phase 5 is 39 units, scheduled for completion July 27, 2012. Phase 6 is the midtown office renovation which is complete. Phase 7 is the first floor common areas, computer lab and additional

>office spaces. Phase 8 is the 15 floor common areas and community kitchen. Phase 9 is the laundry rooms. Phases 6-9 are scheduled for completion July 27, 2012. The 38 unit of the first phase will remain

>utilized as construction office/space and will be turned over at the end of the renovation contract. The

>building's plumbing and heating systems are being replaced, as such all units are receiving new

>plumbing fixtures. The units will also receive new kitchen cabinets, flooring, paint, blinds, entrance doors and a new electronic



## **Accomplishments Performance Measures**

No Accomplishments Performance Measures found.

## **Beneficiaries Performance Measures**

No Beneficiaries Performance Measures found.

## **Activity Locations**

No Activity Locations found.

# Other Funding Sources Budgeted - Detail

#### No Other Match Funding Sources Found

#### Other Funding Sources No Other Funding Sources Found Total Other Funding Sources



## DR2H-09-129A Acquisition - Village at Whitewater

Activitiy Category:	Activity Status:		
Acquisition - general	Completed		
Project Number:	Project Title:		
DR2H-09-129	Village at Whitewater LP		
Projected Start Date:	Projected End Date:		
09/15/2010	08/31/2011		
Benefit Type: Direct(HouseHold)	Completed Activity Actual End Date:		
National Objective:	Responsible Organization:		
Low/Mod	Village at Whitewater LP		
Overall	Apr 1 thru Jun 30, 2012	To Date	
Overall Total Projected Budget from All Sources	<b>Apr 1 thru Jun 30, 2012</b> N/A	<b>To Date</b> \$300,000.00	
Total Projected Budget from All Sources	N/A	\$300,000.00	
Total Projected Budget from All Sources Total Budget	N/A \$0.00	\$300,000.00 \$300,000.00	
Total Projected Budget from All Sources Total Budget Total Obligated	N/A \$0.00 \$0.00	\$300,000.00 \$300,000.00 \$300,000.00	
Total Projected Budget from All Sources Total Budget Total Obligated Total Funds Drawdown	N/A \$0.00 \$0.00 \$0.00	\$300,000.00 \$300,000.00 \$300,000.00 \$300,000.00	
Total Projected Budget from All Sources Total Budget Total Obligated Total Funds Drawdown Program Funds Drawdown	N/A \$0.00 \$0.00 \$0.00 \$0.00	\$300,000.00 \$300,000.00 \$300,000.00 \$300,000.00 \$300,000.00	
Total Projected Budget from All Sources Total Budget Total Obligated Total Funds Drawdown Program Funds Drawdown Program Income Drawdown	N/A \$0.00 \$0.00 \$0.00 \$0.00 \$0.00	\$300,000.00 \$300,000.00 \$300,000.00 \$300,000.00 \$300,000.00 \$0.00	

#### **Activity Description:**

Acquisition

## **Location Description:**

Richmond, Wayne County, IN

#### **Activity Progress Narrative:**

## **Accomplishments Performance Measures**

No Accomplishments Performance Measures found.

## **Beneficiaries Performance Measures**

	This Report Period		Cumulative Actual Total / Expected				
	Low	Mod	Total	Low	Mod	Total Lo	w/Mod%
# of Households	0	0	0	22/54	32/0	54/54	100.00



## No Other Match Funding Sources Found

#### **Other Funding Sources**

No Other Funding Sources Found Total Other Funding Sources





DR2H-09-129B New Construction - Village at Whitewater

#### Activitiy Category:

#### Affordable Rental Housing (KRW and Ike Grants Only)

**Project Number:** 

DR2H-09-129

Projected Start Date: 09/15/2010

Benefit Type:

Direct ( HouseHold )

#### National Objective: Low/Mod

Activity Status: Completed Project Title: Village at Whitewater LP Projected End Date: 08/31/2011

Completed Activity Actual End Date:

#### **Responsible Organization:**

Village at Whitewater LP

Overall	Apr 1 thru Jun 30, 2012	To Date
Total Projected Budget from All Sources	N/A	\$4,136,899.00
Total Budget	\$0.00	\$4,136,899.00
Total Obligated	\$0.00	\$4,136,899.00
Total Funds Drawdown	\$0.00	\$4,131,899.00
Program Funds Drawdown	\$0.00	\$4,131,899.00
Program Income Drawdown	\$0.00	\$0.00
Program Income Received	\$0.00	\$0.00
Total Funds Expended	\$1,179,710.15	\$4,131,899.00
Village at Whitewater LP	\$1,179,710.15	\$4,131,899.00
Match Contributed	\$0.00	\$0.00

#### **Activity Description:**

Construction of new housing

#### **Location Description:**

Richmond, Wayne County, IN

## **Activity Progress Narrative:**

## **Accomplishments Performance Measures**

	This Report Period	Cumulative Actual Total / Expected
	Total	Total
# of Housing Units	0	54/54
# of Multifamily Units	0	54/54

## **Beneficiaries Performance Measures**

This Report Period			Cumulative Actual Total / Ex		Expected	
Low	Mod	Total	Low	Mod	Total Low/Mod%	
	654					



# of Households	0	0	0	22/54	32/0	54/54	100.00
Activity Locations							
No Activity Locations four	nd.						
Other Funding Sources	Budgeted -	Detail					
No Other Match Funding S	•						
Other Funding Sources						А	mount
No Other Funding Sources Found							



Total Other Funding Sources

DR2H-09-130A Administration - Housing Opportunities

Activitiy Category:	Activity Status:	
Administration	Under Way	
Project Number:	Project Title:	
DR2H-09-130	Housing Opportunities Inc	
Projected Start Date:	Projected End Date:	
08/13/2010	02/28/2012	
Benefit Type: ( )	Completed Activity Actual Er	nd Date:
National Objective:	<b>Responsible Organization:</b>	
N/A	Housing Opportunities Inc	
Overall	Apr 1 thru Jun 30, 2012	To Date
Overall Total Projected Budget from All Sources	<b>Apr 1 thru Jun 30, 2012</b> N/A	<b>To Date</b> \$6,262.00
Total Projected Budget from All Sources	N/A	\$6,262.00
Total Projected Budget from All Sources Total Budget	N/A \$0.00	\$6,262.00 \$6,262.00
Total Projected Budget from All Sources Total Budget Total Obligated	N/A \$0.00 \$0.00	\$6,262.00 \$6,262.00 \$6,262.00
Total Projected Budget from All Sources Total Budget Total Obligated Total Funds Drawdown	N/A \$0.00 \$0.00 \$0.00	\$6,262.00 \$6,262.00 \$6,262.00 \$6,262.00
Total Projected Budget from All Sources Total Budget Total Obligated Total Funds Drawdown Program Funds Drawdown	N/A \$0.00 \$0.00 \$0.00 \$0.00	\$6,262.00 \$6,262.00 \$6,262.00 \$6,262.00 \$6,262.00
Total Projected Budget from All Sources Total Budget Total Obligated Total Funds Drawdown Program Funds Drawdown Program Income Drawdown	N/A \$0.00 \$0.00 \$0.00 \$0.00 \$0.00	\$6,262.00 \$6,262.00 \$6,262.00 \$6,262.00 \$6,262.00 \$0.00
Total Projected Budget from All Sources Total Budget Total Obligated Total Funds Drawdown Program Funds Drawdown Program Income Drawdown Program Income Received	N/A \$0.00 \$0.00 \$0.00 \$0.00 \$0.00 \$0.00	\$6,262.00 \$6,262.00 \$6,262.00 \$6,262.00 \$6,262.00 \$0.00 \$0.00

#### **Activity Description:**

Local administration

#### **Location Description:**

LaPorte County, IN

#### **Activity Progress Narrative:**

No activity this quarter.

## **Accomplishments Performance Measures**

No Accomplishments Performance Measures found.

## **Beneficiaries Performance Measures**



Activity Locations					
Address	City	County	State	Zip	Status / Accept
			Indiana	-	Not Validated / N
Other Funding Sources Budgete No Other Match Funding Sources F					
Other Funding Sources					Amount
No Other Funding Sources Found					
Total Other Funding Sources					



DR2H-09-130B Rehabiltation - Housing Opportunities

#### Activitiy Category:

#### Affordable Rental Housing (KRW and Ike Grants Only)

**Project Number:** 

DR2H-09-130

Projected Start Date:

08/13/2010

Benefit Type: Direct ( HouseHold )

#### National Objective: Low/Mod

Activity Status: Under Way Project Title: Housing Opportunities Inc Projected End Date: 02/28/2011 Completed Activity Actual End Date:

#### **Responsible Organization:**

Housing Opportunities Inc

Overall	Apr 1 thru Jun 30, 2012	To Date
Total Projected Budget from All Sources	N/A	\$214,260.00
Total Budget	\$0.00	\$214,260.00
Total Obligated	\$0.00	\$214,260.00
Total Funds Drawdown	\$41,373.33	\$119,017.99
Program Funds Drawdown	\$41,373.33	\$119,017.99
Program Income Drawdown	\$0.00	\$0.00
Program Income Received	\$0.00	\$0.00
Total Funds Expended	\$119,017.99	\$119,017.99
Housing Opportunities Inc	\$119,017.99	\$119,017.99
Match Contributed	\$0.00	\$0.00

#### **Activity Description:**

Rehabilitation/reconstruction of residential structures

#### **Location Description:**

LaPorte County, IN

#### **Activity Progress Narrative:**

Rehabb is just about done, we have some minor details that need to be finished and the project will be complete.

## **Accomplishments Performance Measures**

No Accomplishments Performance Measures found.

## **Beneficiaries Performance Measures**



## No Other Match Funding Sources Found

#### **Other Funding Sources**

No Other Funding Sources Found Total Other Funding Sources





## DR2H-09-130C Relocation - Housing Opportunities

Activitiy Category:	Activity Status:
Relocation payments and assistance	Under Way
Project Number:	Project Title:
DR2H-09-130	Housing Opportunities Inc
Projected Start Date:	Projected End Date:
08/13/2010	02/28/2012
Benefit Type: Direct(HouseHold)	Completed Activity Actual End Date:
National Objective:	Responsible Organization:
Low/Mod	Housing Opportunities Inc

Overall	Apr 1 thru Jun 30, 2012	To Date
Total Projected Budget from All Sources	N/A	\$2,400.00
Total Budget	\$0.00	\$2,400.00
Total Obligated	\$0.00	\$2,400.00
Total Funds Drawdown	\$0.00	\$0.00
Program Funds Drawdown	\$0.00	\$0.00
Program Income Drawdown	\$0.00	\$0.00
Program Income Received	\$0.00	\$0.00
Total Funds Expended	\$0.00	\$0.00
Housing Opportunities Inc	\$0.00	\$0.00
Match Contributed	\$0.00	\$0.00

#### **Activity Description:**

Relocation payments and assistance

#### **Location Description:**

LaPorte County, IN

#### **Activity Progress Narrative:**

No activity this quarter.

## **Accomplishments Performance Measures**

No Accomplishments Performance Measures found.

## **Beneficiaries Performance Measures**



## No Other Match Funding Sources Found

#### **Other Funding Sources**

No Other Funding Sources Found Total Other Funding Sources



DR2H-09-131A **Administration - Fountain View Apts** 

Activitiy Category:	Activity Status:		
Administration	Under Way		
Project Number:	Project Title:		
DR2H-09-131	Fountain View Sr Apts		
Projected Start Date:	Projected End Date:		
07/22/2010	01/31/2012		
Benefit Type:	Completed Activity Actual End Date		
National Objective:	Responsible Organization:		
N/A	Southeast Neighborhood Development Ind		
Overall	Apr 1 thru Jun 30, 2012	To Date	
Total Projected Budget from All Sources	N/A	\$10,000	
Total Budget	\$0.00	\$10,000	
Total Obligated	\$0.00	\$10,000	
Total Funds Drawdown	\$0.00	\$10,000	

Overall	Apr 1 thru Jun 30, 2012	To Date
Total Projected Budget from All Sources	N/A	\$10,000.00
Total Budget	\$0.00	\$10,000.00
Total Obligated	\$0.00	\$10,000.00
Total Funds Drawdown	\$0.00	\$10,000.00
Program Funds Drawdown	\$0.00	\$10,000.00
Program Income Drawdown	\$0.00	\$0.00
Program Income Received	\$0.00	\$0.00
Total Funds Expended	\$0.00	\$8,142.53
Southeast Neighborhood Development Inc	\$0.00	\$8,142.53
Match Contributed	\$0.00	\$0.00

#### **Activity Description:**

Local Administration

#### **Location Description:**

Indianapolis, Marion County, IN

#### **Activity Progress Narrative:**

Working on project close out and completion.

## **Accomplishments Performance Measures**

No Accomplishments Performance Measures found.

## **Beneficiaries Performance Measures**



Activity Locations					
Address	City	County	State	Zip	Status / Accept
			Indiana	-	Not Validated / N
Other Funding Sources Budgeter No Other Match Funding Sources Fo					
Other Funding Sources					Amount
No Other Funding Sources Found					
Total Other Funding Sources					



DR2H-09-131B Rehabilitation - Fountain View Apts

## Activitiy Category:

#### Affordable Rental Housing (KRW and Ike Grants Only)

**Project Number:** 

DR2H-09-131

## Projected Start Date:

07/22/2010

#### Benefit Type: Direct ( HouseHold )

#### National Objective: Low/Mod

Activity Status: Under Way Project Title: Fountain View Sr Apts Projected End Date: 01/31/2012 Completed Activity Actual End Date:

#### **Responsible Organization:**

Southeast Neighborhood Development Inc

Overall	Apr 1 thru Jun 30, 2012	To Date
Total Projected Budget from All Sources	N/A	\$1,187,569.00
Total Budget	\$7,569.00	\$1,187,569.00
Total Obligated	\$7,569.00	\$1,187,569.00
Total Funds Drawdown	\$89,613.71	\$1,128,370.90
Program Funds Drawdown	\$89,613.71	\$1,128,370.90
Program Income Drawdown	\$0.00	\$0.00
Program Income Received	\$0.00	\$0.00
Total Funds Expended	\$0.00	\$74,206.00
Southeast Neighborhood Development Inc	\$0.00	\$74,206.00
Match Contributed	\$0.00	\$0.00

#### **Activity Description:**

Rehabilitation/reconstruction of residential structures

#### **Location Description:**

Indianapolis, Marion County, IN

#### **Activity Progress Narrative:**

Construction is complete.

## **Accomplishments Performance Measures**

No Accomplishments Performance Measures found.

## **Beneficiaries Performance Measures**



## No Other Match Funding Sources Found

#### **Other Funding Sources**

No Other Funding Sources Found Total Other Funding Sources





## DR2H-09-131C Relocation - Fountain View Apts

Activitiy Category:
Relocation payments and assistance
Project Number:
DR2H-09-131

Projected Start Date: 07/22/2010

Benefit Type: Direct ( HouseHold )

National Objective: Low/Mod

## Activity Status: Under Way Project Title: Fountain View Sr Apts Projected End Date: 01/31/2012 Completed Activity Actual End Date:

#### **Responsible Organization:**

Southeast Neighborhood Development Inc

Overall	Apr 1 thru Jun 30, 2012	To Date
Total Projected Budget from All Sources	N/A	\$2,431.00
Total Budget	(\$7,569.00)	\$2,431.00
Total Obligated	(\$7,569.00)	\$2,431.00
Total Funds Drawdown	\$0.00	\$1,723.50
Program Funds Drawdown	\$0.00	\$1,723.50
Program Income Drawdown	\$0.00	\$0.00
Program Income Received	\$0.00	\$0.00
Total Funds Expended	\$0.00	\$0.00
Match Contributed	\$0.00	\$0.00

#### **Activity Description:**

Relocation payments and assistance

## **Location Description:**

Indianapolis, Marion County, IN

## **Activity Progress Narrative:**

## **Accomplishments Performance Measures**

No Accomplishments Performance Measures found.

## **Beneficiaries Performance Measures**



## No Other Match Funding Sources Found

#### **Other Funding Sources**

No Other Funding Sources Found Total Other Funding Sources



DR2H-09-132A Rehabilitation - SO 38th St LLC

## Activitiy Category:

#### Affordable Rental Housing (KRW and Ike Grants Only)

**Project Number:** 

DR2H-09-132

Projected Start Date:

07/26/2011

Benefit Type: Direct ( HouseHold )

#### National Objective: Low/Mod

Activity Status: Under Way Project Title: SO 38th Street LLC Projected End Date: 07/26/2013 Completed Activity Actual End Date:

#### **Responsible Organization:**

SO 38th Street LLC

Overall	Apr 1 thru Jun 30, 2012	To Date
Total Projected Budget from All Sources	N/A	\$5,630,000.00
Total Budget	\$0.00	\$5,630,000.00
Total Obligated	\$0.00	\$5,630,000.00
Total Funds Drawdown	\$503,440.88	\$2,925,991.17
Program Funds Drawdown	\$503,440.88	\$2,925,991.17
Program Income Drawdown	\$0.00	\$0.00
Program Income Received	\$0.00	\$0.00
Total Funds Expended	\$2,174,644.69	\$2,925,991.17
SO 38th Street LLC	\$2,174,644.69	\$2,925,991.17
Match Contributed	\$0.00	\$0.00

## **Activity Description:**

Rehabilitation/reconstruction of residential structures

## **Location Description:**

Indianapolis, Marion County, IN

#### **Activity Progress Narrative:**

This quarter we finish leasing building 58. Building 49 has been completed and is 100% occupied. Building 48 has been completed and 10 of the 12 units are occupied; the last 2 are move ins for 7/1/2012. The rest of the building are under construction with a 10 31-2012 project completion.

## **Accomplishments Performance Measures**

	This Report Period	Cumulative Actual Total / Expected
	Total	Total
# of Housing Units	0	28/235
# of Multifamily Units	0	28/235



## **Beneficiaries Performance Measures**

		This Report Period		Cumula	Cumulative Actual Total / Expected		
	Low	Mod	Total	Low	Mod	Total L	.ow/Mod%
# of Households	0	0	0	17/0	11/235	28/235	100.00
# Renter Households	0	0	0	17/0	11/235	28/235	100.00

## **Activity Locations**

No Activity Locations found.

## Other Funding Sources Budgeted - Detail No Other Match Funding Sources Found

## Other Funding Sources

No Other Funding Sources Found Total Other Funding Sources



DR2H-09-133A New Construction - East Village of Avondale

#### Activitiy Category:

#### Affordable Rental Housing (KRW and Ike Grants Only)

**Project Number:** 

DR2H-09-133

#### **Projected Start Date:**

12/15/2010

#### Benefit Type: Direct ( HouseHold )

#### National Objective: Low/Mod

Activity Status: Under Way Project Title: East Village at Avondale Projected End Date: 08/01/2012

## Completed Activity Actual End Date:

#### **Responsible Organization:**

East Village at Avondale LP

Overall	Apr 1 thru Jun 30, 2012	To Date
Total Projected Budget from All Sources	N/A	\$3,376,553.00
Total Budget	\$0.00	\$3,376,553.00
Total Obligated	\$0.00	\$3,376,553.00
Total Funds Drawdown	\$0.00	\$3,371,553.00
Program Funds Drawdown	\$0.00	\$3,371,553.00
Program Income Drawdown	\$0.00	\$0.00
Program Income Received	\$0.00	\$0.00
Total Funds Expended	\$0.00	\$0.00
East Village at Avondale LP	\$0.00	\$0.00
Match Contributed	\$0.00	\$0.00

## **Activity Description:**

Construction of new housing

## **Location Description:**

Indianapolis, Marion County, IN

## **Activity Progress Narrative:**

The funds will be used to pay costs to construction a 248 unit (173 units at 60% AMI and under and 75 units above 80% AMI) project including common area and leasing space to provide affordable housing for qualified residents. Construction is approximately 99.16% complete.

## **Accomplishments Performance Measures**

#### No Accomplishments Performance Measures found.



## **Beneficiaries Performance Measures**

No Beneficiaries Performance Measures found.

## **Activity Locations**

No Activity Locations found.

## **Other Funding Sources Budgeted - Detail**

No Other Match Funding Sources Found

#### Other Funding Sources No Other Funding Sources Found Total Other Funding Sources



DR2H-09-134A Administration - Grace Lutheran Community

Activitiy Category:	Activity Status:		
Administration	Under Way		
Project Number:	Project Title:		
DR2H-09-134	Grace Lutheran Community		
Projected Start Date:	Projected End Date:		
12/31/2010	06/30/2012		
Benefit Type:	Completed Activity Actual End Date:		
()			
National Objective:	Responsible Organization:		
N/A	Miami Valley Lutheran Housing Association of IN VII, Inc		
Overall	Apr 1 thru Jun 30, 2012	To Date	
Total Projected Budget from All Sources	N/A	\$10,000.00	
Total Budget	\$0.00	\$10,000.00	
Total Obligated	\$0.00	\$10,000.00	
Total Funds Drawdown	\$0.00	\$4,000.00	
Program Funds Drawdown	\$0.00	\$4,000.00	
	φ0.00	φ-,000.00	
Program Income Drawdown	\$0.00 \$0.00	\$0.00	
Program Income Drawdown Program Income Received			

\$0.00

\$0.00

# Match Contributed

#### **Activity Description:**

Local Administration

#### **Location Description:**

Greensburg, Decatur County, IN

#### **Activity Progress Narrative:**

Final \$6,000 drawn down for Admin for this quarter.

## **Accomplishments Performance Measures**

No Accomplishments Performance Measures found.

Miami Valley Lutheran Housing Association of IN VII, Inc

#### **Beneficiaries Performance Measures**

No Beneficiaries Performance Measures found.

\$2,000.00

\$0.00



Activity Locations					
Address	City	County	State	Zip	Status / Accept
			Indiana	-	Not Validated / N
Other Funding Sources Budge No Other Match Funding Sources					
Other Funding Sources					Amount
No Other Funding Sources Found					
Total Other Funding Sources					



DR2H-09-134B Rehabilitation - Grace Lutheran Community

#### Activitiy Category:

Affordable Rental Housing (KRW and Ike Grants Only)

**Project Number:** 

DR2H-09-134

**Projected Start Date:** 

12/31/2010

Benefit Type: Direct ( HouseHold )

#### National Objective: Low/Mod

Activity Status: Under Way Project Title: Grace Lutheran Community Projected End Date: 06/30/2012

**Completed Activity Actual End Date:** 

#### **Responsible Organization:**

Miami Valley Lutheran Housing Association of IN VII, Inc

Overall	Apr 1 thru Jun 30, 2012	To Date
Total Projected Budget from All Sources	N/A	\$644,423.62
Total Budget	\$1,812.62	\$644,423.62
Total Obligated	\$1,812.62	\$644,423.62
Total Funds Drawdown	\$193,145.00	\$461,335.00
Program Funds Drawdown	\$193,145.00	\$461,335.00
Program Income Drawdown	\$0.00	\$0.00
Program Income Received	\$0.00	\$0.00
Total Funds Expended	\$415,640.00	\$461,335.00
Miami Valley Lutheran Housing Association of IN VII, Inc	\$415,640.00	\$461,335.00
Match Contributed	\$0.00	\$0.00

#### **Activity Description:**

Rehabilitation/reconstruction of residential structures

## **Location Description:**

Greensburg, Decatur County, IN

## **Activity Progress Narrative:**

\$376,233.62 drawn down for Rehabilitation this quarter. \$357,233.62 was paid to the contractor and \$7,117.00 was paid to the architect. \$11,736.62 paid out for developer fees. Construction 100% complete.

## **Accomplishments Performance Measures**

No Accomplishments Performance Measures found.

## **Beneficiaries Performance Measures**



## No Other Match Funding Sources Found

#### **Other Funding Sources**

No Other Funding Sources Found Total Other Funding Sources



DR2H-09-134C Relocation - Grace Lutheran Community

Activitiy Category:	Activity Status:
Relocation payments and assistance	Under Way
Project Number:	Project Title:
DR2H-09-134	Grace Lutheran Community
Projected Start Date:	Projected End Date:
12/31/2010	06/30/2012
Benefit Type: Direct(HouseHold)	Completed Activity Actual End Date:
National Objective:	Responsible Organization:

Low/Mod

Miami Valley Lutheran Housing Association of IN VII, Inc

Overall	Apr 1 thru Jun 30, 2012	To Date
Total Projected Budget from All Sources	N/A	\$1,187.38
Total Budget	(\$1,812.62)	\$1,187.38
Total Obligated	(\$1,812.62)	\$1,187.38
Total Funds Drawdown	\$544.07	\$1,050.30
Program Funds Drawdown	\$544.07	\$1,050.30
Program Income Drawdown	\$0.00	\$0.00
Program Income Received	\$0.00	\$0.00
Total Funds Expended	\$506.23	\$506.23
Miami Valley Lutheran Housing Association of IN VII, Inc	\$506.23	\$506.23
Match Contributed	\$0.00	\$0.00

#### **Activity Description:**

Relocation payments and assistance

#### **Location Description:**

Greensburg, Decatur County, IN

#### **Activity Progress Narrative:**

\$681.15 paid to assist with meals for the residents during the construction process. All construction is complete.

#### **Accomplishments Performance Measures**

No Accomplishments Performance Measures found.

### **Beneficiaries Performance Measures**



## No Other Match Funding Sources Found

#### **Other Funding Sources**

No Other Funding Sources Found Total Other Funding Sources



## DR2HB-011-001A Administration - City of Jeffersonville

Activitiy Category:	Activity Status:	
Administration	Under Way	
Project Number:	Project Title:	
DR2HB-011-001	City of Jeffersonville	
Projected Start Date:	Projected End Date:	
01/01/2011	12/31/2012	
Benefit Type:	Completed Activity Actual End Date:	
National Objective:	Responsible Organization:	
N/A	Jeffersonville, City of	
Overall	Apr 1 thru Jun 30, 2012	To Date
Overall	April unu Juli 30, 2012	TO Date
Total Projected Budget from All Sources	N/A	\$96,900.00
Total Projected Budget from All Sources	N/A	\$96,900.00
Total Projected Budget from All Sources Total Budget	N/A \$0.00	\$96,900.00 \$96,900.00
Total Projected Budget from All Sources Total Budget Total Obligated	N/A \$0.00 \$0.00	\$96,900.00 \$96,900.00 \$96,900.00
Total Projected Budget from All Sources Total Budget Total Obligated Total Funds Drawdown	N/A \$0.00 \$0.00 \$0.00	\$96,900.00 \$96,900.00 \$96,900.00 \$11,206.22
Total Projected Budget from All Sources Total Budget Total Obligated Total Funds Drawdown Program Funds Drawdown	N/A \$0.00 \$0.00 \$0.00 \$0.00	\$96,900.00 \$96,900.00 \$96,900.00 \$11,206.22 \$11,206.22
Total Projected Budget from All Sources Total Budget Total Obligated Total Funds Drawdown Program Funds Drawdown Program Income Drawdown	N/A \$0.00 \$0.00 \$0.00 \$0.00 \$0.00	\$96,900.00 \$96,900.00 \$11,206.22 \$11,206.22 \$0.00
Total Projected Budget from All Sources Total Budget Total Obligated Total Funds Drawdown Program Funds Drawdown Program Income Drawdown Program Income Received	N/A \$0.00 \$0.00 \$0.00 \$0.00 \$0.00 \$0.00 \$0.00	\$96,900.00 \$96,900.00 \$11,206.22 \$11,206.22 \$0.00 \$0.00

## **Activity Description:**

Local administration

## **Location Description:**

City of Jeffersonville, Clark County, IN

## **Activity Progress Narrative:**

During this quarter, appointments were set for relocation, moving expenses and replacement payment calculations. Continue to work through final purchase offers for remaining homes.

## **Accomplishments Performance Measures**

No Accomplishments Performance Measures found.

## **Beneficiaries Performance Measures**



Activity Locations					
Address	City	County	State	Zip	Status / Accept
			Indiana	-	Not Validated / N
Other Funding Sources Budgete No Other Match Funding Sources F					
Other Funding Sources					Amount
No Other Funding Sources Found					
Total Other Funding Sources					



Activitiy Category:	Activity Status:	
Acquisition - buyout of residential properties	Under Way	
Project Number:	Project Title:	
DR2HB-011-001	City of Jeffersonville	
Projected Start Date:	Projected End Date:	
01/01/2011	12/31/2012	
Benefit Type: Direct(HouseHold)	Completed Activity Actual End Date:	
National Objective:	Responsible Organization:	
Low/Mod	Jeffersonville, City of	
Overall	Apr 1 thru Jun 30, 2012	To Date
Total Projected Budget from All Sources	N/A	\$909,000.00
	<b>AA AA</b>	\$909,000.00
Total Budget	\$0.00	φυσυ,συσ.συ
Total Budget Total Obligated	\$0.00 \$0.00	\$909,000.00
-	• • • •	
Total Obligated	\$0.00	\$909,000.00
Total Obligated Total Funds Drawdown	\$0.00 \$0.00	\$909,000.00 \$63,978.00
Total Obligated Total Funds Drawdown Program Funds Drawdown	\$0.00 \$0.00 \$0.00	\$909,000.00 \$63,978.00 \$63,978.00
Total Obligated Total Funds Drawdown Program Funds Drawdown Program Income Drawdown	\$0.00 \$0.00 \$0.00 \$0.00	\$909,000.00 \$63,978.00 \$63,978.00 \$0.00
Total Obligated Total Funds Drawdown Program Funds Drawdown Program Income Drawdown Program Income Received	\$0.00 \$0.00 \$0.00 \$0.00 \$0.00	\$909,000.00 \$63,978.00 \$63,978.00 \$0.00 \$0.00

#### **Activity Description:**

Acquisition - buyout of residential properties

#### **Location Description:**

City of Jeffersonville, Clark County, IN

#### **Activity Progress Narrative:**

During this quarter, purchase offers were delivered and accepted by mailed out and accepted by 2 households. Relocation is pending upon approval. Continue preparing final offers for remaining homes. Additional offers anticipated next quarter.on

#### **Accomplishments Performance Measures**

No Accomplishments Performance Measures found.

#### **Beneficiaries Performance Measures**



## No Other Match Funding Sources Found

#### **Other Funding Sources**

No Other Funding Sources Found Total Other Funding Sources



## DR2HB-011-002A Administration - Town of Remington

Activitiy Category:	Activity Status:	
Administration	Under Way	
Project Number:	Project Title:	
DR2HB-011-002	Town of Remington	
Projected Start Date:	Projected End Date:	
07/28/2011	06/30/2014	
Benefit Type:	Completed Activity Actual End Date:	
National Objective:	Responsible Organization:	
N/A	Remington, Town of	
Overall	Apr 1 thru Jun 30, 2012	To Date
Overall Total Projected Budget from All Sources	<b>Apr 1 thru Jun 30, 2012</b> N/A	<b>To Date</b> \$21,236.35
- · · · · · ·		
Total Projected Budget from All Sources	N/A	\$21,236.35
Total Projected Budget from All Sources Total Budget	N/A \$21,236.35	\$21,236.35 \$21,236.35
Total Projected Budget from All Sources Total Budget Total Obligated	N/A \$21,236.35 \$21,236.35	\$21,236.35 \$21,236.35 \$21,236.35
Total Projected Budget from All Sources Total Budget Total Obligated Total Funds Drawdown	N/A \$21,236.35 \$21,236.35 \$0.00	\$21,236.35 \$21,236.35 \$21,236.35 \$0.00
Total Projected Budget from All Sources Total Budget Total Obligated Total Funds Drawdown Program Funds Drawdown	N/A \$21,236.35 \$21,236.35 \$0.00 \$0.00	\$21,236.35 \$21,236.35 \$21,236.35 \$0.00 \$0.00
Total Projected Budget from All Sources Total Budget Total Obligated Total Funds Drawdown Program Funds Drawdown Program Income Drawdown	N/A \$21,236.35 \$21,236.35 \$0.00 \$0.00 \$0.00	\$21,236.35 \$21,236.35 \$21,236.35 \$0.00 \$0.00 \$0.00
Total Projected Budget from All Sources Total Budget Total Obligated Total Funds Drawdown Program Funds Drawdown Program Income Drawdown Program Income Received	N/A \$21,236.35 \$21,236.35 \$0.00 \$0.00 \$0.00 \$0.00	\$21,236.35 \$21,236.35 \$21,236.35 \$0.00 \$0.00 \$0.00 \$0.00

## **Activity Description:**

Local administration

## **Location Description:**

Town of Remington, Jasper County, IN

## **Activity Progress Narrative:**

During this quarter, properties were assessed and finalized purchase prices were established using final appraisals. Preparing final purchase offers for homes. Preparation of bid documents for demolition

## **Accomplishments Performance Measures**

No Accomplishments Performance Measures found.

## **Beneficiaries Performance Measures**



## No Other Match Funding Sources Found

#### **Other Funding Sources**

No Other Funding Sources Found Total Other Funding Sources





Activitiy Category:	Activity Status:	
Acquisition - buyout of residential properties	Under Way	
Project Number:	Project Title:	
DR2HB-011-002	Town of Remington	
Projected Start Date:	Projected End Date:	
07/28/2011	06/30/2014	
Benefit Type: ( )	Completed Activity Actual End Date:	
National Objective:	Responsible Organization:	
Low/Mod	Remington, Town of	
Overall	Apr 1 thru Jun 30, 2012	To Date
Overall Total Projected Budget from All Sources	<b>Apr 1 thru Jun 30, 2012</b> N/A	<b>To Date</b> \$403,490.65
Total Projected Budget from All Sources	N/A	\$403,490.65
Total Projected Budget from All Sources Total Budget	N/A \$403,490.65	\$403,490.65 \$403,490.65
Total Projected Budget from All Sources Total Budget Total Obligated	N/A \$403,490.65 \$403,490.65	\$403,490.65 \$403,490.65 \$403,490.65
Total Projected Budget from All Sources Total Budget Total Obligated Total Funds Drawdown	N/A \$403,490.65 \$403,490.65 \$2,350.00	\$403,490.65 \$403,490.65 \$403,490.65 \$2,350.00
Total Projected Budget from All Sources Total Budget Total Obligated Total Funds Drawdown Program Funds Drawdown	N/A \$403,490.65 \$403,490.65 \$2,350.00 \$2,350.00	\$403,490.65 \$403,490.65 \$403,490.65 \$2,350.00 \$2,350.00
Total Projected Budget from All Sources Total Budget Total Obligated Total Funds Drawdown Program Funds Drawdown Program Income Drawdown	N/A \$403,490.65 \$403,490.65 \$2,350.00 \$2,350.00 \$0.00	\$403,490.65 \$403,490.65 \$403,490.65 \$2,350.00 \$2,350.00 \$0.00
Total Projected Budget from All Sources Total Budget Total Obligated Total Funds Drawdown Program Funds Drawdown Program Income Drawdown Program Income Received	N/A \$403,490.65 \$403,490.65 \$2,350.00 \$2,350.00 \$0.00 \$0.00	\$403,490.65 \$403,490.65 \$403,490.65 \$2,350.00 \$2,350.00 \$0.00 \$0.00

#### **Activity Description:**

Acquisition - buyout of residential properties

#### **Location Description:**

Town of Remington, Jasper County, IN

#### **Activity Progress Narrative:**

Title searches and appraisals completed on all four homes. Working towards preparing purchase offers to be delivered. Once accepted, demolition procurement will begin.

## **Accomplishments Performance Measures**

No Accomplishments Performance Measures found.

#### **Beneficiaries Performance Measures**



### No Other Match Funding Sources Found

#### **Other Funding Sources**

No Other Funding Sources Found Total Other Funding Sources





### DR2HB-011-003A Administration - Town of DeMotte

Activitiy Category:	Activity Status:	
Administration	Under Way	
Project Number:	Project Title:	
DR2HB-011-003	Town of DeMotte	
Projected Start Date:	Projected End Date:	
02/06/2012	12/31/2012	
Benefit Type:	Completed Activity Actual I	End Date:
()		
National Objective:	Responsible Organization:	
N/A	Town of DeMotte	
Overall	Apr 1 thru Jun 30, 2012	To Date
Overall Total Projected Budget from All Sources	<b>Apr 1 thru Jun 30, 2012</b> N/A	<b>To Date</b> \$13,796.50
- · · · · ·		
Total Projected Budget from All Sources	N/A	\$13,796.50
Total Projected Budget from All Sources Total Budget	N/A \$13,796.50	\$13,796.50 \$13,796.50
Total Projected Budget from All Sources Total Budget Total Obligated	N/A \$13,796.50 \$13,796.50	\$13,796.50 \$13,796.50 \$13,796.50
Total Projected Budget from All Sources Total Budget Total Obligated Total Funds Drawdown	N/A \$13,796.50 \$13,796.50 \$0.00	\$13,796.50 \$13,796.50 \$13,796.50 \$0.00
Total Projected Budget from All Sources Total Budget Total Obligated Total Funds Drawdown Program Funds Drawdown	N/A \$13,796.50 \$13,796.50 \$0.00 \$0.00	\$13,796.50 \$13,796.50 \$13,796.50 \$0.00 \$0.00
Total Projected Budget from All Sources Total Budget Total Obligated Total Funds Drawdown Program Funds Drawdown Program Income Drawdown	N/A \$13,796.50 \$13,796.50 \$0.00 \$0.00 \$0.00	\$13,796.50 \$13,796.50 \$13,796.50 \$0.00 \$0.00 \$0.00
Total Projected Budget from All Sources Total Budget Total Obligated Total Funds Drawdown Program Funds Drawdown Program Income Drawdown Program Income Received	N/A \$13,796.50 \$13,796.50 \$0.00 \$0.00 \$0.00 \$0.00	\$13,796.50 \$13,796.50 \$13,796.50 \$0.00 \$0.00 \$0.00 \$0.00 \$0.00

### **Activity Description:**

Local administration

### **Location Description:**

Town of DeMotte, Jasper, IN

#### **Activity Progress Narrative:**

During this quarter, title searches and appraisals were completed for two homes (1201 and 1209 Begonia). Final purchase offers will be in place next quarter. Prep for eventual demolition bid process.

### **Accomplishments Performance Measures**

No Accomplishments Performance Measures found.

### **Beneficiaries Performance Measures**



### No Other Match Funding Sources Found

#### **Other Funding Sources**

No Other Funding Sources Found Total Other Funding Sources



Grantee Activity Number: Activity Title: DR2HB-011-003B Homeowner Buy Out - Town of DeMotte

Activitiy Category:	Activity Status:		
Acquisition - buyout of residential properties	Under Way		
Project Number:	Project Title:		
DR2HB-011-003	Town of DeMotte		
Projected Start Date:	Projected End Date:		
02/06/2012	12/31/2012		
Benefit Type: ( )	Completed Activity Actual I	End Date:	
National Objective:	Responsible Organization:		
Low/Mod	Town of DeMotte		
Overall Total Projected Budget from All Sources	<b>Apr 1 thru Jun 30, 2012</b> N/A	<b>To Date</b> \$262,133.50	
Total Budget	\$262,133.50	\$262,133.50	
Total Obligated	\$262,133.50	\$262,133.50	
Total Funds Drawdown	\$1,620.00	\$1,620.00	
Program Funds Drawdown	\$1,620.00	\$1,620.00	
Program Income Drawdown	\$0.00	\$0.00	
Program Income Received	\$0.00	\$0.00	
Total Funds Expended	\$1,620.00	\$1,620.00	
Town of DeMotte	\$1,620.00	\$1,620.00	
Match Contributed	\$0.00	\$0.00	

#### **Activity Description:**

Acquisition - buyout of residential properties

#### **Location Description:**

Town of DeMotte, Jasper County, IN

#### **Activity Progress Narrative:**

Title searches and appraisals completed for 1201 and 1209 Begonia. Working towards completion of final purchase offers. Acquisitions anticipated next quarter.

#### **Accomplishments Performance Measures**

No Accomplishments Performance Measures found.

#### **Beneficiaries Performance Measures**



### No Other Match Funding Sources Found

#### **Other Funding Sources**

No Other Funding Sources Found Total Other Funding Sources





# DR2OR-009-020A Administration - Affordable Housing

Activitiy Category:	Activity Status:	
Administration	Completed	
Project Number:	Project Title:	
DR2OR-009-020	Affordable Housing Corporation	
Projected Start Date:	Projected End Date:	
11/01/2010	10/31/2011	
Benefit Type:	Completed Activity Actual E	nd Date:
()		
National Objective:	Responsible Organization:	
N/A	The Affordable Housing Corporation of Marion, I	
Overall	Apr 1 thru Jun 30, 2012	To Date
Total Projected Budget from All Sources	N/A	\$2,240.78
Total Budget	(\$2,496.82)	\$2,240.78
Total Obligated	(\$2,496.82)	\$2,240.78
Total Funds Drawdown	\$0.00	\$2,240.78
Program Funds Drawdown	\$0.00	\$2,240.78
Program Income Drawdown	\$0.00	\$0.00
Program Income Received	\$0.00	\$0.00
Total Funds Expended	\$0.00	\$0.00
Match Contributed	\$0.00	\$0.00

### **Activity Description:**

Local administraton

#### **Location Description:**

Marion, Grant County, IN

#### **Activity Progress Narrative:**

### **Accomplishments Performance Measures**

No Accomplishments Performance Measures found.

### **Beneficiaries Performance Measures**



### No Other Match Funding Sources Found

#### **Other Funding Sources**

No Other Funding Sources Found Total Other Funding Sources



## DR2OR-009-020B Rehabilitation - Affordable Housing

# Activitiy Category:

# Rehabilitation/reconstruction of residential structures

Project Number: DR2OR-009-020

# Projected Start Date:

11/01/2010

Benefit Type: Direct ( HouseHold )

#### National Objective: Low/Mod

Activity Status: Completed Project Title: Affordable Housing Corporation Projected End Date: 10/31/2011 Completed Activity Actual End Date:

#### **Responsible Organization:**

The Affordable Housing Corporation of Marion, IN

Overall	Apr 1 thru Jun 30, 2012	To Date
Total Projected Budget from All Sources	N/A	\$44,856.54
Total Budget	(\$45,157.46)	\$44,856.54
Total Obligated	(\$45,157.46)	\$44,856.54
Total Funds Drawdown	\$0.00	\$44,856.54
Program Funds Drawdown	\$0.00	\$44,856.54
Program Income Drawdown	\$0.00	\$0.00
Program Income Received	\$0.00	\$0.00
Total Funds Expended	\$0.00	\$0.00
Match Contributed	\$0.00	\$0.00

### **Activity Description:**

Rehabilitation/reconstruction of residential structures

### **Location Description:**

Marion, Grant County, IN

### **Activity Progress Narrative:**

### **Accomplishments Performance Measures**

# of Properties	This Report Period Total 0	Cumulative Actual Total / Expected Total 5/9
	This Report Period Total	Cumulative Actual Total / Expected Total
# of Housing Units	0	5/9
# of Singlefamily Units	0	5/9





### **Beneficiaries Performance Measures**

	This Report Period		Cumula	Cumulative Actual Total / Expected			
	Low	Mod	Total	Low	Mod	Total L	ow/Mod%
# of Households	0	0	0	5/9	0/0	5/9	100.00
# Owner Households	0	0	0	5/9	0/0	5/9	100.00

### **Activity Locations**

No Activity Locations found.

### **Other Funding Sources Budgeted - Detail**

### No Other Match Funding Sources Found

#### **Other Funding Sources**

No Other Funding Sources Found Total Other Funding Sources



## DR2OR-009-021A Administration - AREA IV

Activitiy Category:	Activity Status:	
Administration	Completed	
Project Number:	Project Title:	
DR2OR-009-021	AREA IV Agency	
Projected Start Date:	Projected End Date:	
11/01/2010	10/31/2011	
Benefit Type:	Completed Activity Actual	End Date:
()		
National Objective:	Responsible Organization:	
N/A	AREA IV Agency on Aging & Community Action Program	
Overall	Apr 1 thru Jun 30, 2012	To Date
Overall Total Projected Budget from All Sources	<b>Apr 1 thru Jun 30, 2012</b> N/A	<b>To Date</b> \$6,355.00
Total Projected Budget from All Sources	N/A	\$6,355.00
Total Projected Budget from All Sources Total Budget	N/A \$0.00	\$6,355.00 \$6,355.00
Total Projected Budget from All Sources Total Budget Total Obligated	N/A \$0.00 \$0.00	\$6,355.00 \$6,355.00 \$6,355.00
Total Projected Budget from All Sources Total Budget Total Obligated Total Funds Drawdown	N/A \$0.00 \$0.00 \$0.00	\$6,355.00 \$6,355.00 \$6,355.00 \$6,355.00
Total Projected Budget from All Sources Total Budget Total Obligated Total Funds Drawdown Program Funds Drawdown	N/A \$0.00 \$0.00 \$0.00 \$0.00	\$6,355.00 \$6,355.00 \$6,355.00 \$6,355.00 \$6,355.00
Total Projected Budget from All Sources Total Budget Total Obligated Total Funds Drawdown Program Funds Drawdown Program Income Drawdown	N/A \$0.00 \$0.00 \$0.00 \$0.00 \$0.00	\$6,355.00 \$6,355.00 \$6,355.00 \$6,355.00 \$6,355.00 \$0.00

#### **Activity Description:**

Local Administration

#### **Location Description:**

Lafayette, Tippecanoe County, IN

#### **Activity Progress Narrative:**

### **Accomplishments Performance Measures**

No Accomplishments Performance Measures found.

### **Beneficiaries Performance Measures**



### No Other Match Funding Sources Found

#### **Other Funding Sources**

No Other Funding Sources Found Total Other Funding Sources





Grantee Activity Number: Activity Title:

### DR2OR-009-021B Rehabilitation - AREA IV

### Activitiy Category:

#### Rehabilitation/reconstruction of residential structures

Project Number:

DR2OR-009-021

#### **Projected Start Date:**

11/01/2010

Benefit Type: Direct ( HouseHold )

#### National Objective: Low/Mod

Activity Status: Completed Project Title: AREA IV Agency Projected End Date: 10/31/2011 Completed Activity Actual End Date:

#### **Responsible Organization:**

AREA IV Agency on Aging & Community Action Program

Overall	Apr 1 thru Jun 30, 2012	To Date
Total Projected Budget from All Sources	N/A	\$120,751.00
Total Budget	\$0.00	\$120,751.00
Total Obligated	\$0.00	\$120,751.00
Total Funds Drawdown	\$0.00	\$120,751.00
Program Funds Drawdown	\$0.00	\$120,751.00
Program Income Drawdown	\$0.00	\$0.00
Program Income Received	\$0.00	\$0.00
Total Funds Expended	\$0.00	\$37,255.00
Match Contributed	\$0.00	\$0.00

### **Activity Description:**

Rehabilitation/reconstruction of residential structures

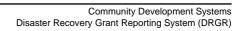
### **Location Description:**

Lafayette, Tippecanoe County, IN

### **Activity Progress Narrative:**

### **Accomplishments Performance Measures**

	This Report Period	<b>Cumulative Actual Total / Expected</b>
	Total	Total
# of Properties	0	11/12
	This Report Period	Cumulative Actual Total / Expected
	Total	Total
# of Housing Units	0	11/12
# of Singlefamily Units	0	11/12
•	0	11/12





## **Beneficiaries Performance Measures**

	This Report Period		Cumula	tive Actual Tota	I / Expected	ected	
	Low	Mod	Total	Low	Mod	Total L	ow/Mod%
# of Households	0	0	0	11/12	0/0	11/12	100.00
# Owner Households	0	0	0	11/12	0/0	11/12	100.00

### **Activity Locations**

No Activity Locations found.

### **Other Funding Sources Budgeted - Detail**

### No Other Match Funding Sources Found

#### **Other Funding Sources**

No Other Funding Sources Found Total Other Funding Sources



### DR2OR-009-023A Administration - Community Action of Western IN

Activitiy Category:	Activity Status:		
Administration	Completed		
Project Number:	Project Title:		
DR2OR-009-023	Community Action of Western IN		
Projected Start Date:	Projected End Date:		
11/01/2010	- 10/31/2011		
Benefit Type:	Completed Activity Actual E	nd Date:	
()			
National Objective:	Responsible Organization:		
N/A	Community Action Program Inc of Western IN		
Overall	Apr 1 thru Jun 30, 2012	To Date	
Total Projected Budget from All Sources	N/A	\$6,875.00	
Total Budget	\$0.00	\$6,875.00	
Total Obligated	\$0.00	\$6,875.00	
	ψ0.00	φ0,070.00	
Total Funds Drawdown	\$0.00	\$6,875.00	
Total Funds Drawdown Program Funds Drawdown	Ŧ		
	\$0.00	\$6,875.00	
Program Funds Drawdown	\$0.00 \$0.00	\$6,875.00 \$6,875.00	
Program Funds Drawdown Program Income Drawdown	\$0.00 \$0.00 \$0.00	\$6,875.00 \$6,875.00 \$0.00	
Program Funds Drawdown Program Income Drawdown Program Income Received	\$0.00 \$0.00 \$0.00 \$0.00	\$6,875.00 \$6,875.00 \$0.00 \$0.00	

#### **Activity Description:**

Local Administration

#### **Location Description:**

Covington, Fountain County, IN

#### **Activity Progress Narrative:**

### **Accomplishments Performance Measures**

No Accomplishments Performance Measures found.

### **Beneficiaries Performance Measures**



### No Other Match Funding Sources Found

#### **Other Funding Sources**

No Other Funding Sources Found Total Other Funding Sources





Activitiy Category:	Activity Status:	
Rehabilitation/reconstruction of residential structures	Completed	
Project Number:	Project Title:	
DR2OR-009-023	Community Action of Western IN	
Projected Start Date:	Projected End Date:	
11/01/2010	10/31/2011	
Benefit Type: Direct ( HouseHold )	Completed Activity Actual	End Date:
National Objective:	Responsible Organization:	
Low/Mod	Community Action Program Inc	of Western IN
Overall	Apr 1 thru Jun 30, 2012	To Date
Total Projected Budget from All Sources	N/A	\$130,633.0
Total Budget	\$0.00	\$130,633.0

Total Projected Budget from All Sources	N/A	\$130,633.00
Total Budget	\$0.00	\$130,633.00
Total Obligated	\$0.00	\$130,633.00
Total Funds Drawdown	\$0.00	\$130,633.00
Program Funds Drawdown	\$0.00	\$130,633.00
Program Income Drawdown	\$0.00	\$0.00
Program Income Received	\$0.00	\$0.00
Total Funds Expended	\$0.00	\$118,599.39

\$0.00

#### **Activity Description:**

**Match Contributed** 

Rehabilitation/reconstruction of residential structures

#### **Location Description:**

Covington, Fountain County, IN

#### **Activity Progress Narrative:**

#### **Accomplishments Performance Measures**

No Accomplishments Performance Measures found.

#### **Beneficiaries Performance Measures**

No Beneficiaries Performance Measures found.

\$0.00



### No Other Match Funding Sources Found

#### **Other Funding Sources**

No Other Funding Sources Found Total Other Funding Sources



### DR2OR-009-024A Administration - Community Action of Evansville

Activitiy Category:	Activity Status:		
Administration	Completed		
Project Number:	Project Title:		
DR2OR-009-024	Community Action of Evansville	& Vanderburgh Co	
Projected Start Date:	Projected End Date:		
11/01/2010	10/31/2011		
Benefit Type:	Completed Activity Actual	End Date:	
()			
National Objective:	Responsible Organization:		
N/A	Community Action Program of Evansville & Vanderburgh		
Overall	Apr 1 thru Jun 30, 2012	To Date	
Total Projected Budget from All Sources	N/A	\$5,767.00	
Total Budget	\$0.00	\$5,767.00	
Total Obligated	\$0.00	\$5,767.00	
Total Funds Drawdown	\$1,170.23	\$5,767.00	
Program Funds Drawdown	\$1,170.23	\$5,767.00	
Program Income Drawdown	\$0.00	\$0.00	
Program Income Received	\$0.00	\$0.00	
Total Funds Expended	\$0.00	\$0.00	
Match Contributed	\$0.00	\$0.00	

#### **Activity Description:**

Local Administration

#### **Location Description:**

Evansville, Vanderburgh County, IN

#### **Activity Progress Narrative:**

### **Accomplishments Performance Measures**

No Accomplishments Performance Measures found.

### **Beneficiaries Performance Measures**



### No Other Match Funding Sources Found

#### **Other Funding Sources**

No Other Funding Sources Found Total Other Funding Sources



# DR2OR-009-024B Rehabilitation - Community Action of Evansville

Activitiy Category:	Activity Status:		
Rehabilitation/reconstruction of residential structures	Completed		
Project Number:	Project Title:		
DR2OR-009-024	Community Action of Evansville & Vanderburgh Co		
Projected Start Date:	Projected End Date:		
11/01/2010	10/31/2011		
Benefit Type: Direct(HouseHold)	Completed Activity Actual En	d Date:	
National Objective:	Responsible Organization:		
Low/Mod	Community Action Program of Evansville & Vanderburg		
Overall	Apr 1 thru Jun 30, 2012	To Date	
Total Projected Budget from All Sources	N/A	\$77,083.23	
Total Budget	(\$32,505.77)	\$77,083.23	
Total Obligated	(\$32,505.77)	\$77,083.23	
Total Funds Drawdown	\$30,929.07	\$77,083.23	
Program Funds Drawdown	\$30,929.07	\$77,083.23	
Program Income Drawdown	\$0.00	\$0.00	
Program Income Received	\$0.00	\$0.00	
Total Funds Expended	\$0.00	\$0.00	

\$0.00

#### Match Contributed

#### **Activity Description:**

Rehabilitation/reconstruction of residential structures

# **Location Description:**

Evansville, Vanderburgh County, IN

#### **Activity Progress Narrative:**

#### **Accomplishments Performance Measures**

	This Report Period	Cumulative Actual Total / Expected
	Total	Total
# of Properties	0	7/10
	This Report Period	Cumulative Actual Total / Expected
	Total	Total
# of Housing Units	0	7/10
# of Singlefamily Units	0	7/10

\$0.00



## **Beneficiaries Performance Measures**

		This Report Per	riod	Cumula	ative Actual Tota	I / Expected	
	Low	Mod	Total	Low	Mod	Total L	.ow/Mod%
# of Households	0	0	0	6/10	1/0	7/10	100.00
# Owner Households	0	0	0	6/10	1/0	7/10	100.00

### **Activity Locations**

No Activity Locations found.

## **Other Funding Sources Budgeted - Detail**

### No Other Match Funding Sources Found

#### **Other Funding Sources**

No Other Funding Sources Found Total Other Funding Sources



# DR2OR-009-025A Administration - Community & Family Services

Activitiy Category:	Activity Status:				
Administration	Completed				
Project Number:	Project Title:				
DR2OR-009-025	community & Family Services				
Projected Start Date:	Projected End Date:	ind Date:			
11/01/2010	10/31/2011				
Benefit Type:	<b>Completed Activity Actual En</b>	d Date:			
( )					
National Objective:	Responsible Organization:				
N/A	Community & Family Services, Inc				
Overall	Apr 1 thru Jun 30, 2012	To Date			
Overall Total Projected Budget from All Sources	Apr 1 thru Jun 30, 2012 N/A	<b>To Date</b> \$6,224.30			
Total Projected Budget from All Sources	N/A	\$6,224.30			
Total Projected Budget from All Sources Total Budget	N/A \$0.00	\$6,224.30 \$6,224.30			
Total Projected Budget from All Sources Total Budget Total Obligated	N/A \$0.00 \$0.00	\$6,224.30 \$6,224.30 \$6,224.30			
Total Projected Budget from All Sources Total Budget Total Obligated Total Funds Drawdown	N/A \$0.00 \$0.00 \$0.00	\$6,224.30 \$6,224.30 \$6,224.30 \$6,224.30			
Total Projected Budget from All Sources Total Budget Total Obligated Total Funds Drawdown Program Funds Drawdown	N/A \$0.00 \$0.00 \$0.00 \$0.00	\$6,224.30 \$6,224.30 \$6,224.30 \$6,224.30 \$6,224.30			
Total Projected Budget from All Sources Total Budget Total Obligated Total Funds Drawdown Program Funds Drawdown Program Income Drawdown	N/A \$0.00 \$0.00 \$0.00 \$0.00 \$0.00	\$6,224.30 \$6,224.30 \$6,224.30 \$6,224.30 \$6,224.30 \$6,224.30 \$0.00			

#### **Activity Description:**

Local Administration

#### **Location Description:**

Portland, Jay County, IN

#### **Activity Progress Narrative:**

### **Accomplishments Performance Measures**

No Accomplishments Performance Measures found.

### **Beneficiaries Performance Measures**



### No Other Match Funding Sources Found

#### **Other Funding Sources**

No Other Funding Sources Found Total Other Funding Sources



#### Activitiy Category: Rehabilitation/reconstruction of residential structures

Project Number: DR2OR-009-025

Projected Start Date: 11/01/2010

Benefit Type: Direct ( HouseHold )

#### National Objective: Low/Mod

Activity Status: Completed Project Title: community & Family Services Projected End Date: 10/31/2011 Completed Activity Actual End Date:

#### **Responsible Organization:**

Community & Family Services, Inc

Overall	Apr 1 thru Jun 30, 2012	To Date
Total Projected Budget from All Sources	N/A	\$80,011.79
Total Budget	(\$38,249.91)	\$80,011.79
Total Obligated	(\$38,249.91)	\$80,011.79
Total Funds Drawdown	\$10,004.46	\$80,011.79
Program Funds Drawdown	\$10,004.46	\$80,011.79
Program Income Drawdown	\$0.00	\$0.00
Program Income Received	\$0.00	\$0.00
Total Funds Expended	\$80,011.79	\$80,011.79
Community & Family Services, Inc	\$80,011.79	\$80,011.79
Match Contributed	\$0.00	\$0.00

### **Activity Description:**

Rehabilitation/reconstruction of residential structures

### **Location Description:**

Portland, Jay County, IN

### **Activity Progress Narrative:**

### **Accomplishments Performance Measures**

	This Report Period	<b>Cumulative Actual Total / Expected</b>
	Total	Total
# of Properties	0	7/11
	This Report Period	Cumulative Actual Total / Expected
	Total	Total
# of Housing Units	0	7/11
# of Singlefamily Units	0	7/11



## **Beneficiaries Performance Measures**

	This Report Period		Cumulative Actual Total / Expected				
	Low	Mod	Total	Low	Mod	Total Lo	w/Mod%
# of Households	0	0	0	6/11	1/0	7/11	100.00
# Owner Households	0	0	0	6/11	1/0	7/11	100.00

### **Activity Locations**

No Activity Locations found.

## **Other Funding Sources Budgeted - Detail**

### No Other Match Funding Sources Found

#### **Other Funding Sources**

No Other Funding Sources Found Total Other Funding Sources



# DR2OR-009-027A Administration - Housing Opportunities of Warsaw

Activitiy Category:	Activity Status:	
Administration	Under Way	
Project Number:	Project Title:	
DR2OR-009-027	Housing Opportunities of Warsaw	
Projected Start Date:	Projected End Date:	
11/01/2010	10/31/2011	
Benefit Type:	Completed Activity Actual E	nd Date:
National Objective:	Responsible Organization:	
N/A	Housing Opportunities of Warsaw	
Overall	Apr 1 thru Jun 30, 2012	To Date
Overall Total Projected Budget from All Sources	<b>Apr 1 thru Jun 30, 2012</b> N/A	<b>To Date</b> \$5,188.00
Total Projected Budget from All Sources	N/A	\$5,188.00
Total Projected Budget from All Sources Total Budget	N/A \$70.00	\$5,188.00 \$5,188.00
Total Projected Budget from All Sources Total Budget Total Obligated	N/A \$70.00 \$70.00	\$5,188.00 \$5,188.00 \$5,188.00
Total Projected Budget from All Sources Total Budget Total Obligated Total Funds Drawdown	N/A \$70.00 \$70.00 \$0.00	\$5,188.00 \$5,188.00 \$5,188.00 \$0.00
Total Projected Budget from All Sources Total Budget Total Obligated Total Funds Drawdown Program Funds Drawdown	N/A \$70.00 \$70.00 \$0.00 \$0.00	\$5,188.00 \$5,188.00 \$5,188.00 \$0.00 \$0.00
Total Projected Budget from All Sources Total Budget Total Obligated Total Funds Drawdown Program Funds Drawdown Program Income Drawdown	N/A \$70.00 \$70.00 \$0.00 \$0.00 \$0.00	\$5,188.00 \$5,188.00 \$5,188.00 \$0.00 \$0.00 \$0.00

### **Activity Description:**

Local Administration

#### **Location Description:**

Warsaw, Kosciusko County, IN

#### **Activity Progress Narrative:**

### **Accomplishments Performance Measures**

No Accomplishments Performance Measures found.

### **Beneficiaries Performance Measures**



### No Other Match Funding Sources Found

#### **Other Funding Sources**

No Other Funding Sources Found Total Other Funding Sources



## DR2OR-009-027B Rehabilitation - Housing Opportunities of Warsaw

Activitiy Category:
Rehabilitation/reconstruction of residential structures
Project Number:
DR2OR-009-027
Projected Start Date:
11/01/2010
Benefit Type: Direct(HouseHold)
National Objective:
Low/Mod

Activity Status: Under Way Project Title: Housing Opportunities of Warsaw Projected End Date: 10/31/2011 Completed Activity Actual End Date:

#### **Responsible Organization:**

Housing Opportunities of Warsaw

Overall Total Projected Budget from All Sources	<b>Apr 1 thru Jun 30, 2012</b> N/A	<b>To Date</b> \$85,047.06
Total Budget	(\$12,210.94)	\$85,047.06
Total Obligated	(\$12,210.94)	\$85,047.06
Total Funds Drawdown	\$0.00	\$84,917.71
Program Funds Drawdown	\$0.00	\$84,917.71
Program Income Drawdown	\$0.00	\$0.00
Program Income Received	\$0.00	\$0.00
Total Funds Expended	\$0.00	\$0.00
Match Contributed	\$0.00	\$0.00

#### **Activity Description:**

Rehabilitation/reconstruction of residential structures

#### **Location Description:**

Warsaw, Kosciusko County, IN

#### **Activity Progress Narrative:**

### **Accomplishments Performance Measures**

	This Report Period	Cumulative Actual Total / Expected
	Total	Total
# of Housing Units	0	14/10
# of Singlefamily Units	0	14/10

#### **Beneficiaries Performance Measures**

	This Repo	ort Period		Cumulative Actu	al Total / Expect	ted
Low		Mod	Total	Low	Mod	Total Low/Mod%



# of Households	0	0	0	14/10	0/0	14/10	100.00
# Owner Households	0	0	0	14/10	0/0	14/10	100.00

# **Activity Locations**

No Activity Locations found.

# **Other Funding Sources Budgeted - Detail**

### No Other Match Funding Sources Found

#### **Other Funding Sources**

No Other Funding Sources Found Total Other Funding Sources





## DR2OR-009-028A Administration - Human Services

Activitiy Category:	Activity Status:	
Administration	Completed	
Project Number:	Project Title:	
DR2OR-009-028	Human Services Inc	
Projected Start Date:	Projected End Date:	
11/01/2010	10/31/2011	
Benefit Type: ()	Completed Activity Actual En	d Date:
National Objective:	Responsible Organization:	
N/A	Human Services Inc	
Quarrell		To Data
Overall	Apr 1 thru Jun 30, 2012	To Date
Total Projected Budget from All Sources	<b>Apr 1 thru Jun 30, 2012</b> N/A	\$5,650.60
Total Projected Budget from All Sources	N/A	\$5,650.60
Total Projected Budget from All Sources Total Budget	N/A \$0.60	\$5,650.60 \$5,650.60
Total Projected Budget from All Sources Total Budget Total Obligated	N/A \$0.60 \$0.60	\$5,650.60 \$5,650.60 \$5,650.60
Total Projected Budget from All Sources Total Budget Total Obligated Total Funds Drawdown	N/A \$0.60 \$817.45	\$5,650.60 \$5,650.60 \$5,650.60 \$5,650.60
Total Projected Budget from All Sources Total Budget Total Obligated Total Funds Drawdown Program Funds Drawdown	N/A \$0.60 \$0.60 \$817.45 \$817.45	\$5,650.60 \$5,650.60 \$5,650.60 \$5,650.60 \$5,650.60
Total Projected Budget from All Sources Total Budget Total Obligated Total Funds Drawdown Program Funds Drawdown Program Income Drawdown	N/A \$0.60 \$817.45 \$817.45 \$0.00	\$5,650.60 \$5,650.60 \$5,650.60 \$5,650.60 \$5,650.60 \$5,650.60 \$0.00
Total Projected Budget from All Sources Total Budget Total Obligated Total Funds Drawdown Program Funds Drawdown Program Income Drawdown Program Income Received	N/A \$0.60 \$817.45 \$817.45 \$0.00 \$0.00	\$5,650.60 \$5,650.60 \$5,650.60 \$5,650.60 \$5,650.60 \$0.00 \$0.00

### **Activity Description:**

Local Administration

#### **Location Description:**

Columbus, Bartholomew County, IN

#### **Activity Progress Narrative:**

### **Accomplishments Performance Measures**

No Accomplishments Performance Measures found.

### **Beneficiaries Performance Measures**



## No Other Match Funding Sources Found

#### **Other Funding Sources**

No Other Funding Sources Found Total Other Funding Sources



DR2OR-009-028B Rehabilitation - Human Services

# Activitiy Category:

# Rehabilitation/reconstruction of residential structures

Project Number: DR2OR-009-028

Projected Start Date:

11/01/2010

Benefit Type: Direct ( HouseHold )

#### National Objective: Low/Mod

Activity Status: Completed Project Title: Human Services Inc Projected End Date: 10/31/2011 Completed Activity Actual End Date:

#### **Responsible Organization:**

Human Services Inc

Overall	Apr 1 thru Jun 30, 2012	To Date
Total Projected Budget from All Sources	N/A	\$107,361.40
Total Budget	\$0.00	\$107,361.40
Total Obligated	\$0.00	\$107,361.40
Total Funds Drawdown	\$5,285.57	\$107,361.40
Program Funds Drawdown	\$5,285.57	\$107,361.40
Program Income Drawdown	\$0.00	\$0.00
Program Income Received	\$0.00	\$0.00
Total Funds Expended	\$0.00	\$98,521.31
Match Contributed	\$0.00	\$0.00

### **Activity Description:**

Rehabilitation/reconstruction of residential structures

### **Location Description:**

Columbus, Bartholomew County, IN

### **Activity Progress Narrative:**

### **Accomplishments Performance Measures**

	This Report Period	Cumulative Actual Total / Expected
	Total	Total
# of Properties	0	10/10
	This Report Period	Cumulative Actual Total / Expected
	Total	Total
# of Housing Units	0	10/10
# of Singlefamily Units	0	10/10



### **Beneficiaries Performance Measures**

		This Report Per	riod	Cumula	ative Actual Tota	I / Expected	
	Low	Mod	Total	Low	Mod	Total L	.ow/Mod%
# of Households	0	0	0	10/10	0/0	10/10	100.00
# Owner Households	0	0	0	10/10	0/0	10/10	100.00

### **Activity Locations**

No Activity Locations found.

## **Other Funding Sources Budgeted - Detail**

### No Other Match Funding Sources Found

#### **Other Funding Sources**

No Other Funding Sources Found Total Other Funding Sources



# DR2OR-009-029A Administration - Hoosier Uplands

Activitiy Category:	Activity Status:	
Administration	Under Way	
Project Number:	Project Title:	
DR2OR-009-029	Hoosier Uplands Economic Deve	lopment Corp
Projected Start Date:	Projected End Date:	
11/01/2010	10/31/2011	
Benefit Type:	Completed Activity Actual E	Ind Date:
()		
National Objective:	Responsible Organization:	
N/A	Hoosier Uplands Economic Development	
Overall	Apr 1 thru Jun 30, 2012	To Date
Total Projected Budget from All Sources	N/A	\$5,140.80
Total Budget	\$0.00	\$5,140.80
Total Obligated	\$0.00	\$5,140.80
Total Funds Drawdown	\$0.00	\$2,880.00
Program Funds Drawdown	\$0.00	\$2,880.00
Program Income Drawdown	\$0.00	\$0.00
Program Income Received	\$0.00	\$0.00
Total Funds Expended	\$0.00	\$2,880.00
Hoosier Uplands Economic Development Corp	\$0.00	\$2,880.00
Match Contributed	\$0.00	\$0.00

#### **Activity Description:**

Local Administration

### **Location Description:**

Mitchell, Lawrence County, IN

#### **Activity Progress Narrative:**

Final Claim has been submitted, funds disbursed, ready for monitoring.

### **Accomplishments Performance Measures**

No Accomplishments Performance Measures found.

### **Beneficiaries Performance Measures**



## No Other Match Funding Sources Found

#### **Other Funding Sources**

No Other Funding Sources Found Total Other Funding Sources



## DR2OR-009-029B Rehabilitation - Hoosier Uplands

### Activitiy Category:

#### Rehabilitation/reconstruction of residential structures

Project Number:

DR2OR-009-029

#### Projected Start Date:

11/01/2010

Benefit Type: Direct ( HouseHold )

#### National Objective: Low/Mod

# Activity Status: Under Way Project Title: Hoosier Uplands Economic Development Corp Projected End Date: 10/31/2011

Completed Activity Actual End Date:

#### **Responsible Organization:**

Hoosier Uplands Economic Development Corp

Overall	Apr 1 thru Jun 30, 2012	To Date
Total Projected Budget from All Sources	N/A	\$97,175.60
Total Budget	(\$499.60)	\$97,175.60
Total Obligated	(\$499.60)	\$97,175.60
Total Funds Drawdown	\$25,041.10	\$94,436.40
Program Funds Drawdown	\$25,041.10	\$94,436.40
Program Income Drawdown	\$0.00	\$0.00
Program Income Received	\$0.00	\$0.00
Total Funds Expended	\$0.00	\$11,645.50
Hoosier Uplands Economic Development Corp	\$0.00	\$11,645.50
Match Contributed	\$0.00	\$0.00

### **Activity Description:**

Rehabilitation/reconstruction of residential structures

### **Location Description:**

Mitchell, Lawrence County, IN

### **Activity Progress Narrative:**

Construction activities are complete. Homes have been inspected by Dave Pugh.

### **Accomplishments Performance Measures**

	This Report Period	Cumulative Actual Total / Expected
	Total	Total
# of Properties	12	24/9
	This Report Period	Cumulative Actual Total / Expected
	Total	Total
# of Housing Units	12	24/9
# of Singlefamily Units	12	24/9



	This Report Period		<b>Cumulative Actual Total / Expected</b>				
	Low	Mod	Total	Low	Mod	Total Lo	w/Mod%
# of Households	7	5	12	7/9	5/0	12/9	100.00
# Owner Households	7	5	12	7/9	5/0	12/9	100.00

### **Activity Locations**

No Activity Locations found.

# **Other Funding Sources Budgeted - Detail**

## No Other Match Funding Sources Found

#### **Other Funding Sources**

No Other Funding Sources Found Total Other Funding Sources



# Activitiy Category: Rehabilitation/reconstruction of residential structures

Project Number: DR2OR-009-030

# Projected Start Date:

11/01/2010

Benefit Type: Direct ( HouseHold )

#### National Objective: Low/Mod

Activity Status: Under Way Project Title: Indiana Builders Association Projected End Date: 10/31/2011 Completed Activity Actual End Date:

#### **Responsible Organization:**

Indiana Builders Association Inc

Overall	Apr 1 thru Jun 30, 2012	To Date
Total Projected Budget from All Sources	N/A	\$871,328.70
Total Budget	\$0.00	\$871,328.70
Total Obligated	\$0.00	\$912,305.41
Total Funds Drawdown	\$11,275.00	\$865,258.70
Program Funds Drawdown	\$11,275.00	\$865,258.70
Program Income Drawdown	\$0.00	\$0.00
Program Income Received	\$0.00	\$0.00
Total Funds Expended	\$0.00	\$85,230.00
Match Contributed	\$0.00	\$0.00

### **Activity Description:**

Rehabilitation/reconstruction of residential structures

### **Location Description:**

Indianapolis, Marion County, IN

### **Activity Progress Narrative:**

### **Accomplishments Performance Measures**

No Accomplishments Performance Measures found.

### **Beneficiaries Performance Measures**

	This Report Period		Cumulative Actual Total / Expected		xpected		
	Low	Mod	Total	Low	Mod	Total Low/	Mod%
# of Households	0	0	0	0/90	0/0	0/90	0



0

0/90

0/0

0/90

### **Activity Locations**

No Activity Locations found.

# Other Funding Sources Budgeted - Detail No Other Match Funding Sources Found

#### **Other Funding Sources**

No Other Funding Sources Found Total Other Funding Sources





# DR2OR-009-031A Administration - Interlocal Community Action

Activitiy Category:	Activity Status:		
Administration	Completed		
Project Number:	Project Title:		
DR2OR-009-031	Interlocal Community Action Progr	am	
Projected Start Date:	Projected End Date:		
11/01/2010	10/31/2011		
Benefit Type:	Completed Activity Actual End Date:		
()			
National Objective:	Responsible Organization:		
N/A	Interlocal Community Action Program Inc		
Overall	Apr 1 thru Jun 30, 2012	To Date	
Overall Total Projected Budget from All Sources	<b>Apr 1 thru Jun 30, 2012</b> N/A	<b>To Date</b> \$6,898.40	
Total Projected Budget from All Sources	N/A	\$6,898.40	
Total Projected Budget from All Sources Total Budget	N/A \$0.00	\$6,898.40 \$6,898.40	
Total Projected Budget from All Sources Total Budget Total Obligated	N/A \$0.00 \$0.00	\$6,898.40 \$6,898.40 \$6,898.40	
Total Projected Budget from All Sources Total Budget Total Obligated Total Funds Drawdown	N/A \$0.00 \$0.00 \$5,134.99	\$6,898.40 \$6,898.40 \$6,898.40 \$6,898.40	
Total Projected Budget from All Sources Total Budget Total Obligated Total Funds Drawdown Program Funds Drawdown	N/A \$0.00 \$5,134.99 \$5,134.99	\$6,898.40 \$6,898.40 \$6,898.40 \$6,898.40 \$6,898.40	
Total Projected Budget from All Sources Total Budget Total Obligated Total Funds Drawdown Program Funds Drawdown Program Income Drawdown	N/A \$0.00 \$5,134.99 \$5,134.99 \$0.00	\$6,898.40 \$6,898.40 \$6,898.40 \$6,898.40 \$6,898.40 \$6,898.40	

### **Activity Description:**

Local Administration

#### **Location Description:**

New Castle, Henry County, IN

#### **Activity Progress Narrative:**

### **Accomplishments Performance Measures**

No Accomplishments Performance Measures found.

### **Beneficiaries Performance Measures**



# No Other Match Funding Sources Found

#### **Other Funding Sources**

No Other Funding Sources Found Total Other Funding Sources



# DR2OR-009-031B Rehabilitation - Interlocal Community Action

# Activitiy Category: Rehabilitation/reconstruction of residential structures Project Number: DR2OR-009-031 Projected Start Date: 11/01/2010 Benefit Type: Direct ( HouseHold ) National Objective: Low/Mod

Activity Status: Completed Project Title: Interlocal Community Action Program Projected End Date: 10/31/2011 Completed Activity Actual End Date:

#### **Responsible Organization:**

Interlocal Community Action Program Inc

Overall	Apr 1 thru Jun 30, 2012	To Date
Total Projected Budget from All Sources	N/A	\$131,069.60
Total Budget	\$0.00	\$131,069.60
Total Obligated	\$0.00	\$131,069.60
Total Funds Drawdown	\$0.00	\$131,069.60
Program Funds Drawdown	\$0.00	\$131,069.60
Program Income Drawdown	\$0.00	\$0.00
Program Income Received	\$0.00	\$0.00
Total Funds Expended	\$0.00	\$45,309.26
Match Contributed	\$0.00	\$0.00

#### **Activity Description:**

Rehabilitation/reconstruction of residential structures

### **Location Description:**

New Castle, Henry County, IN

### **Activity Progress Narrative:**

	This Report Period	Cumulative Actual Total / Expected
	Total	Total
# of Properties	0	12/13
	This Report Period	Cumulative Actual Total / Expected
	Total	Total
# of Housing Units	0	12/13
# of Singlefamily Units	0	12/13



	This Report Period		Cumula	<b>Cumulative Actual Total / Expected</b>			
	Low	Mod	Total	Low	Mod	Total L	.ow/Mod%
# of Households	0	0	0	12/13	0/0	12/13	100.00
# Owner Households	0	0	0	12/13	0/0	12/13	100.00

### **Activity Locations**

No Activity Locations found.

# **Other Funding Sources Budgeted - Detail**

## No Other Match Funding Sources Found

#### **Other Funding Sources**

No Other Funding Sources Found Total Other Funding Sources



## DR2OR-009-032A Administration - JobSource

Activitiy Category:	Activity Status:	
Administration	Under Way	
Project Number:	Project Title:	
DR2OR-009-032	JobSource	
Projected Start Date:	Projected End Date:	
11/01/2010	10/31/2011	
Benefit Type:	Completed Activity Actual I	End Date:
National Objective:	Responsible Organization:	
N/A	JobSource	
Overall	Apr 1 thru Jun 30, 2012	To Date
Total Projected Budget from All Sources	N/A	\$5,197.20
Total Budget	\$0.00	\$5,197.20
Total Obligated	\$0.00	\$5,197.20
Total Funds Drawdown	\$0.00	\$0.00
Program Funds Drawdown	\$0.00	\$0.00
Program Income Drawdown	\$0.00	\$0.00
Program Income Received	\$0.00	\$0.00
Total Funds Expended	\$0.00	\$0.00
JobSource	\$0.00	\$0.00
Match Contributed	\$0.00	\$0.00

### **Activity Description:**

Local Administration

#### **Location Description:**

Anderson, Madison County, IN

#### **Activity Progress Narrative:**

PROJECT IS NOW COMPLETE

### **Accomplishments Performance Measures**

No Accomplishments Performance Measures found.

### **Beneficiaries Performance Measures**



County	State	Zip	Status / Accept
	Indiana	-	Not Validated / N
			Amount
	County	· · · · · · · · · · · · · · · · · · ·	



#### Activitiy Category:

#### Rehabilitation/reconstruction of residential structures

Project Number:

DR2OR-009-032

Projected Start Date:

11/01/2010

Benefit Type: Direct ( HouseHold )

#### National Objective: Low/Mod

Activity Status:	
Under Way	

Project Title: JobSource

#### Projected End Date:

10/31/2011

### Completed Activity Actual End Date:

#### **Responsible Organization:**

JobSource

Overall	Apr 1 thru Jun 30, 2012	To Date
Total Projected Budget from All Sources	N/A	\$98,746.80
Total Budget	\$0.00	\$98,746.80
Total Obligated	\$0.00	\$98,746.80
Total Funds Drawdown	\$0.00	\$0.00
Program Funds Drawdown	\$0.00	\$0.00
Program Income Drawdown	\$0.00	\$0.00
Program Income Received	\$0.00	\$0.00
Total Funds Expended	\$0.00	\$0.00
Match Contributed	\$0.00	\$0.00

### **Activity Description:**

Rehabilitation/reconstruction of residential structures

### **Location Description:**

Anderson, Madison County, IN

### **Activity Progress Narrative:**

	This Report Period Total	Cumulative Actual Total / Expected Total
# of Properties	0	9/10
	This Report Period	Cumulative Actual Total / Expected
	Total	Total
# of Housing Units	0	9/10
# of Singlefamily Units	0	9/10



	This Report Period		Cumula	<b>Cumulative Actual Total / Expected</b>			
	Low	Mod	Total	Low	Mod	Total L	.ow/Mod%
# of Households	5	4	9	14/10	4/0	18/10	100.00
# Owner Households	5	4	9	14/10	4/0	18/10	100.00

### **Activity Locations**

No Activity Locations found.

# **Other Funding Sources Budgeted - Detail**

## No Other Match Funding Sources Found

#### **Other Funding Sources**

No Other Funding Sources Found Total Other Funding Sources



# DR2OR-009-033A Administration - Mapleton Fall Creek CDC

Activitiy Category:	Activity Status:			
Administration	Completed			
Project Number:	Project Title:			
DR2OR-009-033	Mapleton Fall Creek Community Dev Corp			
Projected Start Date:	Projected End Date:			
11/01/2010	10/31/2011			
Benefit Type:	Completed Activity Actual	End Date:		
()				
National Objective:	Responsible Organization:			
N/A	Mapleton Fall Creek Community Development Corp			
Overall	Apr 1 thru Jun 20, 2012	To Date		
Overall	Apr 1 thru Jun 30, 2012	TO Date		
Total Projected Budget from All Sources	N/A	\$5,355.00		
Total Projected Budget from All Sources	N/A	\$5,355.00		
Total Projected Budget from All Sources Total Budget	N/A \$0.00	\$5,355.00 \$5,355.00		
Total Projected Budget from All Sources Total Budget Total Obligated	N/A \$0.00 (\$0.15)	\$5,355.00 \$5,355.00 \$7,582.85		
Total Projected Budget from All Sources Total Budget Total Obligated Total Funds Drawdown	N/A \$0.00 (\$0.15) \$1,284.34	\$5,355.00 \$5,355.00 \$7,582.85 \$5,354.85		
Total Projected Budget from All Sources Total Budget Total Obligated Total Funds Drawdown Program Funds Drawdown	N/A \$0.00 (\$0.15) \$1,284.34 \$1,284.34	\$5,355.00 \$5,355.00 \$7,582.85 \$5,354.85 \$5,354.85		
Total Projected Budget from All Sources Total Budget Total Obligated Total Funds Drawdown Program Funds Drawdown Program Income Drawdown	N/A \$0.00 (\$0.15) \$1,284.34 \$1,284.34 \$0.00	\$5,355.00 \$5,355.00 \$7,582.85 \$5,354.85 \$5,354.85 \$0.00		

### **Activity Description:**

Local Administration

### **Location Description:**

Indianapolis, Marion County, IN

#### **Activity Progress Narrative:**

### **Accomplishments Performance Measures**

No Accomplishments Performance Measures found.

### **Beneficiaries Performance Measures**



# No Other Match Funding Sources Found

#### **Other Funding Sources**

No Other Funding Sources Found Total Other Funding Sources



DR2OR-009-033B Rehabilitation - Mapleton Fall Creek CDC

# Activitiy Category:

### Rehabilitation/reconstruction of residential structures

Project Number:

DR2OR-009-033

Projected Start Date:

11/01/2010

Benefit Type: Direct ( HouseHold )

#### National Objective: Low/Mod

Activity Status: Completed Project Title: Mapleton Fall Creek Community Dev Corp Projected End Date: 10/31/2011 Completed Activity Actual End Date:

#### **Responsible Organization:**

Mapleton Fall Creek Community Development Corp

Overall	Apr 1 thru Jun 30, 2012	To Date
Total Projected Budget from All Sources	N/A	\$145,721.00
Total Budget	\$1,642.00	\$145,721.00
Total Obligated	\$1,642.00	\$145,721.00
Total Funds Drawdown	\$8,528.32	\$145,721.00
Program Funds Drawdown	\$8,528.32	\$145,721.00
Program Income Drawdown	\$0.00	\$0.00
Program Income Received	\$0.00	\$0.00
Total Funds Expended	\$0.00	\$0.00
Match Contributed	\$0.00	\$0.00

### **Activity Description:**

Rehabilitation/reconstruction of residential structures

### **Location Description:**

Indianapolis, Marion County, IN

### **Activity Progress Narrative:**

	This Report Period	Cumulative Actual Total / Expected
	Total	Total
# of Properties	0	14/15
	This Report Period	Cumulative Actual Total / Expected
	Total	Total
# of Housing Units	0	14/15
# of Singlefamily Units	0	14/15



	This Report Period		Cumulative Actual Total / Expected				
	Low	Mod	Total	Low	Mod	Total Lo	w/Mod%
# of Households	0	0	0	8/15	6/0	14/15	100.00
# Owner Households	0	0	0	8/15	6/0	14/15	100.00

### **Activity Locations**

No Activity Locations found.

## **Other Funding Sources Budgeted - Detail**

## No Other Match Funding Sources Found

#### **Other Funding Sources**

No Other Funding Sources Found Total Other Funding Sources



# DR2OR-009-034A Administration - Miami County YMCA

Activitiy Category:	Activity Status:	
Administration	Under Way	
Project Number:	Project Title:	
DR2OR-009-034	Miami County YMCA	
Projected Start Date:	Projected End Date:	
11/01/2010	10/31/2011	
Benefit Type:	Completed Activity Actual I	End Date:
National Objective:	Responsible Organization:	
N/A	Miami County YMCA	
Overall	Apr 1 thru Jun 30, 2012	To Date
Total Projected Budget from All Sources	N/A	\$5,655.05
Total Budget	\$0.00	\$5,655.05
Total Obligated	\$0.00	\$5,655.05
Total Funds Drawdown	\$0.00	\$0.00
Program Funds Drawdown	\$0.00	\$0.00
Program Income Drawdown	\$0.00	\$0.00
Program Income Received	\$0.00	\$0.00
Total Funds Expended	\$0.00	\$0.00
Miami County YMCA	\$0.00	\$0.00
Match Contributed	\$0.00	\$0.00

### **Activity Description:**

Local Adminstration

### **Location Description:**

Peru, Miami County, IN

#### **Activity Progress Narrative:**

Award was monitored by IHCDA in June. IHCDA monitor confirms that the recipient of the award has just sent in some of the items that was missing during the audit last week. Final claim has not been drawn yet.

### **Accomplishments Performance Measures**

No Accomplishments Performance Measures found.

### **Beneficiaries Performance Measures**



# No Other Match Funding Sources Found

#### **Other Funding Sources**

No Other Funding Sources Found Total Other Funding Sources



DR2OR-009-034B Rehabilitation - Miami County YMCA

Activitiy Category:
Rehabilitation/reconstruction of residential structures
Project Number:

DR2OR-009-034

Projected Start Date:

11/01/2010

Benefit Type: Direct ( HouseHold )

#### National Objective: Low/Mod

Activity Status: Under Way Project Title: Miami County YMCA Projected End Date: 10/31/2011 Completed Activity Actual End Date:

#### **Responsible Organization:**

Miami County YMCA

Overall	Apr 1 thru Jun 30, 2012	To Date
Total Projected Budget from All Sources	N/A	\$107,445.95
Total Budget	\$0.00	\$107,445.95
Total Obligated	\$0.00	\$107,445.95
Total Funds Drawdown	\$72,565.93	\$72,565.93
Program Funds Drawdown	\$72,565.93	\$72,565.93
Program Income Drawdown	\$0.00	\$0.00
Program Income Received	\$0.00	\$0.00
Total Funds Expended	\$0.00	\$0.00
Miami County YMCA	\$0.00	\$0.00
Match Contributed	\$0.00	\$0.00

### **Activity Description:**

Rehabilitation/reconstruction of residential structures

### **Location Description:**

Peru, Miami County, IN

### **Activity Progress Narrative:**

Award was monitored by IHCDA in June. IHCDA monitor confirms that the recipient of the award has just sent in some of the items that was missing during the audit last week. Final claim has not been drawn yet.

	This Report Period	<b>Cumulative Actual Total / Expected</b>
	Total	Total
# of Properties	0	10/11
	This Report Period	Cumulative Actual Total / Expected
	Total	Total
# of Housing Units	0	10/11
# of Singlefamily Units	0	10/11



	This Report Period		Cumula	Cumulative Actual Total / Expected			
	Low	Mod	Total	Low	Mod	Total I	.ow/Mod%
# of Households	0	0	0	10/11	0/0	10/11	100.00
# Owner Households	0	0	0	10/11	0/0	10/11	100.00

### **Activity Locations**

No Activity Locations found.

# **Other Funding Sources Budgeted - Detail**

## No Other Match Funding Sources Found

#### **Other Funding Sources**

No Other Funding Sources Found Total Other Funding Sources



# DR2OR-009-035A Administration - Northwest IN Community Action

Activitiy Category:	Activity Status:		
Administration	Cancelled		
Project Number:	Project Title:		
DR2OR-009-035	Northwest IN Community Action		
Projected Start Date:	Projected End Date:		
11/01/2010	10/31/2011		
Benefit Type:	Completed Activity Actual Er	nd Date:	
()			
National Objective:	Responsible Organization:		
N/A	Northwest IN Community Action Corp		
Overall	Apr 1 thru Jun 30, 2012	To Date	
Overall Total Projected Budget from All Sources	<b>Apr 1 thru Jun 30, 2012</b> N/A	<b>To Date</b> \$0.00	
Total Projected Budget from All Sources	N/A	\$0.00	
Total Projected Budget from All Sources Total Budget	N/A (\$10,625.00)	\$0.00 \$0.00	
Total Projected Budget from All Sources Total Budget Total Obligated	N/A (\$10,625.00) (\$10,625.00)	\$0.00 \$0.00 \$0.00	
Total Projected Budget from All Sources Total Budget Total Obligated Total Funds Drawdown	N/A (\$10,625.00) (\$10,625.00) \$0.00	\$0.00 \$0.00 \$0.00 \$0.00	
Total Projected Budget from All Sources Total Budget Total Obligated Total Funds Drawdown Program Funds Drawdown	N/A (\$10,625.00) (\$10,625.00) \$0.00 \$0.00	\$0.00 \$0.00 \$0.00 \$0.00 \$0.00	
Total Projected Budget from All Sources Total Budget Total Obligated Total Funds Drawdown Program Funds Drawdown Program Income Drawdown	N/A (\$10,625.00) (\$10,625.00) \$0.00 \$0.00 \$0.00	\$0.00 \$0.00 \$0.00 \$0.00 \$0.00 \$0.00	

### **Activity Description:**

Local Administration

#### **Location Description:**

Crown Point, Lake County, IN

#### **Activity Progress Narrative:**

### **Accomplishments Performance Measures**

No Accomplishments Performance Measures found.

### **Beneficiaries Performance Measures**



# No Other Match Funding Sources Found

#### **Other Funding Sources**

No Other Funding Sources Found Total Other Funding Sources



### Activitiy Category: Rehabilitation/reconstruction of residential structures

Project Number: DR2OR-009-035

# Projected Start Date:

11/01/2010

Benefit Type: Direct ( HouseHold )

#### National Objective: Low/Mod

Activity Status: Cancelled Project Title: Northwest IN Community Action Projected End Date: 10/31/2011 Completed Activity Actual End Date:

### **Responsible Organization:**

Northwest IN Community Action Corp

Overall	Apr 1 thru Jun 30, 2012	To Date
Total Projected Budget from All Sources	N/A	\$0.00
Total Budget	(\$201,889.00)	\$0.00
Total Obligated	(\$201,889.00)	\$0.00
Total Funds Drawdown	\$0.00	\$0.00
Program Funds Drawdown	\$0.00	\$0.00
Program Income Drawdown	\$0.00	\$0.00
Program Income Received	\$0.00	\$0.00
Total Funds Expended	\$0.00	\$0.00
Match Contributed	\$0.00	\$0.00

### **Activity Description:**

Rehabilitation/reconstruction of residential structures

### **Location Description:**

Crown Point, Lake County, IN

### Activity Progress Narrative:

### **Accomplishments Performance Measures**

No Accomplishments Performance Measures found.

### **Beneficiaries Performance Measures**



# No Other Match Funding Sources Found

#### **Other Funding Sources**

No Other Funding Sources Found Total Other Funding Sources



# DR2OR-009-036A Administration - Lincoln Hills Development Corp

Activitiy Category:	Activity Status:	
Administration	Completed	
Project Number:	Project Title:	
DR2OR-009-036	Lincoln Hills Development Corp	
Projected Start Date:	Projected End Date:	
11/01/2010	10/31/2011	
Benefit Type:	Completed Activity Actual E	nd Date:
()		
National Objective:	Responsible Organization:	
N/A	Lincoln Hills Development Corp	
Overall	Apr 1 thru Jun 30, 2012	To Date
Overall Total Projected Budget from All Sources	<b>Apr 1 thru Jun 30, 2012</b> N/A	<b>To Date</b> \$4,859.65
Total Projected Budget from All Sources	N/A	\$4,859.65
Total Projected Budget from All Sources Total Budget	N/A \$0.00	\$4,859.65 \$4,859.65
Total Projected Budget from All Sources Total Budget Total Obligated	N/A \$0.00 \$0.00	\$4,859.65 \$4,859.65 \$4,859.65
Total Projected Budget from All Sources Total Budget Total Obligated Total Funds Drawdown	N/A \$0.00 \$0.00 \$0.00	\$4,859.65 \$4,859.65 \$4,859.65 \$4,859.65
Total Projected Budget from All Sources Total Budget Total Obligated Total Funds Drawdown Program Funds Drawdown	N/A \$0.00 \$0.00 \$0.00 \$0.00	\$4,859.65 \$4,859.65 \$4,859.65 \$4,859.65 \$4,859.65
Total Projected Budget from All Sources Total Budget Total Obligated Total Funds Drawdown Program Funds Drawdown Program Income Drawdown	N/A \$0.00 \$0.00 \$0.00 \$0.00 \$0.00	\$4,859.65 \$4,859.65 \$4,859.65 \$4,859.65 \$4,859.65 \$0.00

#### **Activity Description:**

Local Administration

#### **Location Description:**

Tell City, Perry County, IN

#### **Activity Progress Narrative:**

### **Accomplishments Performance Measures**

No Accomplishments Performance Measures found.

### **Beneficiaries Performance Measures**



# No Other Match Funding Sources Found

#### **Other Funding Sources**

No Other Funding Sources Found Total Other Funding Sources



Activitiy Category:
Rehabilitation/reconstruction of residential structures
Project Number:
DR2OR-009-036
Projected Start Date:
11/01/2010
Benefit Type: Direct(HouseHold)
National Objective:
Low/Mod

Activity Status: Completed Project Title: Lincoln Hills Development Corp Projected End Date: 10/31/2011 Completed Activity Actual End Date:

#### **Responsible Organization:**

Lincoln Hills Development Corp

Overall	Apr 1 thru Jun 30, 2012	To Date
Total Projected Budget from All Sources	N/A	\$92,333.35
Total Budget	\$0.00	\$92,333.35
Total Obligated	\$0.00	\$92,333.35
Total Funds Drawdown	\$0.00	\$92,333.35
Program Funds Drawdown	\$0.00	\$92,333.35
Program Income Drawdown	\$0.00	\$0.00
Program Income Received	\$0.00	\$0.00
Total Funds Expended	\$0.00	\$39,183.41
Match Contributed	\$0.00	\$0.00

#### **Activity Description:**

Rehabilitation/reconstruction of residential structures

#### **Location Description:**

Tell City, Perry County, IN

#### **Activity Progress Narrative:**

	This Report Period	Cumulative Actual Total / Expected
	Total	Total
# of Properties	0	9/9
	This Report Period	Cumulative Actual Total / Expected
	Total	Total
# of Housing Units	0	9/9
# of Singlefamily Units	0	9/9



	TI	his Report Perio	d	Cumula	tive Actual Tota	I / Expected	
	Low	Mod	Total	Low	Mod	Total L	.ow/Mod%
# of Households	0	0	0	8/9	1/0	10/9	90.00
# Owner Households	0	0	0	8/9	1/0	10/9	90.00

### **Activity Locations**

No Activity Locations found.

# **Other Funding Sources Budgeted - Detail**

## No Other Match Funding Sources Found

#### **Other Funding Sources**

No Other Funding Sources Found Total Other Funding Sources



# DR2OR-009-037A Administration - North Central Community Action

Activitiy Category:	Activity Status:	
Administration	Completed	
Project Number:	Project Title:	
DR2OR-009-037	North Central Community Action	
Projected Start Date:	Projected End Date:	
11/01/2010	10/31/2011	
Benefit Type:	Completed Activity Actual Er	nd Date:
National Objective:	Responsible Organization:	
N/A	North Central Community Action A	gencies Inc
Overall	Apr 1 thru Jun 30, 2012	To Date
Total Projected Budget from All Sources	N/A	\$2,708.30
Total Budget	(\$2,885.60)	\$2,708.30
Total Obligated	(\$2,885.60)	\$2,708.30
Total Funds Drawdown	\$2,708.30	\$2,708.30
Program Funds Drawdown	\$2,708.30	\$2,708.30
Program Income Drawdown	\$0.00	\$0.00
Program Income Received	\$0.00	\$0.00
Total Funds Expended	\$0.00	\$0.00
Match Contributed	\$0.00	\$0.00

### **Activity Description:**

Local Administration

#### **Location Description:**

Michigan City, LaPorte County, IN

#### **Activity Progress Narrative:**

### **Accomplishments Performance Measures**

No Accomplishments Performance Measures found.

### **Beneficiaries Performance Measures**



# No Other Match Funding Sources Found

#### **Other Funding Sources**

No Other Funding Sources Found Total Other Funding Sources



# DR2OR-009-037B Rehabilitation - North Central Community Action

# Activitiy Category: Rehabilitation/reconstruction of residential structures Project Number: DR2OR-009-037 Projected Start Date: 11/01/2010 Benefit Type: Direct ( HouseHold )

#### National Objective: Low/Mod

Activity Status: Completed Project Title: North Central Community Action Projected End Date: 10/31/2011 Completed Activity Actual End Date:

#### **Responsible Organization:**

North Central Community Action Agencies Inc

Overall	Apr 1 thru Jun 30, 2012	To Date
Total Projected Budget from All Sources	N/A	\$27,555.79
Total Budget	(\$78,728.31)	\$27,555.79
Total Obligated	(\$78,728.31)	\$27,555.79
Total Funds Drawdown	\$27,555.79	\$27,555.79
Program Funds Drawdown	\$27,555.79	\$27,555.79
Program Income Drawdown	\$0.00	\$0.00
Program Income Received	\$0.00	\$0.00
Total Funds Expended	\$0.00	\$0.00
Match Contributed	\$0.00	\$0.00

### **Activity Description:**

Rehabilitation/reconstruction of residential structures

### **Location Description:**

Michigan City, LaPorte County, IN

### **Activity Progress Narrative:**

	This Report Period Total	Cumulative Actual Total / Expected Total
# of Properties	0	4/11
	This Report Period	Cumulative Actual Total / Expected
	Total	Total
# of Housing Units	0	4/11
# of Singlefamily Units	0	4/11



	٦	This Report Per	riod	Cumula	tive Actual Tota	I / Expected	
	Low	Mod	Total	Low	Mod	Total L	.ow/Mod%
# of Households	0	0	0	4/11	0/0	4/11	100.00
# Owner Households	0	0	0	4/11	0/0	4/11	100.00

### **Activity Locations**

No Activity Locations found.

# **Other Funding Sources Budgeted - Detail**

## No Other Match Funding Sources Found

#### **Other Funding Sources**

No Other Funding Sources Found Total Other Funding Sources



# DR2OR-009-038A Administration - Ohio Valley Opportunities

Activitiy Category:	Activity Status:	
Administration	Completed	
Project Number:	Project Title:	
DR2OR-009-038	Ohio Valley Opportunities Inc	
Projected Start Date:	Projected End Date:	
11/01/2010	10/31/2011	
Benefit Type:	Completed Activity Actual Er	nd Date:
()		
National Objective:	Responsible Organization:	
N/A	Ohio Valley Opportunities Inc	
Overall	Apr 1 thru Jun 30, 2012	To Date
	N/A	\$5,044.62
Total Projected Buddet from All Sources		
Total Projected Budget from All Sources Total Budget		
Total Projected Budget from All Sources Total Budget Total Obligated	(\$12.68) (\$12.68)	\$5,044.62 \$5,044.62
Total Budget	(\$12.68)	\$5,044.62
Total Budget Total Obligated	(\$12.68) (\$12.68)	\$5,044.62 \$5,044.62
Total Budget Total Obligated Total Funds Drawdown	(\$12.68) (\$12.68) \$0.00	\$5,044.62 \$5,044.62 \$5,044.62
Total Budget Total Obligated Total Funds Drawdown Program Funds Drawdown	(\$12.68) (\$12.68) \$0.00 \$0.00	\$5,044.62 \$5,044.62 \$5,044.62 \$5,044.62
Total Budget Total Obligated Total Funds Drawdown Program Funds Drawdown Program Income Drawdown	(\$12.68) (\$12.68) \$0.00 \$0.00 \$0.00	\$5,044.62 \$5,044.62 \$5,044.62 \$5,044.62 \$0.00
Total Budget Total Obligated Total Funds Drawdown Program Funds Drawdown Program Income Drawdown Program Income Received	(\$12.68) (\$12.68) \$0.00 \$0.00 \$0.00 \$0.00	\$5,044.62 \$5,044.62 \$5,044.62 \$5,044.62 \$0.00 \$0.00

### **Activity Description:**

Local Administration

### **Location Description:**

Madison, Jefferson County, IN

#### **Activity Progress Narrative:**

### **Accomplishments Performance Measures**

No Accomplishments Performance Measures found.

### **Beneficiaries Performance Measures**



# No Other Match Funding Sources Found

#### **Other Funding Sources**

No Other Funding Sources Found Total Other Funding Sources



# DR2OR-009-038B Rehabilitation - Ohio Valley Opportunities

### Activitiy Category: Rehabilitation/reconstruction of residential structures

Project Number: DR2OR-009-038

# Projected Start Date:

11/01/2010

Benefit Type: Direct ( HouseHold )

#### National Objective: Low/Mod

Activity Status: Under Way Project Title: Ohio Valley Opportunities Inc Projected End Date: 10/31/2011 Completed Activity Actual End Date:

#### **Responsible Organization:**

Ohio Valley Opportunities Inc

Overall	Apr 1 thru Jun 30, 2012	To Date
Total Projected Budget from All Sources	N/A	\$96,088.70
Total Budget	(\$7,483.04)	\$96,088.70
Total Obligated	(\$7,483.04)	\$88,605.66
Total Funds Drawdown	\$0.00	\$88,605.66
Program Funds Drawdown	\$0.00	\$88,605.66
Program Income Drawdown	\$0.00	\$0.00
Program Income Received	\$0.00	\$0.00
Total Funds Expended	\$0.00	\$25,904.61
Match Contributed	\$0.00	\$0.00

### **Activity Description:**

Rehabilitation/reconstruction of residential structures

### **Location Description:**

Madison, Jefferson County, IN

### **Activity Progress Narrative:**

	This Report Period	<b>Cumulative Actual Total / Expected</b>
	Total	Total
# of Properties	0	12/10
	This Report Period	Cumulative Actual Total / Expected
	Total	Total
# of Housing Units	0	12/10
# of Singlefamily Units	0	12/10
<b>e</b> ,	-	



	This Report Period			Cumula	Cumulative Actual Total / Expected			
	Low	Mod	Total	Low	Mod	Total L	Total Low/Mod%	
# of Households	0	0	0	10/10	2/0	12/10	100.00	
# Owner Households	0	0	0	10/10	2/0	12/10	100.00	

### **Activity Locations**

No Activity Locations found.

# **Other Funding Sources Budgeted - Detail**

# No Other Match Funding Sources Found

#### **Other Funding Sources**

No Other Funding Sources Found Total Other Funding Sources



# DR2OR-009-040A Administration - People Working Cooperatively

Activitiy Category:	Activity Status:				
Administration	Under Way <b>Project Title:</b> People Working Cooperatively of the Midwest				
Project Number:					
DR2OR-009-040					
Projected Start Date:	Projected End Date:				
11/01/2010	10/31/2011				
Benefit Type:	Completed Activity Actual End Date:				
()					
National Objective:	Responsible Organization:				
N/A	People Working Cooperatively of the Midwest, Inc				
Overall	Apr 1 thru Jun 30, 2012	To Date			
Total Projected Budget from All Sources	N/A	\$6,948.00			
Total Budget	\$0.00	\$6,948.00			
Total Obligated	\$0.00	\$6,948.00			
Total Funds Drawdown	\$0.00	\$0.00			
Program Funds Drawdown	\$0.00	\$0.00			
Program Income Drawdown	\$0.00	\$0.00			
Program Income Received	\$0.00	\$0.00			
Total Funds Expended	\$0.00	\$0.00			
Match Contributed	\$0.00	\$0.00			

### **Activity Description:**

Local Administration

#### **Location Description:**

Dearbor, Franklin, Ohio, Switzerland, Union and Wayne Counties, IN

#### **Activity Progress Narrative:**

### **Accomplishments Performance Measures**

No Accomplishments Performance Measures found.

### **Beneficiaries Performance Measures**



# No Other Match Funding Sources Found

#### **Other Funding Sources**

No Other Funding Sources Found Total Other Funding Sources



Activitiy Category:	Activity Status:		
Rehabilitation/reconstruction of residential structures	Under Way		
Project Number:	Project Title:		
DR2OR-009-040	People Working Cooperatively of the Midwest		
Projected Start Date:	Projected End Date:		
11/01/2010	10/31/2011		
Benefit Type: Direct ( HouseHold )	Completed Activity Actual End Date:		
National Objective:	Responsible Organization:		
Low/Mod	People Working Cooperatively of the Midwest, Inc		
Overall	Apr 1 thru Jun 30, 2012	To Date	
Total Projected Budget from All Sources	N/A	\$132,008.00	
Total Budget	\$0.00	\$132,008.00	
Total Obligated	\$0.00	\$132,008.00	
Total Funds Drawdown	\$0.00	\$20,480.43	
Program Funds Drawdown	\$0.00	\$20,480.43	
	A	<b>.</b>	

\$0.00

\$0.00

\$0.00

\$0.00

# Match Contributed

#### **Activity Description:**

**Program Income Drawdown** 

**Program Income Received** 

**Total Funds Expended** 

Rehabilitation/reconstruction of residential structures

### **Location Description:**

Dearbor, Franklin, Ohio, Switzerland, Union and Wayne Counties, IN

### **Activity Progress Narrative:**

### **Accomplishments Performance Measures**

No Accomplishments Performance Measures found.

### **Beneficiaries Performance Measures**

No Beneficiaries Performance Measures found.

\$0.00 \$0.00

\$0.00

\$0.00



# No Other Match Funding Sources Found

#### **Other Funding Sources**

No Other Funding Sources Found Total Other Funding Sources



# DR2OR-009-041A Administration - REAL Services

Activitiy Category:	Activity Status:	
Administration	Completed	
Project Number:	Project Title:	
DR2OR-009-041	REAL Services	
Projected Start Date:	Projected End Date:	
11/01/2010	10/31/2011	
Benefit Type:	Completed Activity Actual End Date:	
()		
National Objective:	Responsible Organization:	
N/A	REAL Services Inc	
Overall	Apr 1 thru lup 30, 2012	To Date
Overall Total Projected Budget from All Sources	<b>Apr 1 thru Jun 30, 2012</b> N/A	<b>To Date</b> \$11.694.55
Total Projected Budget from All Sources		<b>To Date</b> \$11,694.55 \$11,694.55
	N/A	\$11,694.55
Total Projected Budget from All Sources Total Budget	N/A \$0.00	\$11,694.55 \$11,694.55
Total Projected Budget from All Sources Total Budget Total Obligated	N/A \$0.00 \$0.00	\$11,694.55 \$11,694.55 \$12,310.05
Total Projected Budget from All Sources Total Budget Total Obligated Total Funds Drawdown	N/A \$0.00 \$0.00 \$0.00	\$11,694.55 \$11,694.55 \$12,310.05 \$11,694.55
Total Projected Budget from All Sources Total Budget Total Obligated Total Funds Drawdown Program Funds Drawdown	N/A \$0.00 \$0.00 \$0.00 \$0.00	\$11,694.55 \$11,694.55 \$12,310.05 \$11,694.55 \$11,694.55
Total Projected Budget from All Sources Total Budget Total Obligated Total Funds Drawdown Program Funds Drawdown Program Income Drawdown	N/A \$0.00 \$0.00 \$0.00 \$0.00 \$0.00	\$11,694.55 \$11,694.55 \$12,310.05 \$11,694.55 \$11,694.55 \$0.00
Total Projected Budget from All Sources Total Budget Total Obligated Total Funds Drawdown Program Funds Drawdown Program Income Drawdown Program Income Received	N/A \$0.00 \$0.00 \$0.00 \$0.00 \$0.00 \$0.00	\$11,694.55 \$11,694.55 \$12,310.05 \$11,694.55 \$11,694.55 \$0.00 \$0.00

### **Activity Description:**

Local Administration

### **Location Description:**

South Bend, St Joseph County, IN

### **Activity Progress Narrative:**

### **Accomplishments Performance Measures**

No Accomplishments Performance Measures found.

# **Beneficiaries Performance Measures**



# No Other Match Funding Sources Found

#### **Other Funding Sources**

No Other Funding Sources Found Total Other Funding Sources



DR2OR-009-041B Rehabilitation - REAL Services

Activitiy Category:
Rehabilitation/reconstruction of residential structures
Project Number:
DR2OR-009-041
Projected Start Date:
11/01/2010
Benefit Type: Direct ( HouseHold )
National Objective:
Low/Mod
Overall

# Activity Status: Completed Project Title: REAL Services Projected End Date: 10/31/2011 Completed Activity Actual End Date:

#### **Responsible Organization:**

**REAL Services Inc** 

Overall	Apr 1 thru Jun 30, 2012	To Date
Total Projected Budget from All Sources	N/A	\$179,843.87
Total Budget	\$0.00	\$179,843.87
Total Obligated	\$0.00	\$233,890.95
Total Funds Drawdown	\$0.00	\$179,843.87
Program Funds Drawdown	\$0.00	\$179,843.87
Program Income Drawdown	\$0.00	\$0.00
Program Income Received	\$0.00	\$0.00
Total Funds Expended	\$0.00	\$87,327.32
Match Contributed	\$0.00	\$0.00

### **Activity Description:**

Rehabilitation/reconstruction of residential structures

### **Location Description:**

South Bend, St Joseph County, IN

### **Activity Progress Narrative:**

### **Accomplishments Performance Measures**

	This Report Period	Cumulative Actual Total / Expected
	Total	Total
# of Properties	0	19/24
	This Report Period	Cumulative Actual Total / Expected
	Total	Total
# of Housing Units	0	19/24
# of Singlefamily Units	0	19/24



# **Beneficiaries Performance Measures**

		This Report Period Cum			Cumulative Actual Total / Expected		
	Low	Mod	Total	Low	Mod	Total L	.ow/Mod%
# of Households	0	0	0	18/24	1/0	19/24	100.00
# Owner Households	0	0	0	18/24	1/0	19/24	100.00

### **Activity Locations**

No Activity Locations found.

# **Other Funding Sources Budgeted - Detail**

# No Other Match Funding Sources Found

#### **Other Funding Sources**

No Other Funding Sources Found Total Other Funding Sources



# DR2OR-009-043A Administration - Southeast Neighborhood Dev

Activitiy Category:	Activity Status:		
Administration	Under Way		
Project Number:	Project Title:		
DR2OR-009-043	Southeast Neighborhood Develop	oment	
Projected Start Date:	Projected End Date:		
11/01/2010	10/31/2011		
Benefit Type:	Completed Activity Actual End Date:		
National Objective:	Responsible Organization:		
N/A	Southeast Neighborhood Development Inc		
Overall	Apr 1 thru Jun 30, 2012	To Date	
Total Projected Budget from All Sources	N/A	\$7,583.10	
Total Budget	\$0.00	\$7,583.10	
Total Obligated	\$0.00	\$7,583.10	
Total Funds Drawdown	\$0.00	\$6,824.79	
Program Funds Drawdown	\$0.00	\$6,824.79	
Program Income Drawdown	\$0.00	\$0.00	
Program Income Received	\$0.00	\$0.00	
Total Funds Expended	\$0.00	\$4,589.13	
Southeast Neighborhood Development Inc	\$0.00	\$4,589.13	
Match Contributed	\$0.00	\$0.00	

### **Activity Description:**

Local Administration

### **Location Description:**

Indianapolis, Marion County, IN

### **Activity Progress Narrative:**

This award is finished. There was some concerns at our monitoring of this award that we must correct before final claim is paid.

### **Accomplishments Performance Measures**

No Accomplishments Performance Measures found.

### **Beneficiaries Performance Measures**



Activity Locations					
Address	City	County	State	Zip	Status / Accept
			Indiana	-	Not Validated / N
Other Funding Sources Budgete No Other Match Funding Sources F					
Other Funding Sources					Amount
No Other Funding Sources Found					
Total Other Funding Sources					



# DR2OR-009-043B Rehabilitation - Southeast Neighborhood Dev

# Activitiy Category: Rehabilitation/reconstruction of residential structures Project Number: DR2OR-009-043 Projected Start Date: 11/01/2010 Benefit Type: Direct ( HouseHold ) National Objective: Low/Mod

Activity Status: Under Way Project Title: Southeast Neighborhood Development Projected End Date: 10/31/2011 Completed Activity Actual End Date:

### **Responsible Organization:**

Southeast Neighborhood Development Inc

Overall	Apr 1 thru Jun 30, 2012	To Date
Total Projected Budget from All Sources	N/A	\$144,078.90
Total Budget	\$0.00	\$144,078.90
Total Obligated	\$0.00	\$144,078.90
Total Funds Drawdown	\$0.00	\$119,678.35
Program Funds Drawdown	\$0.00	\$119,678.35
Program Income Drawdown	\$0.00	\$0.00
Program Income Received	\$0.00	\$0.00
Total Funds Expended	\$0.00	\$96,421.80
Southeast Neighborhood Development Inc	\$0.00	\$96,421.80
Match Contributed	\$0.00	\$0.00

### **Activity Description:**

Rehabilitation/reconstruction of residential structures

### **Location Description:**

Indianapolis, Marion County, IN

### **Activity Progress Narrative:**

### **Accomplishments Performance Measures**

	This Report Period	Cumulative Actual Total / Expected
	Total	Total
# of Properties	0	19/15
	This Report Period	Cumulative Actual Total / Expected
	Total	Total
# of Housing Units	0	19/15
# of Singlefamily Units	0	19/15



# **Beneficiaries Performance Measures**

		This Report Period			Cumulative Actual Total / Expected		
	Low	Mod	Total	Low	Mod	Total L	_ow/Mod%
# of Households	0	0	0	17/15	2/0	19/15	100.00
# Owner Households	0	0	0	17/15	2/0	19/15	100.00

### **Activity Locations**

No Activity Locations found.

# **Other Funding Sources Budgeted - Detail**

# No Other Match Funding Sources Found

#### **Other Funding Sources**

No Other Funding Sources Found Total Other Funding Sources



# DR2OR-009-044A Administration - Southeastern IN Economic Op

Activitiy Category:	Activity Status:		
Administration	Completed		
Project Number:	Project Title:		
DR2OR-009-044	Southeastern IN Economic Oppo	rtunity	
Projected Start Date:	Projected End Date:		
11/01/2010	10/31/2011		
Benefit Type:	Completed Activity Actual End Date:		
()			
National Objective:	Responsible Organization:		
N/A	Southeastern Indiana Economic Opportunity Corp.		
Overall	Apr 1 thru Jun 30, 2012	To Date	
Overall Total Projected Budget from All Sources	<b>Apr 1 thru Jun 30, 2012</b> N/A	<b>To Date</b> \$881.45	
Total Projected Budget from All Sources	N/A	\$881.45	
Total Projected Budget from All Sources Total Budget	N/A (\$4,105.60)	\$881.45 \$881.45	
Total Projected Budget from All Sources Total Budget Total Obligated	N/A (\$4,105.60) (\$4,105.60)	\$881.45 \$881.45 \$881.45	
Total Projected Budget from All Sources Total Budget Total Obligated Total Funds Drawdown	N/A (\$4,105.60) (\$4,105.60) \$0.00	\$881.45 \$881.45 \$881.45 \$881.45	
Total Projected Budget from All Sources Total Budget Total Obligated Total Funds Drawdown Program Funds Drawdown	N/A (\$4,105.60) (\$4,105.60) \$0.00 \$0.00	\$881.45 \$881.45 \$881.45 \$881.45 \$881.45	
Total Projected Budget from All Sources Total Budget Total Obligated Total Funds Drawdown Program Funds Drawdown Program Income Drawdown	N/A (\$4,105.60) (\$4,105.60) \$0.00 \$0.00 \$0.00	\$881.45 \$881.45 \$881.45 \$881.45 \$881.45 \$0.00	

### **Activity Description:**

Local Administration

### **Location Description:**

Aurora, Dearborn County, IN

### **Activity Progress Narrative:**

### **Accomplishments Performance Measures**

No Accomplishments Performance Measures found.

# **Beneficiaries Performance Measures**



# No Other Match Funding Sources Found

#### **Other Funding Sources**

No Other Funding Sources Found Total Other Funding Sources



# DR2OR-009-044B Rehabilitation - Southeastern IN Economic Op

# Activitiy Category:

# Rehabilitation/reconstruction of residential structures

Project Number: DR2OR-009-044

# Projected Start Date:

11/01/2010

#### Benefit Type: Direct ( HouseHold )

### National Objective: Low/Mod

Activity Status: Completed Project Title: Southeastern IN Economic Opportunity Projected End Date: 10/31/2011 Completed Activity Actual End Date:

### **Responsible Organization:**

Southeastern Indiana Economic Opportunity Corp.

Overall	Apr 1 thru Jun 30, 2012	To Date
Total Projected Budget from All Sources	N/A	\$16,380.82
Total Budget	(\$78,373.13)	\$16,380.82
Total Obligated	(\$78,373.13)	\$16,380.82
Total Funds Drawdown	\$5,000.00	\$16,380.82
Program Funds Drawdown	\$5,000.00	\$16,380.82
Program Income Drawdown	\$0.00	\$0.00
Program Income Received	\$0.00	\$0.00
Total Funds Expended	\$0.00	\$0.00
Match Contributed	\$0.00	\$0.00

# **Activity Description:**

Rehabilitation/reconstruction of residential structures

# **Location Description:**

Aurora, Dearborn County, IN

# **Activity Progress Narrative:**

# **Accomplishments Performance Measures**

	This Report Period	Cumulative Actual Total / Expected
	Total	Total
of Properties 0		1/10
	This Report Period	Cumulative Actual Total / Expected
	Total	Total
# of Housing Units	0	1/10
# of Singlefamily Units	0	1/10



# **Beneficiaries Performance Measures**

	This Report Period			Cumula	Cumulative Actual Total / Expected			
	Low Mod Total		Low	Mod	Total L	Total Low/Mod%		
# of Households	0	0	0	1/10	0/0	1/10	100.00	
# Owner Households	0	0	0	1/10	0/0	1/10	100.00	

### **Activity Locations**

No Activity Locations found.

# **Other Funding Sources Budgeted - Detail**

# No Other Match Funding Sources Found

#### **Other Funding Sources**

No Other Funding Sources Found Total Other Funding Sources



# Grantee Activity Number: Activity Title:

# DR2OR-009-046A Administration - Westside Community Development

Activitiy Category:	Activity Status:		
Administration	Completed		
Project Number:	Project Title:		
DR2OR-009-046	Westside Community Development Corp		
Projected Start Date:	Projected End Date:		
11/01/2010	10/31/2011		
Benefit Type: ()	Completed Activity Actual I	End Date:	
National Objective:	Responsible Organization:		
N/A	Westside Community Developme	ent Corp	
Overall	Apr 1 thru Jun 30, 2012	To Date	
Overall Total Projected Budget from All Sources	<b>Apr 1 thru Jun 30, 2012</b> N/A	<b>To Date</b> \$5,404.32	
Total Projected Budget from All Sources	N/A	\$5,404.32	
Total Projected Budget from All Sources Total Budget	N/A \$0.00	\$5,404.32 \$5,404.32	
Total Projected Budget from All Sources Total Budget Total Obligated	N/A \$0.00 \$0.00	\$5,404.32 \$5,404.32 \$7,583.10	
Total Projected Budget from All Sources Total Budget Total Obligated Total Funds Drawdown	N/A \$0.00 \$0.00 \$0.00	\$5,404.32 \$5,404.32 \$7,583.10 \$5,404.32	
Total Projected Budget from All Sources Total Budget Total Obligated Total Funds Drawdown Program Funds Drawdown	N/A \$0.00 \$0.00 \$0.00 \$0.00	\$5,404.32 \$5,404.32 \$7,583.10 \$5,404.32 \$5,404.32	
Total Projected Budget from All Sources Total Budget Total Obligated Total Funds Drawdown Program Funds Drawdown Program Income Drawdown	N/A \$0.00 \$0.00 \$0.00 \$0.00 \$0.00	\$5,404.32 \$5,404.32 \$7,583.10 \$5,404.32 \$5,404.32 \$0.00	

### **Activity Description:**

Local Administration

### **Location Description:**

Indianapolis, Marion County, IN

**Activity Progress Narrative:** 

# **Accomplishments Performance Measures**

No Accomplishments Performance Measures found.

### **Beneficiaries Performance Measures**



# No Other Match Funding Sources Found

#### **Other Funding Sources**

No Other Funding Sources Found Total Other Funding Sources



# DR2OR-009-046B Rehabilitation - Westside Community Development

# Activitiy Category: Rehabilitation/reconstruction of residential structures Project Number: DR2OR-009-046 Projected Start Date: 11/01/2010 Benefit Type: Direct ( HouseHold ) National Objective: Low/Mod

Activity Status: Completed Project Title: Westside Community Development Corp Projected End Date: 10/31/2011 Completed Activity Actual End Date:

### **Responsible Organization:**

Westside Community Development Corp

Overall	Apr 1 thru Jun 30, 2012	To Date
Total Projected Budget from All Sources	N/A	\$90,856.64
Total Budget	\$0.00	\$90,856.64
Total Obligated	\$0.00	\$144,078.90
Total Funds Drawdown	\$11,664.20	\$90,856.64
Program Funds Drawdown	\$11,664.20	\$90,856.64
Program Income Drawdown	\$0.00	\$0.00
Program Income Received	\$0.00	\$0.00
Total Funds Expended	\$0.00	\$61,113.19
Match Contributed	\$0.00	\$0.00

### **Activity Description:**

Rehabilitation/reconstruction of residential structures

### **Location Description:**

Indianapolis, Marion County, IN

### **Activity Progress Narrative:**

### **Accomplishments Performance Measures**

	This Report Period	Cumulative Actual Total / Expected
	Total	Total
# of Properties 0		11/15
	This Report Period	Cumulative Actual Total / Expected
	Total	Total
# of Housing Units	0	11/15
# of Singlefamily Units	0	11/15



# **Beneficiaries Performance Measures**

	This Report Period			Cumula	<b>Cumulative Actual Total / Expected</b>			
	Low	Low Mod Total		Low	Mod	Total L	Total Low/Mod%	
# of Households	0	0	0	11/15	0/0	11/15	100.00	
# Owner Households	0	0	0	11/15	0/0	11/15	100.00	

### **Activity Locations**

No Activity Locations found.

# **Other Funding Sources Budgeted - Detail**

# No Other Match Funding Sources Found

#### **Other Funding Sources**

No Other Funding Sources Found Total Other Funding Sources



# DR2OR-009-048A Administration - Western IN Community Action

Activitiy Category:	Activity Status:		
Administration	Completed		
Project Number:	Project Title:		
DR2OR-009-048	Western IN Community Action		
Projected Start Date:	Projected End Date:		
11/01/2010	10/31/2011		
Benefit Type:	Completed Activity Actual End Date:		
()			
National Objective:	<b>Responsible Organization:</b>		
N/A	Western Indiana Community Action Agency, Inc		
Overall	Apr 1 thru Jun 30, 2012	To Date	
Overall Total Projected Budget from All Sources	<b>Apr 1 thru Jun 30, 2012</b> N/A	<b>To Date</b> \$4,826.95	
Total Projected Budget from All Sources	N/A	\$4,826.95	
Total Projected Budget from All Sources Total Budget	N/A \$0.00	\$4,826.95 \$4,826.95	
Total Projected Budget from All Sources Total Budget Total Obligated	N/A \$0.00 \$0.00	\$4,826.95 \$4,826.95 \$6,026.00	
Total Projected Budget from All Sources Total Budget Total Obligated Total Funds Drawdown	N/A \$0.00 \$0.00 \$4,755.88	\$4,826.95 \$4,826.95 \$6,026.00 \$4,826.95	
Total Projected Budget from All Sources Total Budget Total Obligated Total Funds Drawdown Program Funds Drawdown	N/A \$0.00 \$0.00 \$4,755.88 \$4,755.88	\$4,826.95 \$4,826.95 \$6,026.00 \$4,826.95 \$4,826.95	
Total Projected Budget from All Sources Total Budget Total Obligated Total Funds Drawdown Program Funds Drawdown Program Income Drawdown	N/A \$0.00 \$0.00 \$4,755.88 \$4,755.88 \$0.00	\$4,826.95 \$4,826.95 \$6,026.00 \$4,826.95 \$4,826.95 \$0.00	
Total Projected Budget from All Sources Total Budget Total Obligated Total Funds Drawdown Program Funds Drawdown Program Income Drawdown Program Income Received	N/A \$0.00 \$0.00 \$4,755.88 \$4,755.88 \$0.00 \$0.00	\$4,826.95 \$4,826.95 \$6,026.00 \$4,826.95 \$4,826.95 \$0.00 \$0.00	

### **Activity Description:**

Local Administration

### **Location Description:**

Terre Haute, Vigo County, IN

### **Activity Progress Narrative:**

### **Accomplishments Performance Measures**

No Accomplishments Performance Measures found.

# **Beneficiaries Performance Measures**



# No Other Match Funding Sources Found

#### **Other Funding Sources**

No Other Funding Sources Found Total Other Funding Sources





# Activitiy Category:

### Rehabilitation/reconstruction of residential structures

Project Number:

DR2OR-009-048

### **Projected Start Date:**

11/01/2010

Benefit Type: Direct ( HouseHold )

### National Objective: Low/Mod

Activity Status: Completed Project Title: Western IN Community Action Projected End Date: 10/31/2011 Completed Activity Actual End Date:

### **Responsible Organization:**

Western Indiana Community Action Agency, Inc

Overall	Apr 1 thru Jun 30, 2012	To Date
Total Projected Budget from All Sources	N/A	\$101,395.27
Total Budget	\$0.00	\$101,395.27
Total Obligated	\$0.00	\$114,500.00
Total Funds Drawdown	\$16,956.53	\$101,395.27
Program Funds Drawdown	\$16,956.53	\$101,395.27
Program Income Drawdown	\$0.00	\$0.00
Program Income Received	\$0.00	\$0.00
Total Funds Expended	\$0.00	\$0.00
Match Contributed	\$0.00	\$0.00

### **Activity Description:**

Rehabilitation/reconstruction of residential structures

### **Location Description:**

Terre Haute, Vigo County, IN

# **Activity Progress Narrative:**

# **Accomplishments Performance Measures**

	This Report Period	<b>Cumulative Actual Total / Expected</b>
	Total	Total
# of Housing Units	0	12/12
# of Singlefamily Units	0	12/12

# **Beneficiaries Performance Measures**

Thi	This Report Period			Actual Total / E	xpected
Low	Mod	Total	Low	Mod	Total Low/Mod%
	-	770			



# of Households	0	0	0	12/12	0/0	12/12	100.00
# Owner Households	0	0	0	12/12	0/0	12/12	100.00

# **Activity Locations**

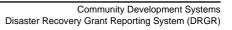
No Activity Locations found.

# **Other Funding Sources Budgeted - Detail**

### No Other Match Funding Sources Found

#### **Other Funding Sources**

No Other Funding Sources Found Total Other Funding Sources





# Grantee Activity Number: Activity Title:

# DR2OR-009-050A Administration-Community Action of Greater Indpls

Activitive Cotomony	A stivity Status		
Activitiy Category:	Activity Status:		
Administration	Completed		
Project Number:	Project Title:		
DR2OR-009-050	Rehabilitation for Community Act	ion of Greater Indianapolis	
Projected Start Date:	Projected End Date:		
11/01/2010	12/31/2011		
Benefit Type:	Completed Activity Actual End Date:		
()			
National Objective:	Responsible Organization:		
N/A	Community Action of Greater Indianapolis, Inc.		
Overall	Apr 1 thru Jun 30, 2012	To Date	
Total Projected Budget from All Sources	N/A	\$826.64	
Total Budget	(\$9,173.36)	\$826.64	
Total Obligated	(\$9,173.36)	\$826.64	
Total Funds Drawdown	\$0.00	\$826.64	
Program Funds Drawdown	\$0.00	\$826.64	
Program Income Drawdown	\$0.00	\$0.00	
Program Income Received	\$0.00	\$0.00	
Total Funds Expended	\$0.00	\$0.00	
Match Contributed	\$0.00	\$0.00	

### **Activity Description:**

Admin costs for CAGI

### **Location Description:**

Indianapolis, IN

**Activity Progress Narrative:** 

# **Accomplishments Performance Measures**

No Accomplishments Performance Measures found.

### **Beneficiaries Performance Measures**



# No Other Match Funding Sources Found

#### **Other Funding Sources**

No Other Funding Sources Found Total Other Funding Sources



# Grantee Activity Number: Activity Title:

# DR2OR-009-050B Rehabilitation- Community Action of Greater Indpls

Activitiy Category:	Activity Status:		
Rehabilitation/reconstruction of residential structures	Completed		
Project Number:	Project Title:		
DR2OR-009-050	Rehabilitation for Community Activ	on of Greater Indianapolis	
Projected Start Date:	Projected End Date:		
11/01/2010	12/31/2011		
Benefit Type: Direct(HouseHold)	Completed Activity Actual End Date:		
National Objective:	Responsible Organization:		
Low/Mod	Community Action of Greater Indianapolis, Inc.		
Overall	Apr 1 thru Jun 30, 2012	To Date	
Total Projected Budget from All Sources	N/A	\$116,793.80	
Total Budget	(\$73,206.20)	\$116,793.80	
Total Obligated	(\$73,206.20)	\$116,793.80	
Total Funds Drawdown	\$0.00	\$116,793.80	
Program Funds Drawdown	\$0.00	\$116,793.80	
Program Income Drawdown	\$0.00	\$0.00	
Program Income Received	\$0.00	\$0.00	
Total Funds Expended	\$0.00	\$0.00	
Match Contributed	\$0.00	\$0.00	

### **Activity Description:**

Rehab costs for CAGI home units

### **Location Description:**

Indianapolis, IN and surrounding counties in Marion

**Activity Progress Narrative:** 

# **Accomplishments Performance Measures**

No Accomplishments Performance Measures found.

### **Beneficiaries Performance Measures**

This Report Period			Cumulative Act	ual Total / Expe	cted
Low	Mod	Total	Low	Mod	Total Low/Mod%



# of Households	0	0	0	17/5	1/5	18/10	100.00
# Owner Households	0	0	0	17/5	1/5	18/10	100.00

# **Activity Locations**

No Activity Locations found.

# **Other Funding Sources Budgeted - Detail**

### No Other Match Funding Sources Found

#### **Other Funding Sources**

No Other Funding Sources Found Total Other Funding Sources





### Activitiy Category:

#### Rehabilitation/reconstruction of residential structures

Project Number:

DR2OR-011-002

# Projected Start Date:

07/22/2011

Benefit Type: Direct ( HouseHold )

### National Objective: Low/Mod

Activity Status:

Under Way **Project Title:** City of Elkhart **Projected End Date:** 

10/31/2012

### **Completed Activity Actual End Date:**

### **Responsible Organization:**

City of Elkhart, Dept. of Planning and Development

Overall	Apr 1 thru Jun 30, 2012	To Date
Total Projected Budget from All Sources	N/A	\$393,125.00
Total Budget	\$0.00	\$393,125.00
Total Obligated	\$0.00	\$393,125.00
Total Funds Drawdown	\$18,859.31	\$18,859.31
Program Funds Drawdown	\$18,859.31	\$18,859.31
Program Income Drawdown	\$0.00	\$0.00
Program Income Received	\$0.00	\$0.00
Total Funds Expended	\$0.00	\$0.00
City of Elkhart, Dept. of Planning and Development	\$0.00	\$0.00
Match Contributed	\$0.00	\$0.00

### **Activity Description:**

Owner-occupied home rehab program will incorporate both Senior Home Rehab and Emergency Home Repair.

### **Location Description:**

Elkhart, IN

### **Activity Progress Narrative:**

4 roofing projects have been completed. Our first 2 AIP are in progress. 4 more are out to bid. The Energy Audits and AIP Assessments are almost completed for all 15 AIP rehab projects. 5 have been reviewed and determined to use other funding source. 4 projects have been submitted for additional funding assistance for Lead paint hazards with the County's program, so that the projects can be completed.

# **Accomplishments Performance Measures**

### No Accomplishments Performance Measures found.



### **Beneficiaries Performance Measures**

No Beneficiaries Performance Measures found.

# **Activity Locations**

No Activity Locations found.

### **Other Funding Sources Budgeted - Detail**

No Other Match Funding Sources Found

### Other Funding Sources No Other Funding Sources Found Total Other Funding Sources



# DR2OR-011-004A Administration- CAPWI

Activitiy Category:	Activity Status:		
Administration	Under Way		
Project Number:	Project Title:		
DR2OR-011-004	CAPWI homeowner repair		
Projected Start Date:	Projected End Date:		
09/16/2011	02/28/2013		
Benefit Type:	Completed Activity Actual End Date:		
()			
National Objective:	Responsible Organization:		
N/A	Community Action Program Inc of Western IN		
Overell	Apr 1 thrus lup 20, 2012	To Data	
Overall	Apr 1 thru Jun 30, 2012	To Date	
Total Projected Budget from All Sources	N/A	\$13,155.00	
Total Budget	\$0.00	\$13,155.00	
Total Obligated	\$0.00	\$13,155.00	
Total Funds Drawdown	\$5,422.19	\$8,851.91	
Program Funds Drawdown	\$5,422.19	\$8,851.91	
Program Income Drawdown	\$0.00	\$0.00	
Program Income Received		<b>\$</b> 0.00	
r rogram meome Necewed	\$0.00	\$0.00	
Total Funds Expended	\$0.00 \$0.00	\$0.00 \$0.00	
-	<b>T</b> =	<b>F</b>	

### **Activity Description:**

Admin costs for CAPWI

### **Location Description:**

Covington, IN

### **Activity Progress Narrative:**

General Administration

### **Accomplishments Performance Measures**

No Accomplishments Performance Measures found.

# **Beneficiaries Performance Measures**



# No Other Match Funding Sources Found

#### **Other Funding Sources**

No Other Funding Sources Found Total Other Funding Sources



Grantee Activity Number: Activity Title:

# DR2OR-011-004B Rehabilitation-CAPWI

### Activitiy Category:

#### Rehabilitation/reconstruction of residential structures

Project Number:

DR2OR-011-004

Projected Start Date:

09/16/2011

Benefit Type: Direct ( HouseHold )

### National Objective: Low/Mod

Activity Status: Under Way Project Title: CAPWI homeowner repair Projected End Date: 02/28/2013 Completed Activity Actual End Date:

### **Responsible Organization:**

Community Action Program Inc of Western IN

Overall	Apr 1 thru Jun 30, 2012	To Date
Total Projected Budget from All Sources	N/A	\$250,000.00
Total Budget	\$0.00	\$250,000.00
Total Obligated	\$0.00	\$250,000.00
Total Funds Drawdown	\$83,000.13	\$186,313.34
Program Funds Drawdown	\$83,000.13	\$186,313.34
Program Income Drawdown	\$0.00	\$0.00
Program Income Received	\$0.00	\$0.00
Total Funds Expended	\$0.00	\$0.00
Community Action Program Inc of Western IN	\$0.00	\$0.00
Match Contributed	\$0.00	\$0.00

### **Activity Description:**

Rehab costs for CAPWI home units

### **Location Description:**

Covington, IN and surrounding counties in Fountain

### **Activity Progress Narrative:**

IDENTIFIED 10TH PARTICIPANT WITH INCOME VERIFICATION AND 106 HISTORIC REVIEW IN PROGRESS. EIGHT PARTICIPANTS HAVE BEEN COMPLETED AND LRCA RECORDED. NINTH PARTICIPANT IS UNDER CONTRACT TO START WEEK OF 6/18. BALANCE OF \$18,995 REHAB BUDGET LINE ITEM REMAINING.

# **Accomplishments Performance Measures**

No Accomplishments Performance Measures found.

### **Beneficiaries Performance Measures**



# No Other Match Funding Sources Found

#### **Other Funding Sources**

No Other Funding Sources Found Total Other Funding Sources

